

COVID Monitor

Tuesday, November 03, 2020

Global Coronavirus Cases							
46,870,394 Total Cases							
31,358,807 Recovered Cases (66.9%)	1,206,181 Deaths (2.6%)						
14,30 Active (30.							

ASEAN+3 Coronavirus Cases						
1,172,865 Total Cases						
1,021,839 Recovered Cases (87.1%)	29,969 Deaths (2.6%)					
121, Active (10.	.057 Cases					

Plus-3 Coronavirus Cases							
220,644							
Total Cases	3						
203,326	6,998						
Recovered Cases	Deaths						
(92.2%)	(3.2%)						
10,320							
Active Case	s						
(4.7%)							

ASEAN C	ASEAN Coronavirus Cases							
	952,221 Total Cases							
818,513 Recovered Cases (86.0%)	;	22,971 Deaths (2.4%)						
	110,737 Active Cases (11.6%)							

Statistics

- **Worldwide** confirmed cases <u>stood at 46.9 million yesterday,</u> with global deaths above 1.2 million.
- In the **ASEAN+3** region, around 7,500 new infections were reported.
- <u>At least 1,200 new infections were reported</u> in **Myanmar** yesterday, an uptick from the previous day's figure of less than 700. Total confirmed cases have surpassed 54,600, while the death toll increased to nearly 1,290 after at least 20 additional deaths.
- **Korea** saw <u>75 new infections yesterday, the third-straight day of decline</u>, and marking the second day of new infections falling below 100. Of the new cases, 29 were imported.
- Yesterday saw **Indonesia** recording <u>around 2,600 new infections—the lowest daily increase since the last week of August</u>. Total cases stood above 415,000, while its death toll climbed above 14,000, after at least 100 more people died yesterday.
- New record-highs were set in Europe yesterday. In Spain, new infections rose by at least 55,000, its highest daily increase yet, and more than doubling its figures last Friday. New cases in France also topped 52,000 yesterday, pushing its total confirmed cases to 1.5 million, the fifth highest in the world.

News

- In Malaysia, the prime minister has ordered the review of rules on social and sports activities, in a bid to curb further spikes in COVID-19 cases. The decision from the review could be made as early as today. Malaysia's parliamentary session was cut yesterday as some senate employees have tested positive for the virus.
- Hong Kong is reportedly <u>finalizing the details of a travel bubble with</u> Singapore, and the
 arrangement could <u>take effect by the end of this month</u>. The initial phase could see at least
 one flight travelling between the two economies per day. Tickets will reportedly be available
 in the middle of November.
- The <u>oral tablet COVID-19 vaccine</u> developed by **US** biotechnology company Vaxart is now
 well into its first phase of clinical trials, posing an alternative to injectable vaccines.
 <u>Enrolment of subjects is expected to finish this month, and will involve two doses of the vaccine</u>, VXA-COV2-1, in at least 45 volunteers aged 18 to 54 years old.
- In **Russia**, the <u>first batch of vaccine volunteers aged 60 and above has been injected with its first vaccine, Sputnik V</u>. Results so far show <u>no major negative reactions, increased body temperature, or flu symptoms</u>. The president of Russia, in a videoconference, said that he is hoping to start mass vaccinations by the end of this year.



COVID Monitor

Overview of Confirmed COVID-19 Cases Data as of 2/11/2020

	Total	Cases per 1M	New	New Cases	New Cases	ΔNew	Δ% New	Total	New	Fatality	Total	Recovery	Active	Resolved
Economy	Cases	Population	Cases	per 1M Pop.	(7-day avg) ¹	Cases	Cases	Deaths	Deaths	Rate (%)	Recovered	Rate (%)	Cases	cases (%) ²
Global	46,870,394	· opulation	361,162	po. 2 op.	(, and and	-85,545	0.8	1,206,181	5,820	2.6	31,358,807	66.9	14,305,406	69.5
ASEAN+3	1,172,865		7,582		4	94	0.7	29,969	173	2.6	1,021,839	87.1	121,057	69.4
Plus-3	220,644		618		Ā .	-126	0.3	6,998	15	3.2	203,326	92.2	10,320	89.7
ASEAN	952,221		6,964		-	220	0.7	22,971	158	2.4	818,513	86.0	110,737	88.9
7.027.11	332,222		0,50 .			220	0.7	22,571	150		010,515	00.0	110,757	00.5
China	86,070	61	49	0.0	A	25	0.1	4,634	0	5.4	81,041	94.2	395	99.5
Hong Kong, China	5,336	699	6	0.8		-1	0.1	105	0	2.0	5,102	95.6	129	97.6
Japan	102,431	815	488	3.9	_~~	-128	0.5	1,787	11	1.7	92,673	90.5	7,971	92.2
Korea	26,807	515	75	1.4	<u> </u>	-22	0.3	472	4	1.8	24,510	91.4	1,825	93.2
Indonesia	415,402	1,539	2,618	9.7		-78	0.6	14,044	101	3.4	345,566	83.2	55,792	86.6
Malaysia	33,339	1,004	834	25.1		-123	2.6	251	2	0.8	23,120	69.3	9,968	70.1
Philippines	385,400	3,502	2,287	20.8		-97	0.6	7,269	31	1.9	348,830	90.5	29,301	92.4
Singapore	58,020	10,175	1	0.2	_~~_	-3	0.0	28	0	0.0	57,924	99.8	68	99.9
Thailand	3,797	56	10	0.1		7	0.3	59	0	1.6	3,605	94.9	133	96.5
Brunei Darussalam	148	328	0	0.0		0	0.0	3	0	2.0	143	96.6	2	98.6
Cambodia	292	17	0	0.0	1 4	-1	0.0	0	0	0.0	283	96.9	9	96.9
Lao PDR	24	3	0	0.0		0	0.0	0	0	0.0	233	95.8	1	95.8
Myanmar	54,607	1,023	1,202	22.5		503	2.3	1282	24	2.3	37954	69.5	15,371	71.9
Vietnam	1,192	12	12	0.1	- A - A	12	1.0	35	0	2.9	1,065	89.3	92	92.3
	_,										_,			00
Belgium	447,355	38,843	6,337	550.2		-5,452	1.4	11,858	121	2.7	-	-	-	-
France	1,419,326	21,838	-	-		-	-	37,141	416	2.6	-	-	-	-
Germany	569,598	6,865	17,538	211.4	وسب	-2,732	3.2	10,669	128	1.9	372,499	65.4	186,430	67.3
Italy	731,588	12,146	22,253	369.4		-7,652	3.1	39,059	233	5.3	296,017	40.5	396,512	45.8
Netherlands	374,663	21,681	8,312	481.0		-399	2.3	7,527	29	2.0	-		-	-
Spain	1,240,697	26,473	55,019	1,174.0		55,019	4.6	36,257	379	2.9	150,376	12.1	53,521	95.7
Switzerland	176,177	20,374	21,926	2,535.7		21,926	14.2	2,404	78	1.4	80,400	45.6	93,373	47.0
United Kingdom	1,057,021	15,717	18,967	282.0		-4,294	1.8	46,943	136	4.4	-		-	-
Brazil	5,554,206	26,276	8,501	40.2		-1,599	0.2	160,253	179	2.9	5,039,438	90.7	354,515	93.6
Canada	243,178	6,431	3,529	93.3	_~	1,193	1.5	10,262	32	4.2	203,128	83.5	29,788	87.8
Argentina	1,183,131	25,974	9,598	210.7		2,989	0.8	31,623	483	2.7	998,016	84.4	153,492	87.0
Mexico	933,155	7,342	3,763	29.6		-667	0.4	92,100	205	9.9	795,356	85.2	45,699	95.1
Peru	902,503	27,495	0	0.0		-2,323 1,622	0.0	34,476	0	3.8	830,612	92.0	37,415	95.9
United States	9,216,792	27,841	82,578	249.4		1,622	0.9	230,611	550	2.5	3,674,981	39.9	5,311,200	42.4
Australia	27,610	1,063	9	0.3	^ ^	3	0.0	907	0	3.3	25,384	91.9	1,319	95.2
India	8,267,623	6,037	38,310	28.0		-6,921	0.5	123,097	490	1.5	7,603,121	92.0	541,405	93.5
Iran	628,780	7,472	8,289	98.5		570	1.3	35,738	440	5.7	491,247	78.1	101,795	83.8
Russia	1,642,665	11,204	18,017	122.9		-364	1.1	28,264	238	1.7	1,228,921	74.8	385,480	76.5
Saudi Arabia	348,037	10,011	381	11.0		7	0.1	5,437	17	1.6	334,672	96.2	7,928	97.7
South Africa	727,595	12,183	772	12.9		-599	0.1	19,465	54	2.7	657,500	90.4	50,630	93.0

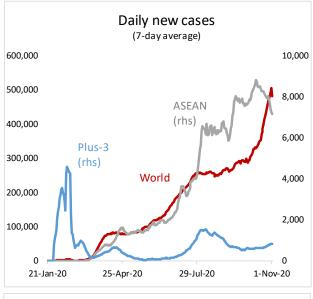
Source: Haver Analytics, sourced from Johns Hopkins University; AMRO staff calculations.

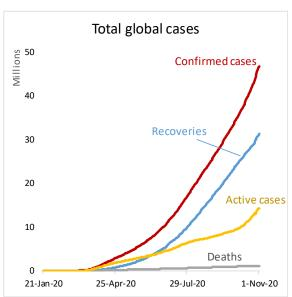
Notes: New cases since previous day. \(\Delta \) % refers to percentage change since previous day. Fatality rate measured as deaths per confirmed infections. 1/ Since January 31, 2020.

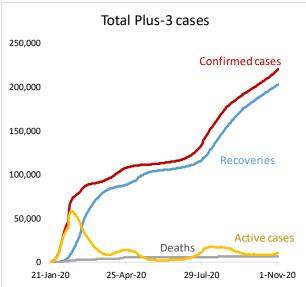
2/ Resolved cases (i.e. non-active cases) to total cases; serves as a proxy for the stage of the cycle.

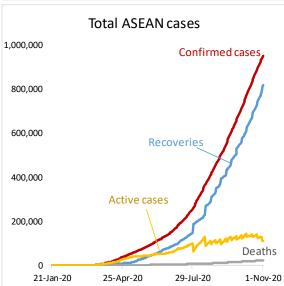


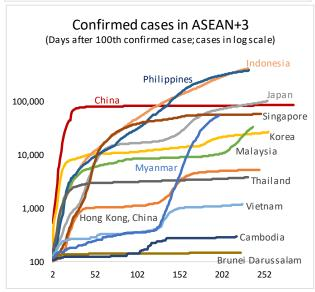
COVID Monitor

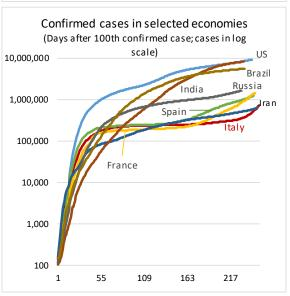












Source: Haver Analytics, sourced from Johns Hopkins University; AMRO staff calculations.