

COVID Monitor

Friday, November 06, 2020

48,680,103 Total Cases

32,192,465 1,233,313
Recovered Cases Deaths
(66.1%) (2.5%)

15,254,325
Active Cases
(31.3%)

ASEAN+3 Coronavirus Cases							
1,197,087 Total Cases							
1,043,042 Recovered Cases (87.1%)	30,535 Deaths (2.6%)						
123 , Active (10.							

	=							
Plus-3 Coronavirus Cases								
	223,665 Total Cases							
205,415 Recovered Cases (91.8%)	7,023 Deaths (3.1%)							
	11,227 Active Cases (5.0%)							

	•							
ASEAN Coronavirus Cases								
	973,422 Total Cases							
837,627 Recovered Cases (86.0%)	;	23,512 Deaths (2.4%)						
	112,283 Active Cases (11.5%)							

Statistics

- **Worldwide** confirmed cases <u>stood at 48.7 million yesterday</u>, with at least 580,000 new cases reported globally. Total fatalities reached 1.23 million.
- The **United States** saw <u>a new record for daily new infections yesterday</u>, after recording at least 110,000 new cases. Total confirmed cases increased to 9.5 million.
- In the **ASEAN+3** region, <u>at least 8,900 new infections were reported</u>, an increase from the previous day's figure.
- Myanmar saw <u>new infections fall for the third-straight day yesterday</u>, when it reported 995 new cases. This pushed total confirmed cases to nearly 58,000, while deaths increased to around 1,350 after at least 20 new fatalities.
- New cases in **Korea** <u>rose for the third-straight day yesterday, when it reported 145 new cases</u>. This was higher than the previous day's figure. Of the new cases, 28 were imported. The death toll stood at 476.
- Indonesia saw new cases rise above 4,000 yesterday, after nearly two weeks of recording daily new infections below this level. Total confirmed cases have surpassed 425,000. Around 90 new fatalities were also reported, pushing the death toll to above 14,300.
- New infections in Malaysia reached above 1,000 yesterday for the third-straight day, though the increase appears to be easing. Of the new cases, nine were imported. Total confirmed cases stood above 36,000, with the death toll nearing 280.

News

- China has <u>barred the entry of non-Chinese travellers from several economies</u>, including the United Kingdom, Belgium, France, the Philippines, and India, according to media reports.
 With infections rising globally, these restrictions cover even those with valid visas and long-term residency permits.
- A <u>vaccine</u> backed by the government of <u>India</u> could be <u>launched as early as February of next</u> <u>year, earlier than initially expected.</u> Bharat Biotech, the developer of the vaccine, called COVAXIN, is beginning late-stage trials this month. The drug has reportedly shown good efficacy in its previous trials and animal studies, according to scientists.
- Korean drug maker Celltrion announced that patients treated with <u>its experimental COVID-19 antibody drug in a small-size early-stage trial showed at least 44 percent improvement in recovery time</u>. The company is planning to seek conditional approval for its antibody treatment for emergency use by the end of this year.



COVID Monitor

Overview of Confirmed COVID-19 Cases

Data as of 5/11/2020

Economy	Total	Cases per 1M	New	New Cases	New Cases	ΔNew	Δ% New	Total	New	Fatality	Total	Recovery	Active	Resolved
	Cases	Population	Cases	per 1M Pop.	(7-day avg) ¹	Cases	Cases	Deaths	Deaths	Rate (%)	Recovered	Rate (%)	Cases	cases (%) ²
Global	48,680,103		589,413			-95,882	1.2	1,233,313	8,111	2.5	32,192,465	66.1	15,254,325	68.7
ASEAN+3	1,197,087		8,900			1,611	0.7	30,535	169	2.6	1,043,042	87.1	123,510	68.6
Plus-3	223,665		1,224		٠	449	0.6	7,023	9	3.1	205,415	91.8	11,227	89.7
ASEAN	973,422		7,676			1,162	0.8	23,512	160	2.4	837,627	86.0	112,283	88.9
China	86,151	61	36	0.0		8	0.0	4,634	0	5.4	81,092	94.1	425	99.5
Hong Kong, China	5,355	701	7	0.9		4	0.1	107	1	2.0	5,126	95.7	122	97.7
Japan	104,964	835	1,036	8.2	_~~	417	1.0	1,806	7	1.7	94,376	89.9	8,782	91.6
Korea	27,195	522	145	2.8		20	0.5	476	1	1.8	24,821	91.3	1,898	93.0
Indonesia	425,796	1,578	4,065	15.1		709	1.0	14,348	89	3.4	357,142	83.9	54,306	87.2
Malaysia	36,434	1,097	1,009	30.4		-23	2.8	277	6	0.8	25,654	70.4	10,503	71.2
Philippines	389,725	3,542	1,588	14.4		612	0.4	7,409	42	1.9	349,543	89.7	32,773	91.6
Singapore	58,043	10,179	7	1.2	A	0	0.0	28	0	0.0	57,949	99.8	66	99.9
Thailand	3,818	56	8	0.1		2	0.2	60	1	1.6	3,639	95.3	119	96.9
manana	3,010	50		0.1			0.2	- 00		1.0	3,033	33.3	113	30.5
Brunei Darussalam	148	328	0	0.0		0	0.0	3	0	2.0	144	97.3	1	99.3
Cambodia	292	17	0	0.0		0	0.0	0	0	0.0	286	97.9	6	97.9
Lao PDR	24	3	0	0.0	_*	0	0.0	0	0	0.0	23	95.8	1	95.8
Myanmar	57,935	1,085	995	18.6		-141	1.7	1352	22	2.3	42178	72.8	14,405	75.1
Vietnam	1,207	13	4	0.0		3	0.3	35	0	2.9	1,069	88.6	103	91.5
Belgium	479,341	41,620	11,128	966.2		-4,544	2.4	12,520	189	2.6	-	-	-	-
France	1,605,171	24,697	57,340	882.2		-29,100	3.7	38,730	360	2.4	-	-	-	-
Germany	631,172	7,607	22,561	271.9		-8,919	3.7	11,110	161	1.8	394,616	62.5	225,446	64.3
Italy	824,879	13,695	34,502	572.8		3,954	4.4	40,192	428	4.9	312,339	37.9	472,348	42.7
Netherlands	397,112	22,980	13,589	786.4		5,956	3.5	7,836	154	2.0	-	-	-	-
Spain	1,306,316	27,873	21,908	467.5		-3,134	1.7	38,486	368	2.9	150,376	11.5	53,521	95.9
Switzerland	202,504	23,419	10,128	1,171.3		55	5.3	2,628	73	1.3	87,100	43.0	112,776	44.3
United Kingdom	1,126,469	16,749	27,410	407.6		2,233	2.5	48,210	468	4.3	-	-	-	-
Brazil	5,590,025	26,446	0	0.0		-23,976	0.0	161,106	0	2.9	5,078,162	90.8	350.757	93.7
Canada	253,482	6,703	2,784	73.6		-23,976	1.1	101,100	47	4.1	210,429	83.0	32,621	87.1
	1,217,028	26,718	11,100	243.7		448	0.9	32,766	246	2.7	1,030,137	84.6	154,125	87.3
Argentina Mexico	949,197	7,469	5,567	43.8	-	342	0.9	93,772	544	9.9	809,063	85.2	46,362	95.1
Peru	914,722	27,867	2,935	89.4		-6,349	0.8	34,730	59	3.8	838,265	91.6	40,302	95.4
United States	9,531,430	28,791	121,389	366.7		18,729	1.3	233,962	1,203	2.5	3,781,751	39.7	5,515,717	42.1
Officed States	9,551,450	20,731	121,363	300.7		10,723	1.3	233,302	1,203	2.3	3,761,731	33.7	3,313,717	42.1
Australia	27,644	1,064	14	0.5		6	0.1	907	0	3.3	25,427	92.0	1,310	95.3
India	8,411,724	6,142	47,638	34.8		-2,572	0.6	124,985	670	1.5	7,765,966	92.3	520,773	93.8
Iran	654,936	7,783	8,772	104.2		320	1.4	36,985	406	5.6	505,287	77.2	112,664	82.8
Russia	1,699,695	11,593	19,116	130.4	^	-367	1.1	29,285	289	1.7	1,271,349	74.8	399,061	76.5
Saudi Arabia	349,386	10,050	450	12.9		24	0.1	5,489	18	1.6	336,068	96.2	7,829	97.8
South Africa	732,414	12,264	1,866	31.2		154	0.3	19,677	92	2.7	671,579	91.7	41,158	94.4

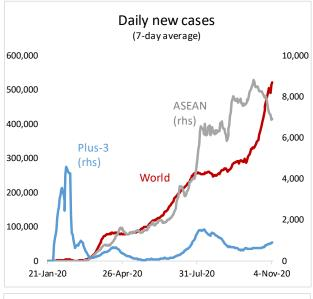
Source: Haver Analytics, sourced from Johns Hopkins University; AMRO staff calculations.

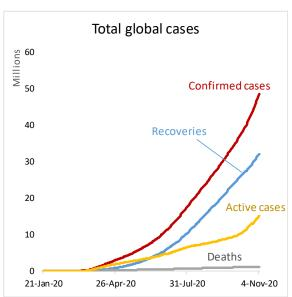
Notes: New cases since previous day. \(\Delta \text{M} \text{refers to percentage change since previous day. Fatality rate measured as deaths per confirmed infections. 1/ Since January 31, 2020.

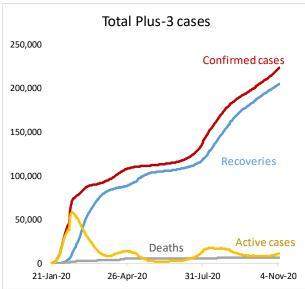
2/ Resolved cases (i.e. non-active cases) to total cases; serves as a proxy for the stage of the cycle.

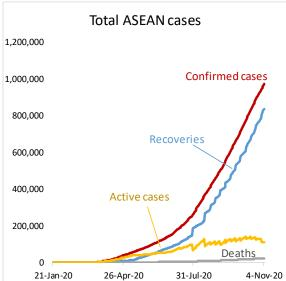


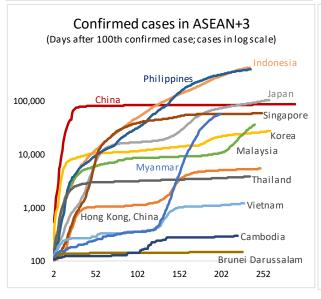
COVID Monitor

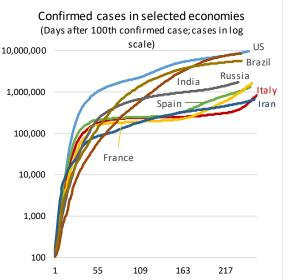












 $Source: Haver\ Analytics, sourced\ from\ Johns\ Hopkins\ University; AMRO\ staff\ calculations.$