

COVID Monitor

Monday, November 02, 2020

Global Coronavirus Cases							
46,509,232 Total Cases							
31,078,769 Recovered Cases (66.8%)		1,200,361 Deaths (2.6%)					
	14,230,102 Active Cases (30.6%)						

ASEAN+3 Coronavirus Cases							
1,165,283 Total Cases							
1,012,902	29,796						
Recovered Cases	Deaths						
(86.9%)	(2.6%)						
122,	.585						
Active	Cases						
(10.	5%)						

Plus-3 Coronavirus Cases						
220,02 Total Cas						
202,761 Recovered Cases (92,2%)	6,983 Deaths					
10,28 Active Ca (4.7%)	2					

ASEAN Coronavirus Cases								
	945,257 Total Cases							
810,141 Recovered Cases (85.7%)		22,813 Deaths (2.4%)						
·	112,303 Active Cases (11.9%)							

Statistics

- **Worldwide** confirmed cases <u>surpassed 46 million on Saturday</u>, adding the latest million cases after only two days. Total fatalities have surpassed 1.2 million.
- The **United States** accounted for nearly 20 percent of global cases, with <u>more than 9.1</u> <u>million infections</u>. Last Friday, it saw a new record of more than 98,000 daily new cases.
- Total confirmed cases in **Myanmar** surpassed 53,000 during the weekend. It saw almost 700 new infections yesterday, <u>marking the lowest daily increase since late-September</u>.
- **Korea** reported 97 new cases yesterday, <u>falling below the 100-mark for the first time in six days</u>. Of the new cases, 18 were imported. Its total confirmed cases stood above 26,700.
- Malaysia saw <u>nearly 960 new infections yesterday</u>, after it reported two new clusters, bringing its total to above 32,500. Sabah remains the worst-hit, followed by Selangor, where one of the new clusters were found. The other cluster was detected in Penang.
- Total confirmed cases in **France** stood over 1.4 million, after new infections rose by nearly 46,300 yesterday. Total deaths increased to more than 36,000.
- Russia hit a new daily record yesterday, when it saw at least 18,300 new infections. This
 brought its total confirmed cases to 1.6 million, the fourth highest globally. Nearly 30
 percent of yesterday's new cases were found in capital Moscow.

News

- Japan is exempting qualified business travellers—Japanese citizens and those holding residency status—returning from overseas trips of one week or less from the 14-day quarantine requirement. To be exempted, travellers must provide proof of a negative COVID-19 test result, and a written itinerary of places to be visited upon return.
- UK Prime Minister Boris Johnson yesterday put England <u>back into a national lockdown</u> after the United Kingdom surpassed the 1-million mark of confirmed cases. The one-month lockdown will begin this Thursday and will reportedly end on December 2. <u>All non-essential</u> retail shops will be closed, while essential shops, schools, and universities will remain open.
- Korea yesterday announced that it will expand its mandatory mask policy from 12 "high-risk" locations to 23 categories starting November 7. New places covered include theme parks, department stores, and hair salons. Korea also introduced a new five-tiered social distancing scheme to replace the current three-level system in order to better tailor its COVID-19 restrictions.



COVID Monitor

Overview of Confirmed COVID-19 Cases

Data as of 1/11/2020

Economy	Total Cases	Cases per 1M Population	New Cases	New Cases per 1M Pop.	New Cases (7-day avg) ¹	ΔNew Cases	Δ% New Cases	Total Deaths	New Deaths	Fatality Rate (%)	Total Recovered	Recovery Rate (%)	Active Cases	Resolved cases (%) ²
Global	46,509,232	ropulation	446,707	per livi rop.	()-day avg/	-31,667	1.0	1,200,361	4,985	2.6	31,078,769	66.8	14,230,102	69.4
ASEAN+3	1,165,283		7,488			-31,007	0.6	29,796	121	2.6	1,012,902	86.9	122,585	69.3
Plus-3	220,026		7,488		<u> </u>	-284	0.3	6,983	9	3.2	202,761	92.2	10,282	89.5
ASEAN	945,257		6,744		, 	-83	0.3	22,813	112	2.4	810,141	85.7	112,303	88.7
ASLAN	343,237		0,744			-03	0.7	22,613	112	2.4	810,141	83.7	112,303	88.7
China	86,021	61	24	0.0	A	0	0.0	4,634	0	5.4	81,020	94.2	367	99.6
Hong Kong, China	5,330	698	7	0.9		4	0.1	105	0	2.0	5,096	95.6	129	97.6
Japan	101,943	811	616	4.9	_~~	-261	0.6	1,776	7	1.7	92,250	90.5	7,917	92.2
Korea	26,732	514	97	1.9	<u> </u>	-27	0.4	468	2	1.8	24,395	91.3	1,869	93.0
Indonesia	412,784	1,530	2,696	10.0		-447	0.7	13,943	74	3.4	341,942	82.8	56,899	86.2
Malaysia	32,505	978	957	28.8	مب.	298	3.0	249	0	8.0	22,220	68.4	10,036	69.1
Philippines	383,113	3,482	2,384	21.7		588	0.6	7,238	17	1.9	348,760	91.0	27,115	92.9
Singapore	58,019	10,175	4	0.7	~	-8	0.0	28	0	0.0	57,924	99.8	67	99.9
Thailand	3,787	56	3	0.0		-1	0.1	59	0	1.6	3,595	94.9	133	96.5
Brunei Darussalam	148	328	0	0.0	<u> </u>	0	0.0	3	0	2.0	143	96.6	2	98.6
Cambodia	292	17	1	0.1		1	0.3	0	0	0.0	283	96.9	9	96.9
Lao PDR	24	3	0	0.0		0	0.0	0	0	0.0	22	91.7	2	91.7
Myanmar	53,405	1,001	699	13.1		-511	1.3	1258	21	2.4	34189	64.0	17,958	66.4
Vietnam	1,180	12	0	0.0		-3	0.0	35	0	3.0	1,063	90.1	82	93.1
Belgium	441,018	38,293	11,789	1,023.6	,	-5,126	2.7	11,737	112	2.7	25,819	5.9	403,462	8.5
France	1,419,326	21,838	46,290	712.2		10,947	3.4	36,725	231	2.6	98,044	6.9	1,284,557	9.5
Germany	552,060	6,653	20,270	244.3		6,216	3.4	10,541	58	1.9	363,545	65.9	177,974	67.8
Italy	709,335	11,777	29,905	496.5	~	-1,851	4.4	38,826	208	5.5	292,380	41.2	378,129	46.7
Netherlands	366,351		8,711	504.1		-1,051	2.4	7,498	39	2.0	5,908	41.2	29,404	92.0
Spain	1,185,678	21,200 25,299	0,/11	304.1		-1,120	2.4	35,878	- 39	3.0	150,376	12.7	53,521	95.5
Switzerland	154,251	17,839	-	-	~	-	-	2,326	29	1.5	65,200	42.3	86,725	43.8
United Kingdom	1,038,054	15,435	23,261	345.9		1,342	2.3	46,807	162	4.5	65,200	42.5	80,723	45.6
Officed Kingdom	1,038,034	13,433	23,201	343.5		1,342	2.3	40,807	102	4.3	-			
Brazil	5,545,705	26,236	10,100	47.8		-8,847	0.2	160,074	190	2.9	5,022,338	90.6	363,293	93.4
Canada	239,649	6,338	2,336	61.8	_~~_^	-38	1.0	10,230	43	4.3	200,768	83.8	28,651	88.0
Argentina	1,173,533	25,763	6,609	145.1		-3,136	0.6	31,140	138	2.7	985,316	84.0	157,077	86.6
Mexico	929,392	7,313	4,430	34.9		-1,721	0.5	91,895	142	9.9	786,516	84.6	50,981	94.5
Peru	902,503	27,495	2,323	70.8		-263	0.3	34,476	65	3.8	825,197	91.4	42,830	95.3
United States	9,134,214	27,591	80,956	244.5		128	0.9	230,061	437	2.5	3,630,579	39.7	5,273,574	42.3
Australia	27,601	1,063	6	0.2		-4	0.0	907	0	3.3	25,352	91.9	1,342	95.1
India	8,229,313	6,009	45,231	33.0		-1,732	0.6	122,607	496	1.5	7,544,798	91.7	561,908	93.2
Iran	620,491	7,374	7,719	91.7	مسسب	-101	1.3	35,298	434	5.7	486,691	78.4	98,502	84.1
Russia	1,624,648	11,081	18,381	125.4		547	1.1	28,026	239	1.7	1,218,619	75.0	378,003	76.7
Saudi Arabia	347,656	10,000	374	10.8		-28	0.1	5,420	18	1.6	334,236	96.1	8,000	97.7
South Africa	726,823	12,171	1.371	23.0		-399	0.2	19.411	135	2.7	655,330	90.2	52.082	92.8

Source: Haver Analytics, sourced from Johns Hopkins University; AMRO staff calculations.

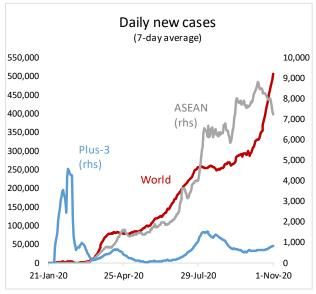
Notes: New cases since previous day. \(\Delta \) feefers to percentage change since previous day. Fatality rate measured as deaths per confirmed infections.

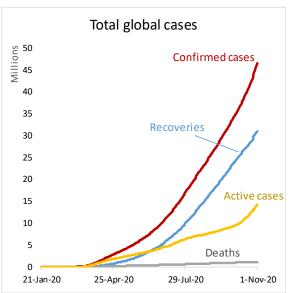
1/ Since January 31, 2020.

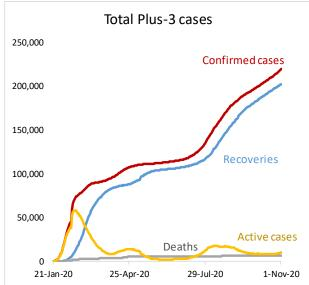
2/ Resolved cases (i.e. non-active cases) to total cases; serves as a proxy for the stage of the cycle.

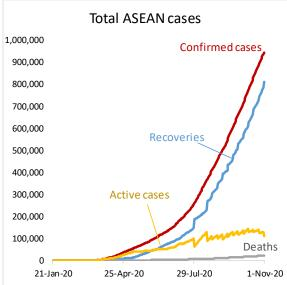


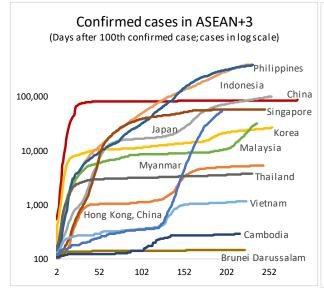
COVID Monitor

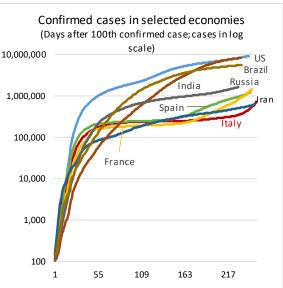












Source: Haver Analytics, sourced from Johns Hopkins University; AMRO staff calculations.