

### **COVID Monitor**

#### Tuesday, December 01, 2020

Global Coronavirus Cases

63,236,804
Total Cases

40,528,816
Recovered Cases
(64.1%)

21,240,000
Active Cases
(33.6%)

ASEAN+3 Coronavirus Cases							
1,467,481 Total Cases							
1,279,835 Recovered Cases (87.2%)	35,110 Deaths (2.4%)						
152, Active (10.4	Cases						

Plus-3 Coronavirus Cases							
276,470 Total Cases							
242,145 Recovered Cases (87.6%)	7,345 Deaths (2.7%)						
26,9 Active ( (9.8)	Cases						

ASEAN Coronavirus Cases							
1,191,011 Total Cases							
1,037,690 Recovered Cases		27,765 Deaths					
(87.1%)		(2.3%)					
	125,556						
	Active Cases						
	(10.5%)						

#### **Statistics**

- Worldwide **confirmed cases** stood at 63.2 million yesterday, after more than 506,000 new cases were reported globally. Total deaths increased to 1.47 million.
- In the **ASEAN+3 region**, <u>around 10,800 new cases were reported</u> yesterday, the lowest daily increase in nearly two weeks.
- Japan recorded around 1,450 new cases yesterday, falling below the 2,000-mark for the first time in five days. The number of severe cases continued to rise, reaching a new high of 472 yesterday. Total infections neared 149,000.
- New infections in **Hong Kong** <u>eased to 76 from the previous day's figure of 115</u>. More than half of the new cases remain <u>linked to the dance studio cluster</u>. Total cases have now surpassed 6,300, with 109 total fatalities.
- **Korea** recorded <u>451 new cases yesterday, higher than the previous day.</u> Of the new cases, 31 were imported. Total confirmed cases stood around 34,650.
- **Vietnam** saw one local transmission case yesterday, the first in 89 days. Health authorities have quarantined at least 135 people who had close contact with the individual. The new case is reportedly linked to a flight attendant who earlier tested positive after returning from Japan on November 14.

#### News

- US vaccine manufacturer Novavax announced yesterday that its late-stage trials in the United States will be postponed, for the second time, to the "next few weeks." So far, it has identified 100 trial sites across the United States and Mexico for its Phase 3. Novavax currently has ongoing trials for its vaccine candidate in the United Kingdom and South Africa.
- American Airlines, a major international airline, announced yesterday that they have begun conducting trial flights from Miami, Florida to South America to prepare for the transportation of COVID-19 vaccines. The practice flights are reportedly simulating the conditions required for a vaccine to remain stable during transportation, including stress-testing the thermal packaging.
- **US** biotech company **Moderna** announced yesterday that <u>it will apply for emergency use</u> <u>authorization from the US Food and Drug Administration.</u> Complete data from its trials suggest an efficacy rate of 94.1 percent, with zero severe cases. If Moderna receives the authorization, first injections could begin by December 21. Moderna is also planning to seek <u>conditional approval from the European Medicines Agency</u>.



# **COVID Monitor**

#### Overview of Confirmed COVID-19 Cases

Data as of 30/11/2020

Economy Total	Cases per 1M		New Cases	New Cases	ΔNew	Δ% New	Total	New	Fatality	Total	Recovery	Active	Resolved
Cases	Population	Cases	per 1M Pop.	(7-day avg) <sup>1</sup>	Cases	Cases	Deaths	Deaths	Rate (%)	Recovered	Rate (%)	Cases	cases (%) <sup>2</sup>
Global 63,236,804		506,078			19,533	0.8	1,467,987	8,670	2.3	40,528,816	64.1	21,240,000	66.4
ASEAN+3 1,467,481		10,830			-2,929	0.7	35,110	194	2.4	1,279,835	87.2	152,536	66.4
Plus-3 276,470		1,986		بسلم	-582	0.7	7,345	19	2.7	242,145	87.6	26,980	89.6
ASEAN 1,191,011		8,844			-2,347	0.7	27,765	175	2.3	1,037,690	87.1	125,556	89.0
China 86,542	62	12	0.0	<b></b>	-6	0.0	4,634	0	5.4	81,627	94.3	281	99.7
Hong Kong, China 6,314	827	76	10.0	بكب	-39	1.2	109	0	1.7	5,344	84.6	861	86.4
Japan 148,962	1,185	1,447	11.5	بحب	-611	1.0	2,076	19	1.4	127,289	85.5	19,597	86.8
Korea 34,652	666	451	8.7	<u> </u>	74	1.3	526	0	1.5	27,885	80.5	6,241	82.0
Indonesia 538,883	1,997	4,617	17.1		-1,650	0.9	16,945	130	3.1	450,518	83.6	71,420	86.7
Malaysia 65,697	1,978	1,212	36.5		-97	1.9	360	3	0.5	54,759	83.4	10,578	83.9
Philippines 431,630	3,922	1,766	16.0		-301	0.4	8,392	19	1.9	398,658	92.4	24,580	94.3
Singapore 58,218	10,210	5	0.9	~	-3	0.0	29	0	0.0	58,134	99.9	55	99.9
Thailand 4,008	59	10	0.1		-11	0.3	60	0	1.5	3,811	95.1	137	96.6
Brunei Darussalam 150	333	0	0.0	<u> </u>	0	0.0	3	0	2.0	145	96.7	2	98.7
Cambodia 326	19	3	0.2	باسات	-5	0.9	0	0	0.0	304	93.3	22	93.3
Lao PDR 39	5	0	0.0	البسب	0	0.0	0	0	0.0	26	66.7	13	66.7
Myanmar 90,713	1,699	1,227	23.0		-282	1.4	1941	23	2.1	70156	77.3	18,616	79.5
Vietnam 1,347	14	4	0.0		2	0.3	35	0	2.6	1,179	87.5	133	90.1
Belgium 577,345	50,130	746	64.8		-1,405	0.1	16,645	98	2.9	-	-	-	-
France 2,221,535	34,181	3,980	61.2		-5,804	0.2	52,383	406	2.4	-	-	-	-
Germany 1,069,912	12,894	14,221	171.4		11,024	1.3	16,694	388	1.6	749,219	70.0	303,999	71.6
Italy 1,601,554	26,589	16,376	271.9		-4,270	1.0	55,576	672	3.5	757,507	47.3	788,471	50.8
Netherlands 531,930	30,781	13,020	753.4		7,435	2.5	9,453	104	1.8	-	-	-	-
Spain 1,648,187	35,168	19,979	426.3		19,979	1.2	45,069	401	2.7	150,376	9.1	53,521	96.8
Switzerland 327,072	37,825	8,782	1,015.6	^	8,782	2.8	4,815	165	1.5	250,200	76.5	72,057	78.0
United Kingdom 1,633,733	24,292	16,406	243.9	^	4,251	1.0	58,545	300	3.6	-	-	-	-
Brazil 6,335,878	29,974	21,138	100.0		-3,330	0.3	173,120	287	2.7	5,597,802	88.4	564,956	91.1
Canada 381,557	10,090	7,895	208.8		2,512	2.1	12,147	101	3.2	304,595	79.8	64,815	83.0
Argentina 1,424,533	31,273	5,726	125.7		294	0.4	38,730	257	2.7	1,257,227	88.3	128,576	91.0
Mexico 1,113,543	8,762	6,472	50.9		804	0.6	105,940	285	9.5	824,355	74.0	204,022	81.7
Peru 962,530	29,324	0	0.0		-2,162	0.0	35,923	0	3.7	893,061	92.8	33,546	96.5
United States 13,480,174	40,719	156,973	474.2		18,198	1.2	266,802	1,160	2.0	5,146,319	38.2	8,067,053	40.2
Australia 27,912	1,075	10	0.4		0	0.0	908	0	3.3	25,602	91.7	1,402	95.0
India 9,462,809	6,909	31,118	22.7		-7,654	0.3	137,621	482	1.5	8,889,585	93.9	435,603	95.4
Iran 962,070	11,433	13,321	158.3	^	371	1.4	48,246	372	5.0	668,151	69.4	245,673	74.5
Russia 2,275,936	15,523	26,046	177.6		-344	1.2	39,491	364	1.7	1,763,493	77.5	472,952	79.2
Saudi Arabia 357,360	10,280	232	6.7		15	0.1	5,896	12	1.6	346,802	97.0	4,662	98.7
South Africa 790,004	13,228	2,302	38.5		-261	0.3	21,535	58	2.7	731,242	92.6	37,227	95.3

Source: Haver Analytics, sourced from Johns Hopkins University; AMRO staff calculations.

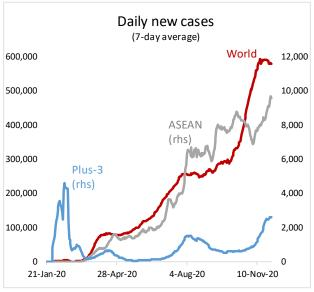
Notes: New cases since previous day. \( \Delta \) refers to percentage change since previous day. Fatality rate measured as deaths per confirmed infections.

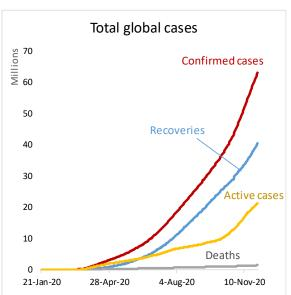
1/ Since January 31, 2020.

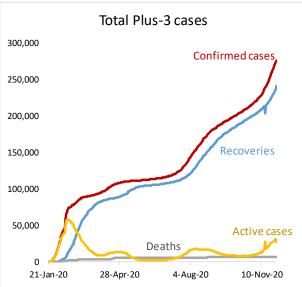
2/ Resolved cases (i.e. non-active cases) to total cases; serves as a proxy for the stage of the cycle.

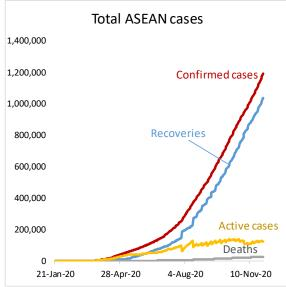


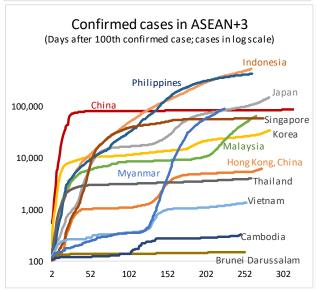
## **COVID Monitor**

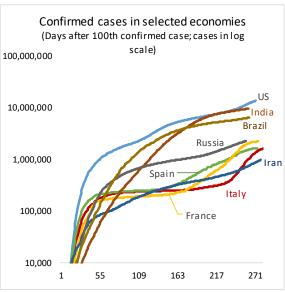












 $Source: Haver\ Analytics, sourced\ from\ Johns\ Hopkins\ University; AMRO\ staff\ calculations.$