

COVID Monitor

Thursday, December 03, 2020

Global Coronavirus Cases								
64,508,175 Total Cases								
41,492,849 Recovered Cases (64.3%)		1,492,989 Deaths (2.3%)						
	21,522,336 Active Cases (33.4%)							

ASEAN+3 Coronavirus Cases								
1,491,822 Total Cases								
1,293,793	35,539							
Recovered Cases (86.7%)	Deaths (2.4%)							
162	490							
Active	Cases							
(10.	9%)							

Plus-3 Coronavirus Cases							
282, Total (
242,696	7,414						
Recovered Cases	Deaths						
(86.0%)	(2.6%)						
32,0	092						
Active	Cases						
(11.4	1%)						

ASEAN Coronavirus Cases						
1,209,620 Total Cases						
1,051,097 Recovered Cases (86.9%)	28,125 Deaths (2.3%)					
130,3 Active ((10.8	Cases					

Statistics

- Worldwide **confirmed cases** <u>surpassed 64 million yesterday</u>, after 1.2 million new cases were added in the last two days. Poland yesterday <u>joined the group of economies with at least a million infections each</u>, now totalling 13.
- **Japan** saw at least 2,400 new infection yesterday, the second consecutive day of more than 2,000 daily infections. 500 of yesterday's new cases were from Tokyo.
- New infections in Korea <u>reached 540 yesterday</u>, up from the previous day, and pushing its total confirmed cases above 35,700. Seoul accounted for 260 of yesterday's new cases, a new daily high. Korea also recorded 24 imported cases.
- Indonesia saw <u>new infections reach at least 5,500 yesterday, an increase from the previous</u> day. Total deaths stood close to 17,200, after 118 new fatalities.
- Total confirmed cases in **Myanma**r <u>hit 93,600 yesterday, making it the fourth most affected economy in the ASEAN+3 region</u>. More than 1,400 new cases were reported yesterday, though this is slightly lower than the previous day.
- Thailand yesterday reported 6 Thai workers who earlier sneaked in from Myanmar, thus evading immigration and mandatory quarantine, as positive with COVID-19. Authorities are still tracing all who have come in contact with the workers, who had travelled to different parts of Thailand prior to being quarantined.

News

- Japan's parliament passed a law that will provide <u>free COVID-19 vaccines to residents</u>. The law allows a person to refuse vaccination, especially if the efficacy or safety of the drug is insufficiently proven at the time of approval. The <u>government will shoulder medical expenses and disability pensions if the vaccine causes serious side effects</u>.
- Russia President Putin has ordered authorities to begin the process for mass vaccinations of
 its Sputnik V vaccine, beginning next week. Teachers and health workers will be the first to
 receive the shots of the vaccine, which will still be administered on a voluntary basis.
- China is implementing sweeping inspections of food importers, supermarkets, e-commerce platforms, and restaurants to prevent the transmission of the virus through imports of cold products. The State Administration for Market Regulation warned that the risk of virus transmission through cold chain imports are continuously increasing.
- The **United Kingdom** yesterday granted emergency use authorization to the **Pfizer-BioNTech** vaccine. The <u>vaccine rollout will be in phases</u>, and will first be offered starting next week to the elderly above 80 and care home staff, through 50 "hospital hubs." Thereafter, doctors' offices will reportedly start operating local vaccine centres.



COVID Monitor

Overview of Confirmed COVID-19 Cases

Data as of 2/12/2020

F	Total	Cases per 1M	New	New Cases	New Cases	ΔNew	Δ% New	Total	New	Fatality	Total	Recovery	Active	Resolved
Economy	Cases	Population	Cases	per 1M Pop.	(7-day avg) ¹	Cases	Cases	Deaths	Deaths	Rate (%)	Recovered	Rate (%)	Cases	cases (%) ²
Global	64,508,175		632,548			35,716	1.0	1,492,989	12,487	2.3	41,492,849	64.3	21,522,336	66.6
ASEAN+3	1,491,822		12,354		مسمسه	367	0.8	35,539	200	2.4	1,293,793	86.7	162,490	66.6
Plus-3	282,202		3,116			500	1.1	7,414	36	2.6	242,696	86.0	32,092	89.1
ASEAN	1,209,620		9,238			-133	0.8	28,125	164	2.3	1,051,097	86.9	130,398	88.5
China	86,568	62	17	0.0		8	0.0	4,634	0	5.4	81,661	94.3	273	99.7
Hong Kong, China	6,499	851	103	13.5	المحما	21	1.6	110	1	1.7	5,394	83.0	995	84.7
Japan	153,432	1,220	2,456	19.5	_~~	442	1.6	2,141	32	1.4	127,289	83.0	24,002	84.4
Korea	35,703	686	540	10.4	<u>/</u>	29	1.5	529	3	1.5	28,352	79.4	6,822	80.9
Indonesia	549,508	2,036	5,533	20.5		441	1.0	17,199	118	3.1	458,880	83.5	73,429	86.6
Malaysia	68,020	2,048	851	25.6		-621	1.3	365	2	0.5	56,969	83.8	10,686	84.3
Philippines	434,357	3,947	1,432	13.0		137	0.3	8,436	18	1.9	399,005	91.9	26,916	93.8
Singapore	58,230	10,212	2	0.4	_~~_	-8	0.0	29	0	0.0	58,144	99.9	57	99.9
Thailand	4,039	59	13	0.3		-5	0.3	60	0	1.5	3,822	94.6	144	96.4
D	151	335		0.0	•		0.0			2.0	145	96.0	3	00.0
Brunei Darussalam Cambodia	331	20	0 2	0.0		-1 -1		3	0	2.0 0.0	145 304	96.0	3 27	98.0 91.8
	331	5	0	0.0		-1	0.6		0	0.0	304 26		13	
Lao PDR		_					0.0	0				66.7		66.7
Myanmar	93,600	1,754	1,411 7	26.4	_	-65 3	1.5	1998 35	26 0	2.1	72601	77.6	19,001	79.7
Vietnam	1,358	14		0.1		3	0.5	35	- 0	2.6	1,201	88.4	122	91.0
Belgium	582,252	50,556	3,040	264.0		1,173	0.5	16,911	125	2.9				
France	2,221,535	34,181	-,	-		_,	-	52,383		2.4	_	_	_	_
Germany	1,117,953	13,473	23,275	280.5		-1,491	2.1	17,659	482	1.6	789,564	70.6	310,730	72.2
Italy	1,641,610	27,254	20,709	343.8		1,362	1.3	57,045	684	3.5	823,335	50.2	761,230	53.6
Netherlands	541,238	31,320	13,715	793.6		9,670	2.6	9,584	146	1.8	-	-	-	-
Spain	1,665,775	35,543	9,331	199.1		1,074	0.6	45,784	273	2.7	150,376	9.0	53,521	96.8
Switzerland	335,660	38,818	4,786	553.5		984	1.4	5,045	105	1.5	257,600	76.7	73,015	78.2
United Kingdom	1,663,467	24,734	20,381	303.0		6,952	1.2	59,796	745	3.6	-	-	-	-
- J								•						
Brazil	6,436,650	30,451	49,863	235.9		-1,046	0.8	174,515	698	2.7	5,759,294	89.5	502,841	92.2
Canada	393,506	10,406	6,454	170.7		959	1.7	12,342	113	3.1	314,529	79.9	66,635	83.1
Argentina	1,440,103	31,615	7,533	165.4		-504	0.5	39,156	228	2.7	1,268,358	88.1	132,589	90.8
Mexico	1,133,613	8,920	11,251	88.5		2,432	1.0	107,565	800	9.5	836,567	73.8	189,481	83.3
Peru	963,605	29,357	0	0.0		-1,075	0.0	35,966	0	3.7	896,978	93.1	30,661	96.8
United States	13,859,051	41,864	199,612	603.0		20,347	1.5	272,518	3,135	2.0	5,322,128	38.4	8,264,405	40.4
					_									
Australia	27,939	1,076	16	0.6	~~~	5	0.1	908	0	3.2	25,614	91.7	1,417	94.9
India	9,534,964	6,962	35,551	26.0		-16,603	0.4	138,648	526	1.5	8,973,373	94.1	422,943	95.6
Iran	989,572	11,760	13,621	161.9		-260	1.4	48,990	362	5.0	688,054	69.5	252,528	74.5
Russia	2,327,105	15,872	25,043	170.8		-1,083	1.1	40,630	580	1.7	1,814,442	78.0	472,033	79.7
Saudi Arabia	357,872	10,294	249	7.2		-14	0.1	5,919	12	1.7	347,513	97.1	4,440	98.8
South Africa	796,472	13,337	4,173	69.9		1,878	0.5	21,709	65	2.7	734,305	92.2	40,458	94.9

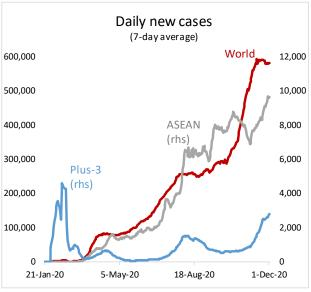
Source: Haver Analytics, sourced from Johns Hopkins University; AMRO staff calculations.

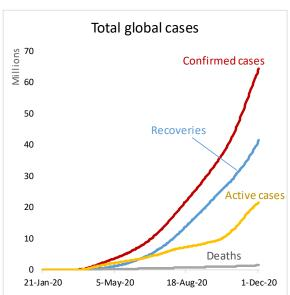
Notes: New cases since previous day. \(\Delta \) % refers to percentage change since previous day. Fatality rate measured as deaths per confirmed infections. 1/ Since January 31, 2020.

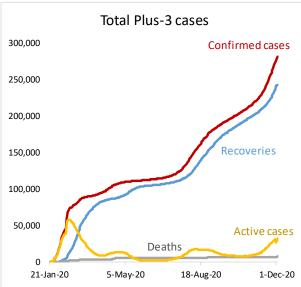
2/ Resolved cases (i.e. non-active cases) to total cases; serves as a proxy for the stage of the cycle.

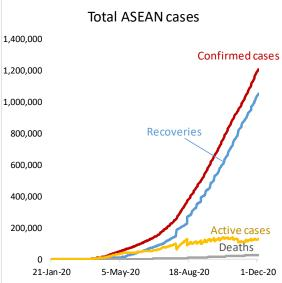


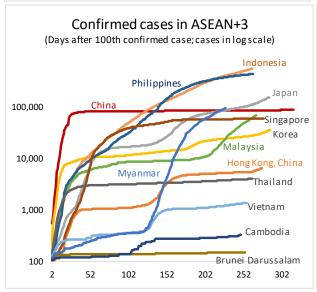
COVID Monitor

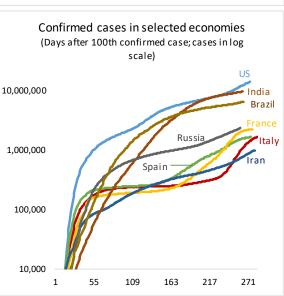












Source: Haver Analytics, sourced from Johns Hopkins University; AMRO staff calculations.