

COVID Monitor

Monday, December 14, 2020

72,252,541
Total Cases

47,249,332
Recovered Cases
(65.4%)
23,390,848
Active Cases
(32.4%)

ASEAN+3 Coronavirus Cases							
1,641,948 Total Cases							
1,413,816 Recovered Cases (86.1%)	38,181 Deaths (2.3%)						
	189,951 Active Cases (11.6%)						

Plus-3 Coronavirus Cases								
	18,405 ral Cases							
269,227 Recovered Cases (84.6%)	7,819 Deaths (2.5%)							
Acti	1,359 ive Cases 13.0%)							

ASEAN Coronavirus Cases								
	1,323,543 Total Cases							
1,144,589 Recovered Cases (86.5%)		30,362 Deaths (2.3%)						
	148,592 Active Cases (11.2%)							

Statistics

- **Worldwide** confirmed cases <u>surpassed 72 million</u>, an increase of 2.7 million cases globally since Friday. The United States contributed 24% of this increase, registering an average of 213,049 new cases over the weekend.
- Across the **ASEAN+3 region**, there were <u>42,906 new cases</u> reported since Friday. This was contributed by the continued surge in cases in <u>Indonesia</u>, <u>Japan and Korea</u>.
- **South Korea** reported 1,030 new infections on Saturday, its <u>largest ever increase</u>. More than 70% of the domestically transmitted cases stem from Greater Seoul, spreading via small, albeit widespread clusters.
- **Indonesia** continued to register <u>more than 6,000 new cases daily for the fifth consecutive day</u>. It registered 175 new deaths on Friday, the highest in the country thus far.

News

- The US FDA approved Pfizer/BioNTech's vaccine for emergency use in the United States. The first shipment of about 3 million doses was distributed on Sunday (13 Dec 2020), prioritised according to each state's adult population.
- <u>Vaccination plans in Brazil faces setback due to political distrust</u>. The country with the second highest death toll worldwide, published its federal vaccination plans on Saturday (12 Dec 2020) to widespread criticism domestically over timeline, logistics, and sources of vaccine.
- After recent record-high new daily infections and deaths, <u>Germany</u> will enter a hard lockdown by <u>Wednesday (16 Dec 2020)</u> until at least 10 Jan 2021. This comes on the back of a 6-week partial lockdown, with bars and restaurants closed, while stores and schools have remained open.
- Korea warned of a potential nationwide lockdown, the first for a nation which has successfully
 contained COVID-19 without a lockdown. President Moon warned that COVID-19 restrictions may
 be raised to Level 3, the most stringent level, as the country continues to grapple with the third
 wave of infection.



COVID Monitor

Overview of Confirmed COVID-19 Cases Data as of 13/12/2020

Economy	Total	Cases per 1M	New	New Cases per	New Cases	ΔNew Cases	Δ% New Cases	Total	New	Fatality	Total	Recovery	Active	Resolved cases (%) ²
Clabal	Cases	Population	Cases	1M Pop.	(7-day avg) ¹	75.055		Deaths	Deaths	Rate (%)	Recovered	Rate (%)	Cases	
Global	72,252,541		547,656			-75,655	0.8	1,612,362	7,345	2.2	47,249,332	65.4	23,390,848	67.6
ASEAN+3	1,641,948		12,847		4	-2,238	0.8	38,181	224	2.3	1,413,816	86.1	189,951	67.6
Plus-3	318,405		3,196		/L	-889	1.0	7,819	28	2.5	269,227	84.6	41,359	88.4
ASEAN	1,323,543		9,651			-1,349	0.7	30,362	196	2.3	1,144,589	86.5	148,592	87.8
China	86,741	62	16	0.0	Λ	8	0.0	4,634	0	5.3	81,793	94.3	314	99.6
Hong Kong, China	7,541	988	95	12.4	$\overline{\qquad}$	26	1.3	117	2	1.6	6,202	82.2	1,222	83.8
Japan	180,639	1,436	2,367	18.8		-595	1.3	2,481	19	1.4	149,130	82.6	29,028	83.9
Korea	43,484	835	718	13.8	T	-312	1.7	587	7	1.3	32,102	73.8	10,795	75.2
Indonesia	617,820	2,289	6,189	22.9		-199	1.0	18,819	166	3.0	505,836	81.9	93,165	84.9
Malaysia	83,475	2,513	1,229	37.0		-708	1.5	415	4	0.5	69,393	83.1	13,667	83.6
Philippines	449,400	4,084	1,069	9.7		-223	0.2	8,733	3	1.9	418,687	93.2	21,980	95.1
Singapore	58,320	10,228	7	1.2	^~	1	0.0	29	0	0.0	58,208	99.8	83	99.9
Thailand	4,237	62	28	0.4		. 11	0.7	60	0	1.4	3,940	93.0	237	94.4
Brunei Darussalam	152	337	0	0.0		. 0	0.0	3	0	2.0	147	96.7	2	98.7
Cambodia	359	21	0	0.0		2	0.0	0	0	0.0	309	86.1	50	86.1
Lao PDR	41	6	0	0.0		. 0	0.0	0	0	0.0	33	80.5	8	80.5
Myanmar	108,342	2,030	1,127	21.1		-225	1.1	2268	23	2.1	86795	80.1	19,279	82.2
Vietnam	1,397	14	2	0.0		-223	0.1	35	0	2.5	1,241	88.8	121	91.3
Victilaiii	1,337	14		0.0		, -2	0.1	33	- 0	2.3	1,241	00.0	121	31.3
Belgium	608,137	52,803	4,978	432.2		2,216	0.8	17,951	159	3.0	-	-	-	-
France	2,374,152	36,529	25,357	390.1	^	. 25,357	1.1	57,554	344	2.4	-	-	-	-
Germany	1,350,810	16,279	14,709	177.3		-7,083	1.1	22,106	206	1.6	990,707	73.3	337,997	75.0
Italy	1,843,712	30,610	17,937	297.8	^	-1,965	1.0	64,520	484	3.5	1,093,161	59.3	686,031	62.8
Netherlands	623,567	36,084	19,964	1,155.3	^	10,884	3.3	10,134	115	1.6	-	-	-	-
Spain	1,730,575	36,926	-	0.0	_~_^	. 0	-	47,624	0	2.8	150,376	8.7	53,521	96.9
Switzerland	373,831	43,232	-	0.0	^	0	-	5,985	9	1.6	291,500	78.0	76,346	79.6
United Kingdom	1,854,490	27,574	23,534	349.9	^	2,033	1.3	64,267	241	3.5	-	-	-	-
Brazil	6,901,952	32,652	21,825	103.3		-22,075	0.3	181,402	279	2.6	6,138,349	88.9	582,201	91.6
Canada	464,443	12,282	5,916	156.4		-68	1.3	13,451	84	2.9	378,653	81.5	72,339	84.4
Argentina	1,498,160	32,890	3,558	78.1		-1,716	0.2	40,766	98	2.7	1,335,317	89.1	122,077	91.9
Mexico	1,250,044	9,836	8,608	67.7		-3,449	0.7	113,953	249	9.1	918,681	73.5	217,410	82.6
Peru	980,943	29,885	0	0.0		-1,832	0.0	36,544	0	3.7	916,335	93.4	28,064	97.1
United States	16,181,805	48,880	190,212	574.6		-28,577	1.2	297,756	1,344	1.8	6,298,082	38.9	9,585,967	40.8
Australia	28,037	1,079	7	0.3		. 2	0.0	908	0	3.2	25,676	91.6	1,453	94.8
					\sim									
India	9,884,100	7,217	27,071	19.8		-3,183	0.3	143,355	336	1.5	9,388,159	95.0	352,586	96.4
Iran	1,108,269	13,170	7,451	88.5		-960	0.7	52,196	247	4.7	812,270	73.3	243,803	78.0
Russia	2,629,699	17,936	27,651	188.6		-78	1.1	46,404	481	1.8	2,086,887	79.4	496,408	81.1
Saudi Arabia	359,888	10,352	139	4.0	~~~	27	0.0	6,048	12	1.7	350,549	97.4	3,291	99.1
South Africa	860,964	14,417	7,999	133.9		117	0.9	23,276	170	2.7	761,011	88.4	76,677	91.1

Source: Haver Analytics, sourced from Johns Hopkins University; AMRO staff calculations.

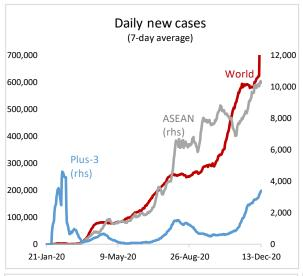
Notes: New cases since previous day. 6% refers to percentage change since previous day. Fatality rate measured as deaths per confirmed infections.

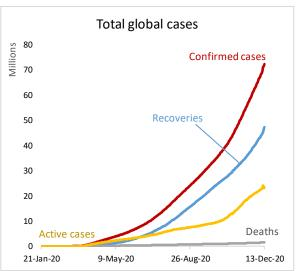
1/ Since January 31, 2020.

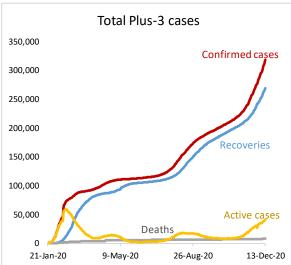
2/ Resolved cases (i.e. non-active cases) to total cases; serves as a proxy for the stage of the cycle.

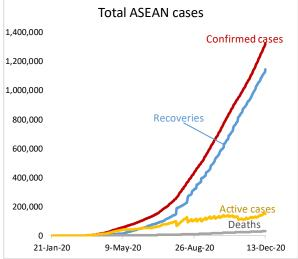


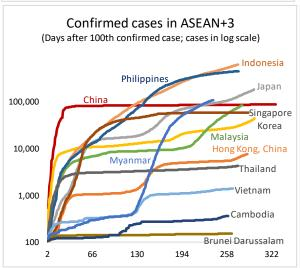
COVID Monitor

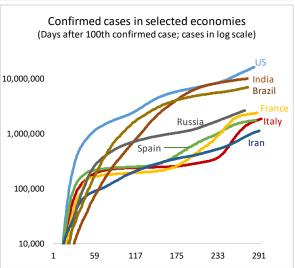












 $Source: Haver\ Analytics, sourced\ from\ Johns\ Hopkins\ University; AMRO\ staff\ calculations.$