

COVID Monitor

Wednesday, December 02, 2020

Global Coronavirus Cases

63,839,023
Total Cases

40,990,138
Recovered Cases
(64.2%)
21,368,884
Active Cases
(33.5%)

ASEAN+3 Coronavirus Cases								
1,479,468 Total Cases								
1,287,305	35,339							
Recovered Cases (87.0%)	(2.4%)							
1	56,824							
Ac	ctive Cases (10.6%)							
	(10.0%)							

Plus-3 Coronavirus Cases								
279,086 Total Cases								
242,359 Recovered Cases (86.8%)	7,378 Deaths (2.6%)							
29,3 Active (10.5	349 Cases							

ASEAN Coronavirus Cases									
1,200,382 Total Cases									
1,044,946 Recovered Cases (87.1%)	27,961 Deaths (2.3%)								
Act	27,475 ive Cases (10.6%)								

Statistics

- Worldwide **confirmed cases** <u>reached 63.8 million yesterday</u>, after more than 600,000 new infections were recorded globally. Total deaths stood at 1.48 million.
- Total deaths in the United States <u>neared 270,000 yesterday</u>, the highest in the world. <u>Hospitalizations also reached a new high</u>, with nearly 99,000 patients currently in hospitals. More than 175,000 new cases were added to the national tally yesterday.
- <u>Total confirmed cases</u> in **Japan** <u>topped 150,000</u> <u>yesterday</u>, <u>after at least 1,500 new cases</u> were reported. About 380 of yesterday's new cases were from Tokyo.
- New infections in **Korea** returned <u>above 500 yesterday</u>, <u>after four straight days of recording daily infections below this level</u>. Total confirmed cases surpassed 35,000, with around 520 total deaths. Of yesterday's new cases, 18 were imported.
- **Indonesia** reported <u>around 5,100 new cases yesterday, bringing its total confirmed cases to nearly 544,000</u>. Jakarta accounted for at least 1,050 of yesterday's new cases.
- Vietnam saw 4 new infections yesterday, two of which are linked to the local transmission case reported in Ho Chi Minh City last Monday. Total confirmed cases reached 1,351 yesterday, with 35 total fatalities.
- Authorities in Cambodia, as of yesterday, have linked 17 positive cases so far to a
 community incident last November 28. Mass contact tracing are still ongoing, especially in
 capital Phnom Penh and Siem Reap province. Total confirmed cases stood at 329.

News

- **Vietnam**'s Prime Minister announced yesterday that <u>Vietnam is suspending all inbound</u> commercial flights beginning December 1. This applies to all flights, except for repatriation flights scheduled in December to mid-January 2021.
- Cambodian authorities have <u>prohibited gatherings of more than 20 people in Phnom Penh</u> and Siem Reap, and recommended the postponement of weddings and large gatherings for 15 days. Schools, and venues such as museum and cinemas, have been ordered close.
- Both Pfizer and BioNTech, as well as Modena, sent their applications to the European
 Medicines Agency (EMA) yesterday to seek for emergency EU approval. While Pfizer and
 BioNTech expect their vaccine to be launched in the EU as early as this month, the EMA has
 indicated that it could take until December 29 to complete the review for its vaccine, and for
 Moderna's vaccine, until January 12, 2021.
- Hong Kong and Singapore are <u>deferring the launch of their quarantine-free "air travel</u> <u>bubble" to 2021</u>, following the recent COVID-19 developments in Hong Kong. The exact date to resume the bilateral arrangement will be reviewed later this month.



COVID Monitor

Overview of Confirmed COVID-19 Cases Data as of 1/12/2020

Economy	Total	Cases per 1M	New	New Cases	New Cases	ΔNew	Δ% New	Total	New	Fatality	Total	Recovery	Active	Resolved
Economy	Cases	Population	Cases	per 1M Pop.	(7-day avg) ¹	Cases	Cases	Deaths	Deaths	Rate (%)	Recovered	Rate (%)	Cases	cases (%) ²
Global	63,839,023		602,219			96,141	1.0	1,480,001	12,014	2.3	40,990,138	64.2	21,368,884	66.5
ASEAN+3	1,479,468		11,987		مسمسه	1,157	0.8	35,339	229	2.4	1,287,305	87.0	156,824	66.5
Plus-3	279,086		2,616		^	630	0.9	7,378	33	2.6	242,359	86.8	29,349	89.4
ASEAN	1,200,382		9,371			527	0.8	27,961	196	2.3	1,044,946	87.1	127,475	88.8
China	86,551	62	9	0.0		-3	0.0	4,634	0	5.4	81,644	94.3	273	99.7
Hong Kong, China	6,396	838	82	10.7	بكب	6	1.3	109	0	1.7	5,361	83.8	926	85.5
Japan	150,976	1,201	2,014	16.0	محب	567	1.4	2,109	33	1.4	127,289	84.3	21,578	85.7
Korea	35,163	675	511	9.8	<u> </u>	60	1.5	526	0	1.5	28,065	79.8	6,572	81.3
Indonesia	543,975	2,016	5,092	18.9		475	0.9	17,081	136	3.1	454,879	83.6	72,015	86.8
Malaysia	67,169	2,022	1,472	44.3		260	2.2	363	3	0.5	56,311	83.8	10,495	84.4
Philippines	432,925	3,934	1,295	11.8		-471	0.3	8,418	26	1.9	398,782	92.1	25,725	94.1
Singapore	58,228	10,212	10	1.8	_~~_	5	0.0	29	0	0.0	58,139	99.8	60	99.9
Thailand	4,026	59	18	0.3		8	0.4	60	0	1.5	3,822	94.9	144	96.4
Brunei Darussalam	151	335	1	2.2	<u> </u>	1	0.7	3	0	2.0	145	96.0	3	98.0
Cambodia	329	20	3	0.2	بسند	0	0.9	0	0	0.0	304	92.4	25	92.4
Lao PDR	39	5	0	0.0		0	0.0	0	0	0.0	26	66.7	13	66.7
Myanmar	92,189	1,727	1,476	27.7		249	1.6	1972	31	2.1	71343	77.4	18,874	79.5
Vietnam	1,351	14	4	0.0	~~~	0	0.3	35	0	2.6	1,195	88.5	121	91.0
D - I - i	579,212	FO 202	1,867	162.1	A	1,121	0.3	16.786	141	2.9	_			
Belgium	2,221,535	50,292	1,867	162.1		1,121	0.3	.,	141		-	-	-	-
France	1,094,678	34,181 13,193	24,766	298.5		10,545	2.3	52,383 17,177	483	2.4 1.6	769,380	70.3	308,121	71.9
Germany						2,971			483 785					
Italy Netherlands	1,620,901 536,129	26,911 31,024	19,347 12,651	321.2 732.1		8,083	1.2 2.4	56,361 9,518	785 142	3.5 1.8	784,595	48.4	779,945	51.9
Spain	1,656,444	35,344	8,257	176.2		-11,722	0.5	9,518 45,511	442	2.7	150,376	9.1	53,521	96.8
Switzerland	330,874	38,265	3,802	439.7		-4,980	1.2	45,511	125	1.5	250,200	75.6	75,734	77.1
United Kingdom	1,647,230	24,492	17,573	261.3		5,243	1.1	59,148	700	3.6	230,200	75.0	75,754	77.1
Officed Kingdom	1,047,230	24,432	17,373	201.3		3,243	1.1	33,140	700	3.0	<u> </u>			
Brazil	6,386,787	30,215	50,909	240.8	~	29,771	0.8	173,817	697	2.7	5,712,305	89.4	500,665	92.2
Canada	387,052	10,236	5.495	145.3	<u>ー</u> ジ	-2,400	1.4	12,229	82	3.2	309,557	80.0	65,266	83.1
Argentina	1,432,570	31,450	8,037	176.4		2,311	0.6	38,928	198	2.7	1,263,251	88.2	130,391	90.9
Mexico	1,122,362	8,831	8,819	69.4		2,347	0.8	106,765	825	9.5	829,817	73.9	185,780	83.4
Peru	963,605	29,357	1,075	32.8		1,075	0.1	35,966	43	3.7	893,061	92.7	34,578	96.4
United States	13,659,439	41,261	179,265	541.5		22,292	1.3	269,383	2,581	2.0	5,226,581	38.3	8,163,475	40.2
-	,,	,	,			,			-,		,,,,,	- 55.5	,,===,9	
Australia	27,923	1,075	11	0.4	\sim	1	0.0	908	0	3.3	25,606	91.7	1,409	95.0
India	9,462,809	6,909	15,550	11.4		-18	0.2	137,621	0	1.5	8,889,585	93.9	435,603	95.4
Iran	975,951	11,598	13,881	165.0		560	1.4	48,628	382	5.0	677,963	69.5	249,360	74.4
Russia	2,302,062	15,701	26,126	178.2		80	1.1	40,050	559	1.7	1,787,962	77.7	474,050	79.4
Saudi Arabia	357,623	10,287	263	7.6		31	0.1	5,907	11	1.7	347,176	97.1	4,540	98.7
South Africa	792,299	13,267	2,295	38.4		-7	0.3	21,644	109	2.7	732,531	92.5	38,124	95.2

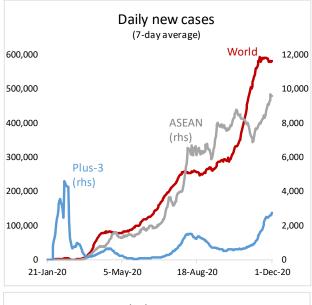
Source: Haver Analytics, sourced from Johns Hopkins University; AMRO staff calculations.

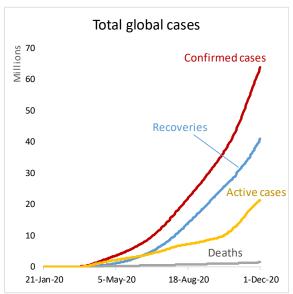
Notes: New cases since previous day. \(\Delta \) refers to percentage change since previous day. Fatality rate measured as deaths per confirmed infections. 1/ Since January 31, 2020.

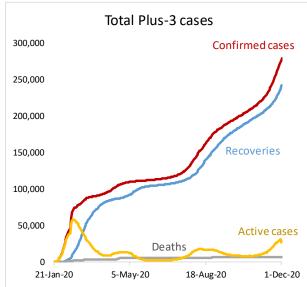
2/ Resolved cases (i.e. non-active cases) to total cases; serves as a proxy for the stage of the cycle.

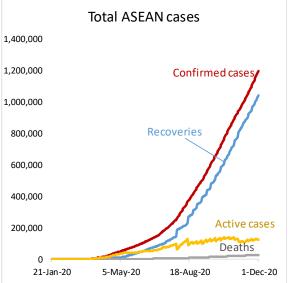


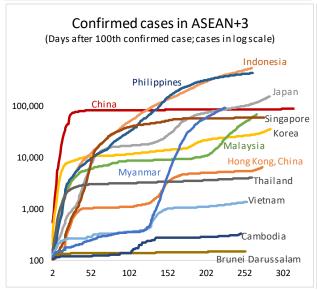
COVID Monitor

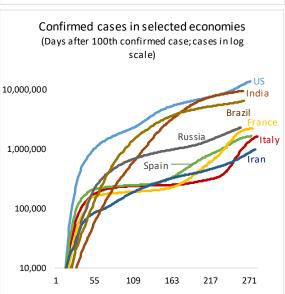












 $Source: Haver\ Analytics, sourced\ from\ Johns\ Hopkins\ University; AMRO\ staff\ calculations.$