

COVID Monitor

Tuesday, December 08, 2020

Global Coronavirus Cases								
67,591,203 Total Cases								
43,515,459 Recovered Cases (64.4%)	1,544,533 Deaths (2.3%)							
22,531 Active 0 (33.3)	Cases							

ASEAN+3 Coronavirus Cases								
1,558,795 Total Cases								
1,346,951	36,679							
Recovered Cases	Deaths							
(86.4%)	(2.4%)							
175	,165							
Active	Cases							
(11.	2%)							

Plus-3 Coronavirus Cases								
296,813 Total Cases								
253,755	7,597							
Recovered Cases	Deaths							
(85.5%)	(2.6%)							
35,	461							
Active	Cases							
(11.	9%)							

ASEAN Coronavirus Cases									
1,261,982 Total Cases									
1,093,196 Recovered Cases (86.6%)		29,082 Deaths (2.3%)							
	139,704 Active Cases (11.1%)								

Statistics

- Worldwide confirmed cases stood at 67.6 million yesterday, after at least 517,000 new cases were reported globally. Total deaths surpassed 1.5 million. The United States leads the tally with 14.9 million confirmed cases, followed by India's 9.7 million.
- In the **ASEAN+3 region**, <u>around 12,400 new infections</u> were reported yesterday. The region has at least 1.5 million confirmed cases.
- <u>Daily new cases</u> in **Japan** <u>fell under 2,000 yesterday for the first time in nearly a week</u>. It reported around 1,500 new cases yesterday, pushing its total tally to above 164,000.
- **Korea** reported <u>594 new infections yesterday, easing from the previous day's figure of more</u> than 600. Of the new cases, 28 were imported. Total confirmed cases stood above 38,700.
- <u>Total confirmed cases</u> in **Indonesia** <u>surpassed 581,000 yesterday</u>, after it reported around 5,750 new infections. Jakarta accounted for around 1,500 of yesterday's new cases.
- Myanmar reported <u>nearly 1,280 new infections yesterday</u>, <u>pushing its total confirmed cases</u> to above 100,000. It is currently the fourth most affected in the ASEAN+3 region.
- Russia's total confirmed tally neared 2.5 million yesterday, after it reported at least 27,000 new infections. Capital Moscow remained the hardest hit, accounting for nearly 7,300 of yesterday's new cases.
- India yesterday reported <u>around 26,500 new infections</u>, the lowest daily count since the middle of July. Total fatalities stood near 141,000.

News

- **Hong Kong** announced today that it will ban dining in restaurants after 6 in the evening, to stem the rise in infections. Places such as gyms and sport centres will also be closed. Authorities will study additional relief measures for those affected by the latest restrictions.
- Korea has signed deals with four vaccine manufacturers to secure vaccines for 44 million people by next year. 20 million doses will be sourced each from AstraZeneca, Pfizer-BioNTech, and Moderna, and 4 million doses from Johnson & Johnson's pharma arm Janssen. Additional doses for 10 million people will be procured via the COVAX facility.
- Dr. Anthony Fauci, the United States' top infectious disease expert, has warned that the
 pandemic <u>situation will still deteriorate in the next few weeks</u>, given the holiday season.
 Infection rates during the long Christmas and New Year period may be more challenging to
 tackle for the United States, than the previous Thanksgiving holiday.
- The Serum Institute of India—the manufacturer of AstraZeneca's vaccine for developing economies—have applied for emergency use authorization in India for AstraZeneca's vaccine. This follows a similar move of Pfizer, who applied for emergency use of its vaccine in India during the weekend.



COVID Monitor

Overview of Confirmed COVID-19 Cases Data as of 7/12/2020

_	Total	Cases per 1M	New	New Cases per	New Cases		Δ% New	Total	New	Fatality	Total	Recovery	Active	Resolved cases
Economy	Cases	Population	Cases	1M Pop.	(7-day avg)1	ΔNew Cases	Cases	Deaths	Deaths	Rate (%)	Recovered	Rate (%)	Cases	(%) ²
Global	67,591,203		517,475			-16,219	0.8	1,544,533	8,477	2.3	43,515,459	64.4	22,531,212	66.7
ASEAN+3	1,558,795		12,436			-662	0.8	36,679	212	2.4	1,346,951	86.4	175,165	66.6
Plus-3	296,813		2,204		d	-568	0.7	7,597	43	2.6	253,755	85.5	35,461	88.8
ASEAN	1,261,982		10,232			-94	0.8	29,082	169	2.3	1,093,196	86.6	139,704	88.1
China	86,649	62	15	0.0	٨	_ 0	0.0	4,634	0	5.3	81,732	94.3	283	99.7
Hong Kong, China	6,975	914	78	10.2	-	-17	1.1	112	0	1.6	5,626	80.7	1,237	82.3
Japan	164,434	1,308	1,517	12.1		-530	0.9	2,299	40	1.4	136,747	83.2	25,388	84.6
Korea	38,755	744	594	11.4	<u> </u>	-21	1.6	552	3	1.4	29,650	76.5	8,553	77.9
Indonesia	581,550	2,155	5,754	21.3		-335	1.0	17,867	127	3.1	479,202	82.4	84,481	85.5
Malaysia	74,294	2,236	1,600	48.2		265	2.2	384	2	0.5	62,306	83.9	11,604	84.4
Philippines	441,399	4,011	1,565	14.2		200	0.4	8,572	18	1.9	408,702	92.6	24,125	94.5
Singapore	58,273	10,220	13	2.3	^~_	_ 8	0.0	29	0	0.0	58,168	99.8	76	99.9
Thailand	4,126	61	19	0.3		2	0.5	60	0	1.5	3,874	93.9	192	95.3
Brunei Darussalam	151	335	0	0.0	_v	_ 0	0.0	3	0	2.0	147	97.4	1	99.3
Cambodia	350	21	2	0.1	_^	, 0	0.6	0	0	0.0	307	87.7	43	87.7
Lao PDR	41	6	2	0.3		2	5.1	0	0	0.0	26	63.4	15	63.4
Myanmar	100,431	1,882	1,276	23.9	~	168	1.3	2132	22	2.1	79240	78.9	19,059	81.0
Vietnam	1,367	14	1	0.0		. 0	0.1	35	0	2.6	1,224	89.5	108	92.1
Belgium	592,615	51,456	859	74.6		-955	0.1	17,386	66	2.9	-	-	-	=
France	2,294,157	35,298	3,266	50.3		-7,756	0.1	55,170	366	2.4	-	_	-	-
Germany	1,200,006	14,462	5,456	65.8		-5,454	0.5	19,434	445	1.6	888,701	74.1	291,871	75.7
Italy	1,742,557	28,930	13,679	227.1		-5,208	0.8	60,606	528	3.5	933,132	53.5	748,819	57.0
Netherlands	573,750	33,201	16,526	956.3		9,747	3.0	9,786	99	1.7	-	-	-	-
Spain	1,702,328	36,323	17,681	377.3		17,681	1.0	46,646	394	2.7	150,376	8.8	53,521	96.9
Switzerland	354,306	40,974	9,809	1,134.4		9,809	2.8	5,495	146	1.6	279,900	79.0	68,911	80.6
United Kingdom	1,742,525	25,909	19,283	286.7		2,012	1.1	61,531	286	3.5	-	-	-	-
Brazil	6,623,911	31,337	20,371	96.4	~~~~~~~~~~~~~~~~~~~~~~~~~~~~~~~~~~~~~~	-5,992	0.3	177,317	376	2.7	5,897,526	89.0	549,068	91.7
Canada	426,572	11,281	7,724	204.3		1,419	1.8	12,796	108	3.0	344,034	80.7	69,742	83.7
Argentina	1,466,309	32,190	3,199	70.2		79	0.2	39,888	118	2.7	1,300,696	88.7	125,725	91.4
Mexico	1,182,249		6,399	50.3		-1,056	0.5		357	9.3	873,555		198,620	83.2
Peru		9,302	1,224	37.3	A 100	-1,056	0.5	110,074 36,274	43	3.7	907,654	73.9 93.2		96.9
	973,912	29,671											29,984	
United States	14,882,898	44,956	191,270	577.8		16,749	1.3	282,362	1,393	1.9	5,714,557	38.4	8,885,979	40.3
Australia	27,987	1,077	15	0.6	^ ^	. 8	0.1	908	0	3.2	25,646	91.6	1,433	94.9
India	9,703,770	7,085	26,567	19.4	-	- 8 6,414	0.1	140,958	385	1.5	9,178,946	91.6	383,866	94.9
Iran			10,827	19.4		-6,414	1.0	50,594	385 284	4.8	742,955	70.7	257,825	75.5
Russia	1,051,374 2,466,961	12,494 16,826	27,798	189.6		-734 -903	1.0	43,122	284 447	1.7	1,939,393	70.7	484,446	75.5 80.4
Saudi Arabia	358,922	10,325	27,798	6.0		903 _ 22	0.1	43,122 5,977	12	1.7	349,168	97.3	484,446 3,777	98.9
South Africa	358,922 817,878	13,695	3,313	55.5		- 22	0.1	22,249	43		745,750		49,879	93.9
SOUTH AILICG	017,878	13,695	3,313	55.5		-803	0.4	22,249	43	2.7	/45,/50	91.2	49,879	93.9

Source: Haver Analytics, sourced from Johns Hopkins University; AMRO staff calculations.

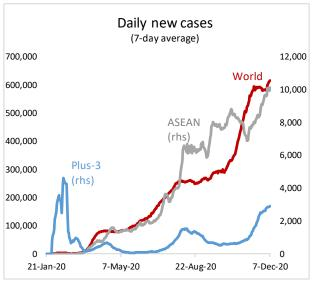
Notes: New cases since previous day. Δ% refers to percentage change since previous day. Fatality rate measured as deaths per confirmed infections.

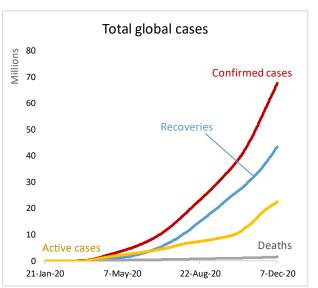
1/ Since January 31, 2020.

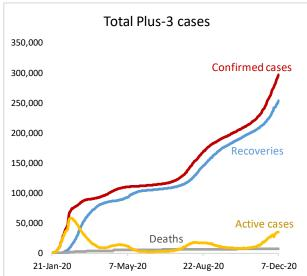
2/ Resolved cases (i.e. non-active cases) to total cases; serves as a proxy for the stage of the cycle.

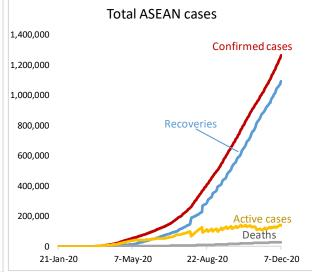


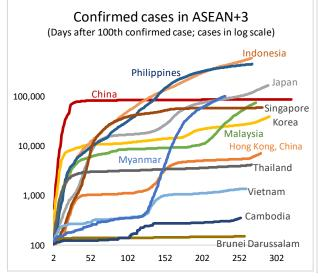
COVID Monitor

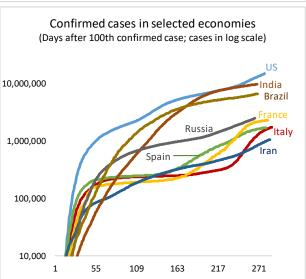












 $Source: Haver\ Analytics, sourced\ from\ Johns\ Hopkins\ University; AMRO\ staff\ calculations.$