

COVID Monitor

Friday, January 22, 2021

Global Coronavirus Cases		ASEAN+3 C	oronavirus Cases	Plus-3	Coronavirus Cas	ses	ASEAN Coronavirus Cases		
97,492,072 Total Cases	2		.367,219 otal Cases	524,889 Total Cases			1,842,330 Total Cases		
47,656,692 Recovered Cases	2,089,455 Deaths	1,987,375 Recovered Cases	52,113 Deaths	425,782 Recovered Cases		11,001 Deaths	1,561,593 Recovered Cases	41,112 Deaths	
(48.9%) 47,745,924 Active Cases (49.0%)		(84.0%) (2.2%) 327,731 Active Cases (13.8%)		(81.1%) (2.1%) 88,106 Active Cases (16.8%)			(84.8%) (2.2%) 239,625 Active Cases (13.0%)		

Statistics

- **Worldwide** confirmed cases increased by more than 630,000 yesterday, with 14,691 deaths. Total confirmed cases have now <u>surpassed 97 million</u>, with <u>more than 2 million lives lost</u>.
- <u>23,104 new cases</u> were reported across the **ASEAN+3 region** yesterday.
- **Korea** reported 344 new cases yesterday, the first time daily figures dipped below 400 in the last 2 months. New cases have been steadily declining in the last fortnight.
- Indonesia reported more than 11,000 new cases yesterday, bringing the <u>7-day average to a new high of 11,721 new cases per week</u>.
- 7-day average cases for Japan and Malaysia have doubled since Christmas and the New Year to reach 5,913 and 3,527 cases, respectively. Total deaths in each of the economies have also doubled since early-December.

News

- United States aims to inoculate 100 million people within President Biden's first 100 days in the office. Doubts have been raised over the feasibility of this goal as vaccine deployment has thus far been slower than expected.
- In a bid to curb the rapid spread of COVID-19, the **European Commission** has proposed for a <u>"dark red"</u> hot spot designation, from which only essential travel will be allowed. Borders are, however, urged to remain open to ensure uninterrupted flow of goods and travel for cross-border workers.
- China reported that a total of 15 million people have been inoculated as of January 20th. This falls short of the target of inoculating 50 million people, before the start of the Lunar New Year holidays on February 11th.
- Japan has denied media reports that vaccinations for the general population will start in May. The Government has announced that vaccination for frontliners and high-risk individuals will begin by end-February but has not provided a timeline beyond that.
- **Singapore** will mandate a COVID-19 antigen rapid test (ART) for all cargo drivers entering the island via land checkpoints starting today. Only drivers who test negative are allowed entry.



COVID Monitor

Overview of Confirmed COVID-19 Cases

Data as of 21/1/2021

Economy	Total Cases	Cases per 1M Population	New Cases	New Cases per 1M Pop.	New Cases (7-day avg) ¹	ΔNew Cases	Δ% New Cases	Total Deaths	New Deaths	Fatality Rate (%)	Total Recovered	Recovery Rate (%)	Active Cases	Resolved cases (%) ²
Global	97,492,072	ropulation	630,016	per livi rop.	(7-day avg)	-64,107	0.7	2,089,455	14,691	2.1	47,656,692	48.9	47,745,924	51.0
ASEAN+3	2,367,219		23,104			-2,136	1.0	52,113	553	2.1	1,987,375	84.0	327,731	51.0
Plus-3	524,889		5,965		1	-175	1.1	11,001	105	2.1	425,782	81.1	88,106	86.2
ASEAN	1,842,330		17,139		,~~~,	-1,961	0.9	41,112	448	2.2	1,561,593	84.8	239,625	85.7
71027111	2,0 12,000		17,100			2,502	0.5	12,222			2,502,555	00	200,020	0317
China	88,701	63	0	0.0	٨	-144	0.0	4,635	0	5.2	82,471	93.0	1,595	98.2
Hong Kong, China	9,797	1,283	0	0.0	ببالب	-77	0.0	166	0	1.7	8,865	90.5	766	92.2
Japan	352,129	2,800	5,621	44.7		102	1.6	4,872	93	1.4	273,031	77.5	74,226	78.9
Korea	74,262	1,427	344	6.6	<u> </u>	-56	0.5	1,328	12	1.8	61,415	82.7	11,519	84.5
Indonesia.	054.654	2.526	11 702	42.4	,	0.05	1.2	27.202	246	2.0	772 700	04.2	454.650	04.4
Indonesia	951,651	3,526	11,703	43.4 95.4		-865	1.2	27,203 642	346 12	2.9 0.4	772,790	81.2	151,658	84.1 75.8
Malaysia	172,549	5,194	3,170			-838	1.9			-	130,152	75.4	41,755	
Philippines	507,717	4,614	1,778	16.2		-77 -2	0.4	10,116	74 0	2.0 0.0	467,475	92.1	30,126	94.1
Singapore	59,235 12,795	10,388 188	38 0	6.7 0.0	~	-2 -142	0.1	29 71	0	0.6	58,959	99.5	247 2,500	99.6 80.5
Thailand	12,795	100	U	0.0		-142	0.0	/1	U	0.0	10,224	79.9	2,300	80.5
Brunei Darussalam	174	386	0	0.0	۸	0	0.0	3	0	1.7	169	97.1	2	98.9
Cambodia	456	27	3	0.2	1 44 4	-2	0.7	0	0	0.0	399	87.5	57	87.5
Lao PDR	41	6	0	0.0		0	0.0	0	0	0.0	41	100.0	0	100.0
Myanmar	136,166	2,551	445	8.3		-33	0.3	3013	16	2.2	119973	88.1	13,180	90.3
Vietnam	1,546	16	2	0.0	سلسد	-2	0.1	35	0	2.3	1,411	91.3	100	93.5
Belgium	686,827	59,636	2,571	223.2	<u>`</u>	-435	0.4	20,620	48	3.0	-	-	-	-
France	2,979,915	45,849	22,368	344.2		-4,129	0.8	71,619	346	2.4	-		-	
Germany	2,108,895	25,415	8,277	99.8	^	-20,726	0.4	50,876	866	2.4	1,797,648	85.2	260,371	87.7
Italy	2,428,221	40,314	14,055	233.3	^	487	0.6	84,202	521	3.5	1,827,451	75.3	516,568	78.7
Netherlands	945,948	54,739	18,838	1,090.1	^	13,308	2.0	13,439	191	1.4	-		-	
Spain	2,456,675	52,419	44,357	946.5	~	2,781	1.8	55,041	404	2.2	150,376	6.1	53,521	97.8
Switzerland	507,123	58,647	2,205	255.0		-522	0.4	8,971	47	1.8	317,600	62.6	180,552	64.4
United Kingdom	3,553,773	52,840	48,019	714.0		9,114	1.4	94,765	1,475	2.7	-	-	-	-
Brazil	8,697,368	41,146	59,119	279.7	turn	-5,266	0.7	214,147	1,316	2.5	7,673,092	88.2	810,129	90.7
Canada	736,441	19,475	6,111	161.6		410	0.8	18,510	94	2.5	652,246	88.6	65,685	91.1
Argentina	1,843,077	40,462	11,396	250.2		-716	0.6	46,355	139	2.5	1,625,755	88.2	170,967	90.7
Mexico	1,688,944	13,289	0	0.0		-20,548	0.0	144,371	0	8.5	1,264,780	74.9	279,793	83.4
Peru	1,073,214	32,696	0	0.0		-12,647	0.0	39,044	0	3.6	993,509	92.6	40,661	96.2
United States	24,528,992	74,094	193,177	583.5		5,892	0.8	408,216	4,086	1.7	-	-	-	-
	,,.,-					-,		, -	,					
Australia	28,755	1,107	6	0.2	$\overline{}$	-3	0.0	909	0	3.2	25,961	90.3	1,885	93.4
India	10,625,424	7,758	14,541	10.6		-703	0.1	153,030	161	1.4	10,283,702	96.8	188,692	98.2
Iran	1,354,520	16,097	6,204	73.7		22	0.5	57,150	93	4.2	1,144,549	84.5	152,821	88.7
Russia	3,616,680	24,667	21,544	146.9		738	0.6	66,810	596	1.8	3,021,861	83.6	528,009	85.4
Saudi Arabia	365,775	10,522	212	6.1		-26	0.1	6,342	4	1.7	357,337	97.7	2,096	99.4
South Africa	1,380,807	23,121	11,381	190.6	^	-1,329	0.8	39,501	647	2.9	1,183,443	85.7	157,863	88.6

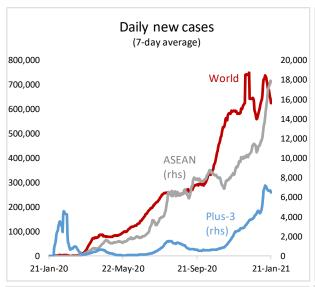
Source: Haver Analytics, sourced from Johns Hopkins University; AMRO staff calculations.

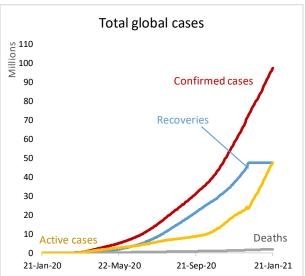
Notes: New cases since previous day. Δ % refers to percentage change since previous day. Fatality rate measured as deaths per confirmed infections.

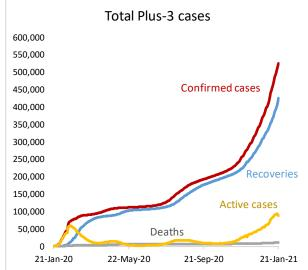
^{2/} Resolved cases (i.e. non-active cases) to total cases; serves as a proxy for the stage of the cycle.

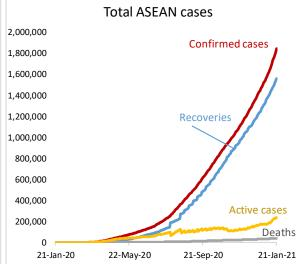


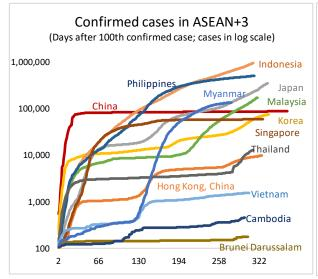
COVID Monitor

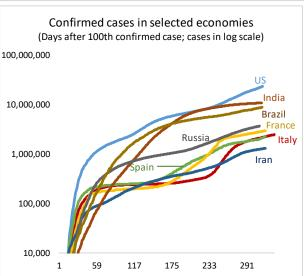












 $Source: Haver\ Analytics, sourced\ from\ Johns\ Hopkins\ University; AMRO\ staff\ calculations.$