

COVID Monitor

Tuesday, January 05, 2021

Global (Coronavirus Cases	ASEAN+3 Coronavi	rus Cases	Plus-3 Co	ronavirus Cases	ASEAN Coronavirus Cases		
8	35,672,034 Total Cases	1,978,20 Total Case			09,804 otal Cases	1,568,396 Total Cases		
47,656,692 Recovered Cases	1,853,334 Deaths	1,697,453 Recovered Cases	44,817 Deaths	336,859 Recovered Cases	9,266 Deaths	1,360,594 Recovered Cases	35,551 Deaths	
	(2.2%) 86,162,008 Active Cases (42.2%)	(85.8%) (2.3%) 235,930 Active Cases (11.9%)		Ac	(2.3%) 53,679 tive Cases (15.5%)	(86.8%) (2.3%) 172,251 Active Cases (11.0%)		

Statistics

- <u>14,725 new cases</u> were reported across the **ASEAN+3 region** yesterday, the lowest increase in one week
- **Japan** reported 3,332 new cases—the seventh straight day with daily tallies above 3,000.
- Cases in **Thailand** remain elevated with <u>527 newly confirmed infections</u>, including 439 in a cluster of migrant workers.

News

- To stop a new COVID-19 variant from spreading further, a <u>full lockdown has been announce</u>d in the **United Kingdom**. It will take effect tomorrow and last until at least February 15.
- **Japan** has announced that the <u>Pfizer/BioNTech vaccine will be available domestically from late February onwards.</u>
- Amid record high levels of infections, residents in the Tokyo Metro area will be asked to refrain from non-urgent, non-essential outings after 8pm. Restaurants will have to close by 8pm from Friday until at least end-January.
- Hong Kong will extend its current social distancing measures until January 20, including banning gatherings of more than two people in public and banning restaurant dining after 6pm. Schools will remain closed until after the Lunar New Year holiday mid-February.



COVID Monitor

Overview of Confirmed COVID-19 Cases Data as of 4/1/2021

Economy	Total Cases	Cases per 1M Population	New Cases	New Cases per 1M Pop.	New Cases (7-day avg) ¹	ΔNew Cases	Δ% New Cases	Total Deaths	New Deaths	Fatality Rate (%)	Total Recovered	Recovery Rate (%)	Active Cases	Resolved cases (%) ²
Global	85,672,034	ropulation	549,954	IW FOD.	(7-uay avg)	14,778	0.6	1,853,334	10,199	2.2	47,656,692	55.6	36,162,008	57.8
ASEAN+3	1,978,200		14,725			-574	0.7	44,817	278	2.2	1,697,453	85.8	235,930	57.7
Plus-3	409,804		4,133		4	-157	1.0	9,266	72	2.3	336,859	82.2	63,679	88.1
ASEAN	1,568,396		10,592			-417	0.7	35,551	206	2.3	1,360,594	86.8	172,251	87.5
ASEAN	1,500,550		10,332			417	0.7	33,331	200	2.3	1,300,334	00.0	172,231	07.5
China	87,183	62	33	0.0	٨	. 0	0.0	4,634	0	5.3	82,112	94.2	437	99.5
Hong Kong, China	9,017	1,181	53	6.9	-	12	0.6	153	3	1.7	8,055	89.3	809	91.0
Japan	248,625	1,977	3,332	26.5		136	1.4	3,472	43	1.4	200,520	80.7	44,633	82.0
Korea	64,979	1,248	715	13.7		-305	1.1	1,007	26	1.5	46,172	71.1	17,800	72.6
Indonesia	772,103	2,861	6,753	25.0		-124	0.9	22,911	177	3.0	639,103	82.8	110,089	85.7
Malaysia	120,818	3,637	1,741	52.4		37	1.5	501	7	0.4	98,228	81.3	22,089	81.7
Philippines	478,761	4,351	954	8.7		63	0.2	9,263	6	1.9	448,279	93.6	21,219	95.6
Singapore	58,721	10,298	24	4.2		-11	0.0	29	0	0.0	58,497	99.6	195	99.7
Thailand	8,966	132	527	7.7	/	-218	6.2	65	0	0.7	4,397	49.0	4,504	49.8
Brunei Darussalam	172	381	0	0.0	٨	-15	0.0	3	0	1.7	149	86.6	20	88.4
Cambodia	382	23	0	0.0	A	, -1	0.0	0	0	0.0	362	94.8	20	94.8
Lao PDR	41	6	0	0.0		. 0	0.0	0	0	0.0	40	97.6	1	97.6
Myanmar	126,935	2,378	590	11.1		-139	0.5	2744	16	2.2	110200	86.8	13,991	89.0
Vietnam	1.497	16	3	0.0	1	9	0.2	35	0	2.3	1,339	89.4	123	91.8
Victioni	2,137	10		0.0			U.E	- 33		2.3	1,555	03.1	11.0	31.0
Belgium	650,887	56,515	876	76.1		. 34	0.1	19,750	49	3.0	-	-	-	-
France	2,655,915	40,864	4,022	61.9		-8,467	0.2	65,049	378	2.4	-	-	-	-
Germany	1,796,216	21,647	12,320	148.5	^	1,964	0.7	35,748	957	2.0	1,445,442	80.5	315,026	82.5
Italy	2,166,244	35,964	10,798	179.3	^	-3,447	0.5	75,680	348	3.5	1,520,106	70.2	570,458	73.7
Netherlands	839,316	48,569	18,153	1,050.5		10,755	2.2	11,770	158	1.4	-	-	-	
Spain	1,958,844	41,797	30,579	652.5	^	30,579	1.6	51,078	241	2.6	150,376	7.7	53,521	97.3
Switzerland	461,961	53,424	9,665	1,117.7	^	9,665	2.1	7,918	171	1.7	317,600	68.8	136,443	70.5
United Kingdom	2,721,622	40,467	66,843	993.9		11,853	2.5	75,547	523	2.8	-	-	-	-
					-0 4									
Brazil	7,753,752	36,682	20,006	94.6		2,665	0.3	196,561	543	2.5	6,950,045	89.6	607,146	92.2
Canada	616,134	16,294	10,058	266.0		-6,083	1.7	16,098	218	2.6	523,448	85.0	76,588	87.6
Argentina	1,648,940	36,200	8,222	180.5		2,338	0.5	43,634	152	2.6	1,458,083	88.4	147,223	91.1
Mexico	1,455,219	11,450	6,464	50.9		1,253	0.4	127,757	544	8.8	1,105,834	76.0	221,628	84.8
Peru	1,019,475	31,059	1,376	41.9		-1,586	0.1	37,830	57	3.7	958,682	94.0	22,963	97.7
United States	20,728,814	62,615	179,810	543.1		-28,835	0.9	351,780	1,892	1.7	-	-	-	-
Australia	28,517	1,098	13	0.5	^ ^	7	0.0	909	0	3.2	25,786	90.4	1,822	93.6
India	28,517 10,356,844	7,562	16,375	12.0		/ 129	0.0	149,850	201	1.4	9,975,958	96.3	231,036	93.6
Iran	1,249,507	14,849	6,073	72.2		113	0.2	55,650	110	4.5	1,020,737		173,120	86.1
Russia	1,249,507 3,226,758	22,008	6,073 23,015	157.0		-830	0.5	58,203	473	1.8	2,612,934	81.7 81.0	173,120 555,621	86.1 82.8
Saudi Arabia	363,155	10,446	25,015	2.7	~~	-650	0.7	6,256	10	1.8	354,609	97.6	2,290	99.4
	1,113,349	18,643	12,601	211.0		742	1.1	30,011	434	2.7	911,573	81.9	2,290 171,765	84.6
South Africa	1,113,349	18,043	12,001	211.0	$\underline{}$	742	1.1	50,011	434	2.7	911,573	81.9	1/1,/05	84.6

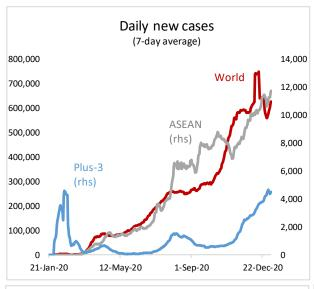
Source: Haver Analytics, sourced from Johns Hopkins University; AMRO staff calculations.

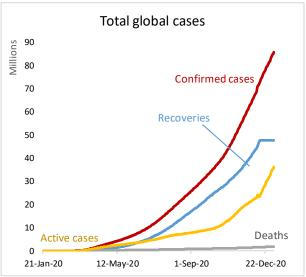
Notes: New cases since previous day. \(\Delta \) we refers to percentage change since previous day. Fatality rate measured as deaths per confirmed infections. 1/ Since January 31, 2020.

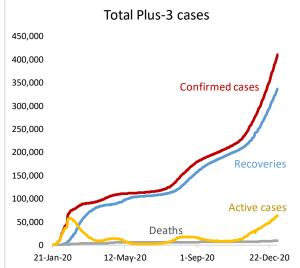
2/ Resolved cases (i.e. non-active cases) to total cases; serves as a proxy for the stage of the cycle.

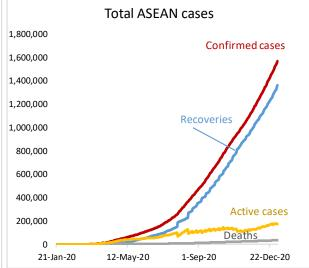


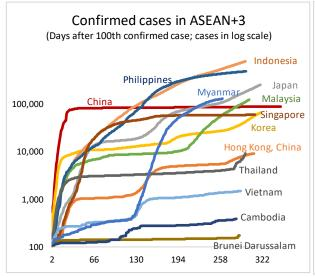
COVID Monitor

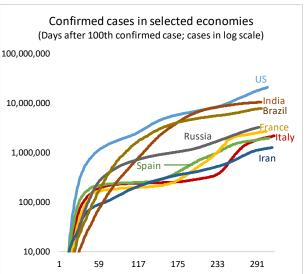












Source: Haver Analytics, sourced from Johns Hopkins University; AMRO staff calculations.