

### **COVID Monitor**

Tuesday, January 19, 2021

| Global Coronavir                               | us Cases            | ASEAN+3 Coro                 | navirus Cases    | Plus-3                                     | Coronavirus Cases |              | ASEAN Coronavirus Cases                       |                  |  |
|--|---------------------|------------------------------|------------------|--|-------------------|--------------|---|------------------|--|
| 95,555,5<br>Total Cas                          |                     | 2,297<br>Total               | •                | 506,838<br>Total Cases                     |                   |              | 1,790,202<br>Total Cases                      |                  |  |
| 47,656,692<br>Recovered Cases                  | 2,040,085<br>Deaths | 1,926,008<br>Recovered Cases | 50,353<br>Deaths | 403,316<br>Recovered Cases                 |                   | ,447<br>aths | 1,522,692<br>Recovered Cases                  | 39,906<br>Deaths |  |
| (49.9%) (2.1%) 45,858,756 Active Cases (48.0%) |                     | (83.8%) 320, Active (14.     | Cases            | (79.6%) (2.1%) 93,075 Active Cases (18.4%) |                   |              | (85.1%) (2.2%)  227,604  Active Cases (12.7%) |                  |  |

### **Statistics**

- **Worldwide** confirmed cases increased by more than half a million yesterday, the <u>lowest increase</u> <u>in 3 weeks</u>. There were more than 9,000 new deaths globally yesterday.
- **Spain** reported more than 84,000 cases yesterday, the highest the country has ever seen since the start of the pandemic. 2.3 million people have now been infected, with 53,769 deaths.
- <u>20,718 new cases</u> were reported across the **ASEAN+3 region** yesterday. **Indonesia, Japan, Malaysia and Philippines** accounted for <u>94% of these cases</u>.
- Indonesia reported the <u>highest number of weekly cases yesterday</u>, with an average of 11,471 cases in the last 7 days. 295 deaths were also reported yesterday, the third highest death toll the country has registered to-date.
- Hong Kong reported 107 new cases yesterday, the <u>first three-digit increase since December 19<sup>th</sup></u>,
   2020. Total confirmed cases stand at 9,664 with 163 deaths.

### News

- **Spain** has created a <u>vaccination registry</u> that will <u>include those who were offered but refused to be vaccinated</u> against COVID-19. The registry could potentially be shared within Europe.
- **Brazil** started its nationwide vaccination program yesterday. The vaccination roll-out is complicated by a strained healthcare system and two new virus variants, with at least one that has been found to be more contagious.
- **Japan** has warned of a <u>potential community spread of the UK COVID-19 variant</u>. 3 people with no travel history to the UK have been infected.
- Korea is set to start inoculation its residents by late February once the first batch of vaccine from COVAX arrives. Herd immunity is expected to be achieved by September, 2 months earlier than previous projection.
- Philippines has <u>allowed Sinovac to hold vaccine trials in the country</u>. Separately, the Philippine Food and Drug Administration is waiting for Sinovac to submit documents on late-stage trials before processing its separate application for emergency use.



# **COVID Monitor**

### Overview of Confirmed COVID-19 Cases

Data as of 18/1/2021

| Facenamy          | Total      | Cases per 1M | New     | New Cases   | New Cases                | ΔNew Cases  | Δ% New | Total     | New    | Fatality | Total      | Recovery | Active     | Resolved               |
|-------------------|------------|--------------|---------|-------------|--------------------------|-------------|--------|-----------|--------|----------|------------|----------|------------|------------------------|
| Economy           | Cases      | Population   | Cases   | per 1M Pop. | (7-day avg) <sup>1</sup> | Tivem Cases | Cases  | Deaths    | Deaths | Rate (%) | Recovered  | Rate (%) | Cases      | cases (%) <sup>2</sup> |
| Global            | 95,555,533 |              | 509,899 |             | ^                        | -40,332     | 0.5    | 2,040,085 | 9,254  | 2.1      | 47,656,692 | 49.9     | 45,858,756 | 52.0                   |
| ASEAN+3           | 2,297,040  |              | 20,718  |             |                          | -2,968      | 0.9    | 50,353    | 412    | 2.2      | 1,926,008  | 83.8     | 320,679    | 52.0                   |
| Plus-3            | 506,838    |              | 5,501   |             | <b>ئے۔۔۔</b>             | -825        | 1.1    | 10,447    | 81     | 2.1      | 403,316    | 79.6     | 93,075     | 86.0                   |
| ASEAN             | 1,790,202  |              | 15,217  |             |                          | -2,143      | 0.9    | 39,906    | 331    | 2.2      | 1,522,692  | 85.1     | 227,604    | 85.5                   |
|                   |            |              |         |             |                          |             |        |           |        |          |            |          |            |                        |
| China             | 88,454     | 63           | 118     | 0.1         | ٨                        | 9           | 0.1    | 4,635     | 0      | 5.2      | 82,431     | 93.2     | 1,388      | 98.4                   |
| Hong Kong, China  | 9,664      | 1,266        | 107     | 14.0        | \                        | 52          | 1.1    | 163       | 1      | 1.7      | 8,786      | 90.9     | 715        | 92.6                   |
| Japan             | 335,605    | 2,669        | 4,890   | 38.9        |                          | -883        | 1.5    | 4,366     | 61     | 1.3      | 252,631    | 75.3     | 78,608     | 76.6                   |
| Korea             | 73,115     | 1,405        | 386     | 7.4         | _∧∧^\                    | -3          | 0.5    | 1,283     | 19     | 1.8      | 59,468     | 81.3     | 12,364     | 83.1                   |
|                   |            |              |         |             | ,                        |             |        |           |        |          |            |          |            |                        |
| Indonesia         | 917,015    | 3,398        | 9,086   | 33.7        |                          | -2,201      | 1.0    | 26,282    | 295    | 2.9      | 745,935    | 81.3     | 144,798    | 84.2                   |
| Malaysia          | 161,740    | 4,869        | 3,306   | 99.5        |                          | -33         | 2.1    | 605       | 4      | 0.4      | 122,344    | 75.6     | 38,791     | 76.0                   |
| Philippines       | 502,736    | 4,569        | 2,159   | 19.6        |                          | 273         | 0.4    | 9,909     | 14     | 2.0      | 465,991    | 92.7     | 26,836     | 94.7                   |
| Singapore         | 59,127     | 10,370       | 14      | 2.5         | ^                        | -16         | 0.0    | 29        | 0      | 0.0      | 58,868     | 99.6     | 230        | 99.6                   |
| Thailand          | 12,594     | 185          | 171     | 2.5         | ^                        | -198        | 1.4    | 70        | 0      | 0.6      | 9,356      | 74.3     | 3,168      | 74.8                   |
| 2 12 1            |            | 205          |         |             |                          |             | 0.0    |           |        |          | 150        | 07.4     |            | 00.0                   |
| Brunei Darussalam | 174        | 386          | 0       | 0.0         |                          | 0           | 0.0    | 3         | 0      | 1.7      | 169        | 97.1     | 2          | 98.9                   |
| Cambodia          | 441        | 26           | 2       | 0.1         |                          | 2           | 0.5    | 0         | 0      | 0.0      | 386        | 87.5     | 55         | 87.5                   |
| Lao PDR           | 41         | 6            | 0       | 0.0         | _/\                      | 0           | 0.0    | 0         | 0      | 0.0      | 41         | 100.0    | 0          | 100.0                  |
| Myanmar           | 134,795    | 2,525        | 477     | 8.9         |                          | 28          | 0.4    | 2973      | 18     | 2.2      | 118200     | 87.7     | 13,622     | 89.9                   |
| Vietnam           | 1,539      | 16           | 2       | 0.0         | مسالسم                   | 2           | 0.1    | 35        | 0      | 2.3      | 1,402      | 91.1     | 102        | 93.4                   |
| Belgium           | 679,771    | 59,023       | 932     | 80.9        | ٨                        | -698        | 0.1    | 20,472    | 37     | 3.0      | _          |          |            |                        |
| France            | 2,907,711  | 44,738       | 3,736   | 57.5        |                          | -33,470     | 0.1    | 70,309    | 403    | 2.4      | _          |          |            | _                      |
| Germany           | 2,059,382  | 24,819       | 9,253   | 111.5       |                          | -2,231      | 0.5    | 47,263    | 362    | 2.4      | 1,713,196  | 83.2     | 298,923    | 85.5                   |
| Italy             | 2,390,102  | 39,681       | 8,825   | 146.5       |                          | -3,719      | 0.4    | 82.554    | 377    | 3.5      | 1,760,489  | 73.7     | 547,059    | 77.1                   |
| Netherlands       | 930,147    | 53,825       | 17,593  | 1,018.1     |                          | 11,995      | 1.9    | 13,157    | 151    | 1.4      | 1,700,405  | 75.7     | 547,033    | 77.1                   |
| Spain             | 2,336,451  | 49,854       | 84,287  | 1,798.5     |                          | 84,287      | 3.7    | 53,769    | 455    | 2.3      | 150,376    | 6.4      | 53,521     | 97.7                   |
| Switzerland       | 499,931    | 57,816       | 4,703   | 543.9       |                          | 4,703       | 0.9    | 8,792     | 110    | 1.8      | 317,600    | 63.5     | 173,539    | 65.3                   |
| United Kingdom    | 3,443,350  | 51,198       | 47,391  | 704.6       |                          | 8,793       | 1.4    | 90,031    | 770    | 2.6      | -          | -        | -          | - 05.5                 |
| omica imgaom      | 3, 1.3,330 | 31,130       | 17,551  | 70110       |                          | 0,733       | 2      | 30,031    |        | 2.0      |            |          |            |                        |
| Brazil            | 8,511,770  | 40,268       | 23,671  | 112.0       |                          | -9,369      | 0.3    | 210,299   | 452    | 2.5      | 7,560,460  | 88.8     | 741,011    | 91.3                   |
| Canada            | 719,601    | 19,030       | 6,420   | 169.8       |                          | 136         | 0.9    | 18,130    | 106    | 2.5      | 629,547    | 87.5     | 71,924     | 90.0                   |
| Argentina         | 1,807,428  | 39,679       | 8,185   | 179.7       |                          | 921         | 0.5    | 45,832    | 425    | 2.5      | 1,594,768  | 88.2     | 166,828    | 90.8                   |
| Mexico            | 1,649,502  | 12,979       | 8,074   | 63.5        |                          | -3,096      | 0.5    | 141,248   | 544    | 8.6      | 1,237,321  | 75.0     | 270,933    | 83.6                   |
| Peru              | 1,060,567  | 32,311       | 0       | 0.0         |                          | -4,544      | 0.0    | 38,770    | 0      | 3.7      | 984,726    | 92.8     | 37,071     | 96.5                   |
| United States     | 23,976,856 | 72,426       | 140,731 | 425.1       |                          | -32,830     | 0.6    | 397,127   | 1,407  | 1.7      | -          | -        | -          | -                      |
|                   |            |              | •       |             |                          | ,           |        | ,         | ,      |          |            |          |            |                        |
| Australia         | 28,731     | 1,106        | 10      | 0.4         | $\overline{}$            | -3          | 0.0    | 909       | 0      | 3.2      | 25,931     | 90.3     | 1,891      | 93.4                   |
| India             | 10,581,823 | 7,726        | 10,050  | 7.3         |                          | -3,738      | 0.1    | 152,556   | 137    | 1.4      | 10,228,753 | 96.7     | 200,514    | 98.1                   |
| Iran              | 1,336,217  | 15,879       | 5,806   | 69.0        |                          | -210        | 0.4    | 56,886    | 83     | 4.3      | 1,125,499  | 84.2     | 153,832    | 88.5                   |
| Russia            | 3,552,888  | 24,232       | 22,509  | 153.5       | _~-~                     | -669        | 0.6    | 65,059    | 458    | 1.8      | 2,947,479  | 83.0     | 540,350    | 84.8                   |
| Saudi Arabia      | 365,099    | 10,502       | 170     | 4.9         |                          | -6          | 0.0    | 6,329     | 6      | 1.7      | 356,848    | 97.7     | 1,922      | 99.5                   |
| South Africa      | 1,346,936  | 22,554       | 9,010   | 150.9       | ^_                       | -3,257      | 0.7    | 37,449    | 344    | 2.8      | 1,117,452  | 83.0     | 192,035    | 85.7                   |

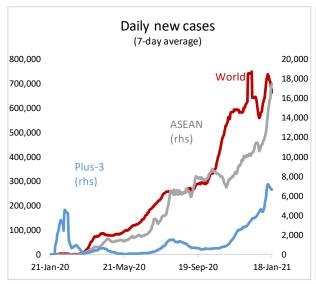
Source: Haver Analytics, sourced from Johns Hopkins University; AMRO staff calculations.

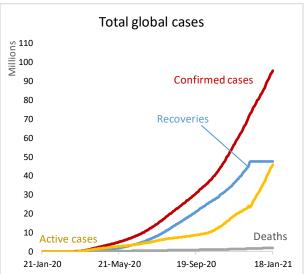
Notes: New cases since previous day. \( \Delta \) % refers to percentage change since previous day. Fatality rate measured as deaths per confirmed infections. 1/ Since January 31, 2020.

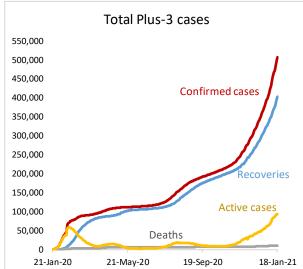
2/ Resolved cases (i.e. non-active cases) to total cases; serves as a proxy for the stage of the cycle.

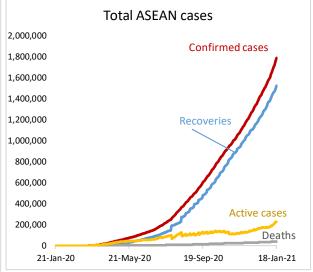


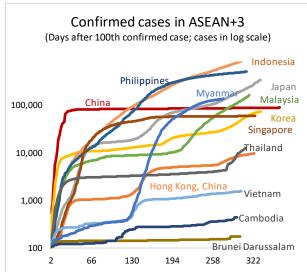
## **COVID Monitor**

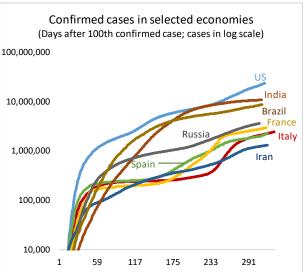












Source: Haver Analytics, sourced from Johns Hopkins University; AMRO staff calculations.