

COVID Monitor

Thursday, January 14, 2021

Global Cor	onavirus Cases	ASEAN+3 Coro	navirus Cases	Plus-3	Coronavirus Cas	es	ASEAN Coronavirus Cases		
	348,199 tal Cases	2,173 Total	1,740 Cases	472,097 Total Cases			1,699,643 Total Cases		
47,656,692 Recovered Cases	1,978,614 Deaths	1,832,401 Recovered Cases	48,299 Deaths	375,596 Recovered Cases		10,050 Deaths	1,456,805 Recovered Cases	38,249 Deaths	
(51.6%)	(2.1%)	(84.4%)	(2.2%)	(79.6%)		(2.1%)	(85.7%)	(2.3%)	
42,	712,892	291,	,040	86,451			204,589		
	ive Cases		Cases	Active Cases			Active Cases		
	(46.3%)	(13.	4%)	(18.3%)			(12.0%)		

Statistics

- **Worldwide** confirmed cases rose by more than 752,000, the highest increase since Saturday. 16,260 new deaths were also recorded, the <u>second highest since the start of the pandemic</u>.
- <u>22,795 new cases</u> were reported across the **ASEAN+3 region** yesterday.
- **United Kingdom** reported 1,707 new deaths yesterday, the second highest in the country since the onset of the pandemic. More than 3.2 million people have now been infected.
- Indonesia reported the <u>highest number of new cases and death toll</u> in the economy since the start of the pandemic. Cases increased by 11,278 and 306 new deaths were recorded yesterday.
- **Japan** saw <u>97 deaths yesterday, the highest increase for the economy</u> since the start of the pandemic. New cases remained elevated with 5,819 new infections reported.
- New cases continue to trend downwards in Korea and Myanmar, which reported 516 and 523 new cases yesterday, down from last week's peak of 868 and 711 daily cases, respectively.

News

- Australian scientists called for a pause in the roll-out of the AstraZeneca vaccine, questioning the
 efficacy of the vaccine. AstraZeneca vaccine has 62 percent efficacy rate compared to 90 percent
 for the Pfizer-BioNtech vaccine.
- New Zealand will allow 1,000 international students to return beginning April, more than a year after the country has closed its borders. Priority will be given to graduating students.
- Philippines has <u>authorised the emergency use of the Pfizer-BioNTech vaccine</u>.
- **Thailand** is introducing <u>six golf courses</u> as <u>state quarantine centres</u> for foreign tourists in its effort to gradually reopen the tourism industry.
- Malaysia expects the <u>infection curve to flatten in 12 weeks</u>. The two-week Movement Control Order may be extended if necessary.
- Indonesia has introduced new mobility restrictions to limit public activity in Java and Bali. Essential sectors are allowed to operate, while schools remain closed and companies are to limit working capacity to 25 percent. The order will run from January 11th to January 25th.



COVID Monitor

Overview of Confirmed COVID-19 Cases

Data as of 13/1/2021

	Total	Cases per 1M	New	New Cases	New Cases		Δ% New	Total	New	Fatality	Total	Recovery	Active	Resolved
Economy	Cases	Population	Cases	per 1M Pop.	(7-day avg) ¹	ΔNew Cases	Cases	Deaths	Deaths	Rate (%)	Recovered	Rate (%)	Cases	cases (%) ²
Global	92,348,199		752,974	por Emiropi		57,650	0.8	1,978,614	16,260	2.1	47,656,692	51.6	42,712,892	53.7
ASEAN+3	2,171,740		22,795			1,869	1.1	48,299	588	2.2	1,832,401	84.4	291,040	53.7
Plus-3	472,097		6,515		4	1,204	1.4	10,050	109	2.1	375,596	79.6	86,451	86.6
ASEAN	1,699,643		16,280		,	665	1.0	38,249	479	2.3	1,456,805	85.7	204,589	86.1
ASEAN	1,055,045		10,200			003	1.0	30,243	473	2.3	1,430,003	03.7	204,505	50.1
China	87,844	63	138	0.1	1	_ 23	0.2	4,635	1	5.3	82,323	93.7	886	99.0
Hong Kong, China	9,385	1,229	42	5.5	-	-18	0.4	161	1	1.7	8,584	91.5	640	93.2
Japan	304,140	2,418	5,819	46.3		1,244	2.0	4,059	97	1.3	228,917	75.3	71,164	76.6
Korea	70,728	1,359	516	9.9		-45	0.7	1,195	10	1.7	55,772	78.9	13,761	80.5
Indonesia	858,043	3,180	11,278	41.8		1,231	1.3	24,951	306	2.9	703,464	82.0	129,628	84.9
Malaysia	144,518	4,350	2,985	89.9		-324	2.1	563	4	0.4	111,578	77.2	32,377	77.6
Philippines	492,700	4,477	1,442	13.1		-80	0.3	9,699	145	2.0	458,523	93.1	24,478	95.0
Singapore	58,984	10,344	38	6.7	^	_ 21	0.1	29	0	0.0	58,722	99.6	233	99.6
Thailand	10,991	162	0	0.0	_~	-157	0.0	67	0	0.6	6,943	63.2	3,981	63.8
Brunei Darussalam	174	386	0	0.0	_ <u>`</u>	1	0.0	3	0	1.7	168	96.6	3	98.3
Cambodia	411	25	13	0.8		7	3.3	0	0	0.0	377	91.7	34	91.7
Lao PDR	41	6	0	0.0		. 0	0.0	0	0	0.0	40	97.6	1	97.6
Myanmar	132,260	2,478	523	9.8		-28	0.4	2902	24	2.2	115621	87.4	13,737	89.6
Vietnam	1,521	16	1	0.0	\	-4	0.1	35	0	2.3	1,369	90.0	117	92.3
Belgium	670,249	58,196	2,927	254.1	^	828	0.4	20,250	56	3.0	-	-	-	-
France	2,824,473	43,457	23,703	364.7		., .50	0.8	68,660	229	2.4	-	-	-	-
Germany	1,993,892	24,029	25,566	308.1	_~	-1,644	1.3	44,096	1,207	2.2	1,640,682	82.3	309,114	84.5
Italy	2,319,036	38,501	15,773	261.9		1,531	0.7	80,326	507	3.5	1,673,936	72.2	564,774	75.6
Netherlands	901,740	52,181	18,605	1,076.6	^	13,733	2.1	12,786	223	1.4	-	-	-	
Spain	2,176,089	46,432	38,869	829.4	^	13,431	1.8	52,878	195	2.4	150,376	6.9	53,521	97.5
Switzerland	490,358	56,708	3,001	347.1	^	150	0.6	8,521	51	1.7	317,600	64.8	164,237	66.5
United Kingdom	3,220,953	47,892	56,902	846.1		11,369	1.8	84,910	1,707	2.6	-	-	-	-
Brazil	8,256,536	39,061	60,899	288.1		-3,126	0.7	205,964	1,274	2.5	7,347,080	89.0	703,492	91.5
Canada	686,211	18,147	7,139	188.8		998	1.1	17,404	149	2.5	591,131	86.1	77,676	88.7
Argentina	1,757,429	38,582	12,725	279.4		-1,058	0.7	44,983	135	2.6	1,536,423	87.4	176,023	90.0
Mexico	1,571,901	12,368	15,873	124.9		1,478	1.0	136,917	1,235	8.7	1,176,658	74.9	258,326	83.6
Peru	1,040,231	31,691	2,881	87.8		715	0.3	38,399	64	3.7	971,000	93.3	30,832	97.0
United States	22,977,518	69,408	233,558	705.5		10,220	1.0	382,844	3,969	1.7	-	-	-	-
Australia	28,660	1,103	10	0.4		-6	0.0	909	0	3.2	25,875	90.3	1,876	93.5
India	10,512,093	7,676	16,946	12.4	\sim	- ⁻⁰ - 978	0.0	909 151,727	198	1.4	10,146,763	96.5	213,603	98.0
	1,305,339		,	75.1		-91	0.2		198 97				,	
Iran		15,512	6,317					56,457		4.3	1,094,388	83.8	154,494	88.2
Russia	3,434,934	23,428	22,544	153.8 5.0		-113 28	0.7	62,463	555 4	1.8	2,824,240	82.2	548,231	84.0
Saudi Arabia	364,271	10,478	175				0.0	6,304		1.7	356,013	97.7	1,954	99.5
South Africa	1,278,303	21,405	18,555	310.7	-	5,450	1.5	35,140	806	2.7	1,030,930	80.6	212,233	83.4

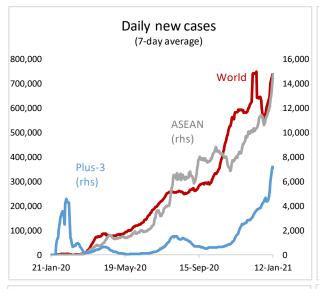
 ${\tt Source: Haver\ Analytics, sourced\ from\ Johns\ Hopkins\ University; AMRO\ staff\ calculations.}$

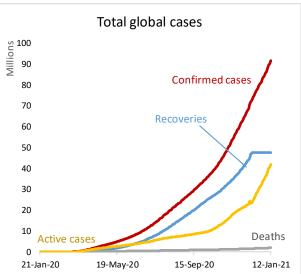
Notes: New cases since previous day. $\Delta\%$ refers to percentage change since previous day. Fatality rate measured as deaths per confirmed infections. 1/ Since January 31, 2020.

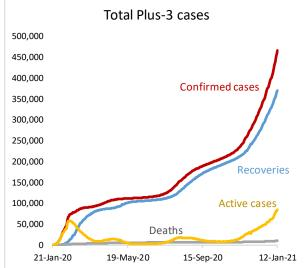
^{2/} Resolved cases (i.e. non-active cases) to total cases; serves as a proxy for the stage of the cycle.

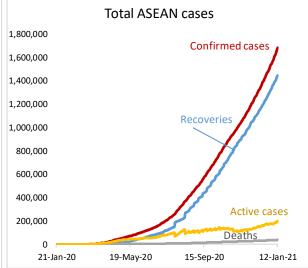


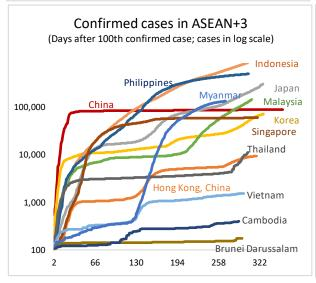
COVID Monitor

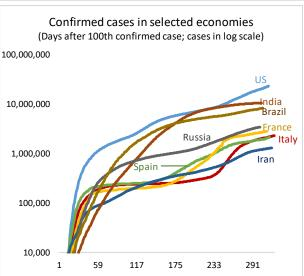












Source: Haver Analytics, sourced from Johns Hopkins University; AMRO staff calculations.