

### **COVID Monitor**

#### Wednesday, January 06, 2021

Global	Coronavirus Cases	ASEAN+3 Corona	virus Cases	Plus-3	Coronavirus Cases	ASEA	ASEAN Coronavirus Cases			
	86,405,927 Total Cases	1,995,5 Total Ca			415,653 Total Cases		1,579,850 Total Cases			
47,656,692 Recovered Cases	1,868,768 Deaths	1,709,720 Recovered Cases	45,200 Deaths	340,520 Recovered Cases	9,362 Death:	11 ' '	35,838 Deaths			
(55.2%)	(2.2%)	(85.7%)	(2.3%)	(81.9%)	(2.3%)	(86.7%)	(2.3%)			
	36,880,468 Active Cases (42.7%)	240,5 Active Ca (12.1%	ases		65,771 Active Cases (15.8%)		174,812 Active Cases (11.1%)			

#### **Statistics**

- **Worldwide** confirmed cases <u>surpassed 86 million</u> after a jump in the daily tally to more than 733,000 new cases.
- <u>17,303 new cases</u> were reported across the **ASEAN+3 region** yesterday, the second highest daily increase recorded so far.
- **Japan** recorded a <u>record of almost 5,000 new cases</u>, for a total of more than 250,000 confirmed cases.
- Case numbers in **Thailand** remain elevated as <u>365 new cases</u> were added yesterday.

#### News

- In **China**, in response to new local clusters, <u>new measures</u>—including mass testing, suspension of in-person classes for younger children, and travel restrictions—<u>have been issued in affected</u> areas.
- Indonesia will kick off its vaccination program next week with 3 million vaccine doses from China's Sinovac Biotech it has already received. The vaccine is currently awaiting emergency use authorization from the local food and drug agency.
- Several economies outside the region have been tightening measures. The United Kingdom will start its full lockdown today, Germany has extended its lockdown until end of January, Israel will enter its third lockdown tomorrow, and South Africa moved up to Level 3 on its scale of restrictions.



# **COVID Monitor**

Overview of Confirmed COVID-19 Cases Data as of 5/1/2021

Economy	Total	Cases per 1M	New	New Cases per	New Cases	ΔNew Cases	Δ% New	Total	New	Fatality	Total	Recovery	Active	Resolved cases
	Cases	Population	Cases	1M Pop.	(7-day avg) <sup>1</sup>		Cases	Deaths	Deaths	Rate (%)	Recovered	Rate (%)	Cases	(%) <sup>2</sup>
Global	86,405,927		733,893			183,939	0.9	1,868,768	15,434	2.2	47,656,692	55.2	36,880,468	57.3
ASEAN+3	1,995,503		17,303			2,578	0.9	45,200	383	2.3	1,709,720	85.7	240,583	57.3
Plus-3	415,653		5,849			1,716	1.4	9,362	96	2.3	340,520	81.9	65,771	87.9
ASEAN	1,579,850		11,454			862	0.7	35,838	287	2.3	1,369,200	86.7	174,812	87.4
CI :	07.245	62	22	0.0			0.0				02.422	24.2	***	00.5
China	87,215	62	32	0.0	^	1	0.0	4,634	0	5.3	82,133	94.2	448	99.5
Hong Kong, China	9,049	1,185	32	4.2	-	-21	0.4	153	0	1.7	8,127	89.8	769	91.5
Japan	253,571	2,016	4,946	39.3		1,614	2.0	3,548	76	1.4	203,265	80.2	46,758	81.6
Korea	65,818	1,264	839	16.1		124	1.3	1,027	20	1.6	46,995	71.4	17,796	73.0
Indonesia	779,548	2,889	7,445	27.6		692	1.0	23,109	198	3.0	645,746	82.8	110,693	85.8
Malaysia	122,845	3,698	2,027	61.0		286	1.7	509	8	0.4	99,449	81.0	22,887	81.4
Philippines	479,693	4,359	932	8.5		-22	0.2	9,321	58	1.9	448,375	93.5	21,997	95.4
Singapore	58,749	10,303	28	4.9	M	22	0.2	29	0	0.0	58,517	99.6	203	99.7
Thailand	9,331	10,505	365	5.4	~	-162	4.1	66	1	0.0	4,418	47.3	4,847	48.1
Illallallu	9,331	15/	303	5.4		-102	4.1	00		0.7	4,410	47.5	4,047	40.1
Brunei Darussalam	172	381	0	0.0	٨	, 0	0.0	3	0	1.7	149	86.6	20	88.4
Cambodia	383	23	1	0.1	Å da A	, 1	0.3	0	0	0.0	362	94.5	21	94.5
Lao PDR	41	6	0	0.0	1	. 0	0.0	0	0	0.0	40	97.6	1	97.6
Myanmar	127,584	2,390	649	12.2	<b></b>	. 59	0.5	2766	22	2.2	110805	86.8	14,013	89.0
Vietnam	1,504	16	7	0.1	. 1	. 4	0.5	35	0	2.3	1,339	89.0	130	91.4
Victioni	1,501	10		0.1			0.5			2.0	1,555	03.0	150	32.1
Belgium	652,735	56,676	1,848	160.5		972	0.3	19,827	77	3.0	-	-	-	-
France	2,676,195	41,176	20,280	312.0		16,258	0.8	65,915	866	2.5	-	-	-	-
Germany	1,814,565	21,868	18,349	221.1	^	6,029	1.0	36,757	1,009	2.0	1,472,311	81.1	305,497	83.2
Italy	2,181,619	36,220	15,375	255.3	^	4,577	0.7	76,329	649	3.5	1,536,129	70.4	569,161	73.9
Netherlands	845,822	48,945	18,096	1,047.2		11,533	2.2	11,922	247	1.4	-	-	-	-
Spain	1,982,544	42,302	23,700	505.7	^	-6,879	1.2	51,430	352	2.6	150,376	7.6	53,521	97.3
Switzerland	465,981	53,889	4,020	464.9	^	-5,645	0.9	8,018	100	1.7	317,600	68.2	140,363	69.9
United Kingdom	2,782,709	41,375	69,146	1,028.1		10,362	2.5	76,428	997	2.7	-	-	-	-
Brazil	7,810,400	36,950	56,648	268.0	^	36,642	0.7	197,732	1,171	2.5	6,994,845	89.6	617,823	92.1
Canada	623,384	16,486	7,250	191.7		-2,808	1.2	16,253	155	2.6	529,580	85.0	77,551	87.6
Argentina	1,662,730	36,503	13,790	302.7		5,568	0.8	43,785	151	2.6	1,466,616	88.2	152,329	90.8
Mexico	1,466,490	11,539	11,271	88.7		4,807	0.8	128,822	1,065	8.8	1,113,137	75.9	224,531	84.7
Peru	1,019,475	31,059	0	0.0		-1,376	0.0	37,830	0	3.7	960,703	94.2	20,942	97.9
United States	20,957,314	63,305	228,500	690.2		48,690	1.1	355,547	3,767	1.7	-	-	-	-
Australia	28,536	1,099	19	0.7		. 6	0.1	909	0	3.2	25,802	90.4	1,825	93.6
India	10,374,932	7,575	18,088	13.2		1,713	0.2	150,114	264	1.4	9,997,272	96.4	227,546	97.8
Iran	1,255,620	14,921	6,113	72.6	^	- 40	0.5	55,748	98	4.4	1,029,028	82.0	170,844	86.4
Russia	3,250,713	22,171	23,955	163.4		940	0.7	58,706	503	1.8	2,635,242	81.1	556,765	82.9
Saudi Arabia	363,259	10,449	104	3.0		10	0.0	6,265	9	1.7	354,755	97.7	2,239	99.4
South Africa	1,127,759	18,884	14,410	241.3	-	1,809	1.3	30,524	513	2.7	920,879	81.7	176,356	84.4

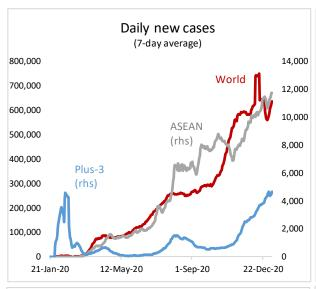
Source: Haver Analytics, sourced from Johns Hopkins University; AMRO staff calculations.

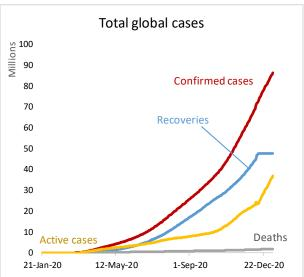
Notes: New cases since previous day. \( \Delta \) % refers to percentage change since previous day. Fatality rate measured as deaths per confirmed infections. 1/ Since January 31, 2020.

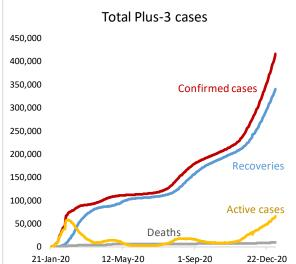
2/ Resolved cases (i.e. non-active cases) to total cases; serves as a proxy for the stage of the cycle.

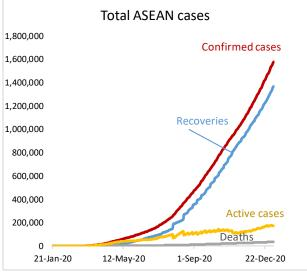


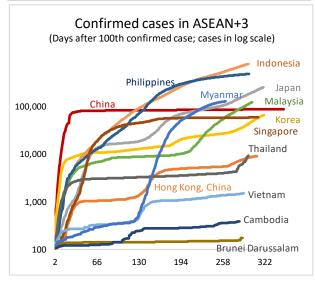
## **COVID Monitor**

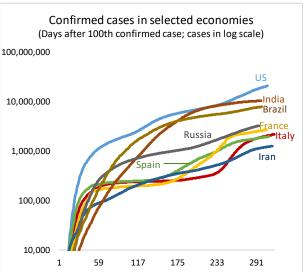












Source: Haver Analytics, sourced from Johns Hopkins University; AMRO staff calculations.