

COVID Monitor

Monday, January 25, 2021

Global Coronavirus Cases	ASEAN+3 Coronavirus Cases	Plus-3 Coronavirus Cases	ASEAN Coronavirus Cases			
99,192,353	2,439,906	540,620	1,899,286			
Total Cases	Total Cases	Total Cases	Total Cases			
47,656,692 2,129,403 Recovered Cases Deaths (48.0%) (2.1%)	2,054,069 53,240 Recovered Cases Deaths (84.2%) (2.2%)	445,005 11,283 Recovered Cases Deaths (82.3%) (2.1%)	1,609,064 41,957 Recovered Cases Deaths (84.7%) (2.2%)			
49,406,256	332,597	84,332	248,265			
Active Cases	Active Cases	Active Cases	Active Cases			
(49.8%)	(13.6%)	(15.6%)	(13.1%)			

Statistics

- Worldwide confirmed cases stood at 99.2 million yesterday, after more than 1 million new infections were reported since Friday. Total deaths stood above 2.1 million. The United States' total cases surpassed 25 million, followed by India, with 10.7 million infections.
- Total confirmed cases in the **ASEAN+3** region stood at 2.4 million, with more than 46,000 new cases recorded over the weekend.
- China reported 124 new infections yesterday, up from the previous day's figure of 80. Of the new cases, 117 are classified as local infections. Last Friday, China also reported its first cluster of cases among workers in a meat processing plant.
- <u>Total fatalities</u> in **Japan** <u>surpassed 5,000 during the weekend, while infections also exceeded the 365,000-mark</u>. Confirmed cases in Tokyo climbed above 93,000, the highest among all prefectures, while Osaka reported the most deaths, with more than 800.
- **Korea** recorded <u>around 440 new cases yesterday, bringing its total confirmed tally to more than 75,500</u>. Daily new infections stayed below the 500-mark for more than a week. A new cluster was found in a religious training facility south of Seoul.
- Malaysia recorded 4,275 new infections on Saturday, its highest daily increase so far, before declining below 3,500 yesterday. Confirmed cases surpassed 183,000, the fourth-highest in the region, with total deaths around 680.

News

- The World Health Organization (WHO) has reached a deal with drug manufacturers Pfizer
 and BioNTech for 40 million doses of their vaccine, to be delivered mostly to low-income
 economies. <u>Vaccinations</u> under the WHO's COVAX facility are expected to <u>commence next</u>
 month. Top US infectious diseases expert Dr. Anthony Fauci also confirmed last week that
 the United States will now be joining the COVAX facility.
- **Singapore** will <u>begin vaccinations for senior residents beginning Wednesday this week</u>, moving forward with its vaccination plan after starting with its health workers. The program for the elderly is expected to begin with a pilot plan in limited areas, before expanding nationwide by February.
- The **United States** is expected to soon re-impose an entry ban on most non-US citizens who have been to South Africa, Brazil, the United Kingdom, and 27 other European economies, to control the spread of the new variants of COVID-19. The Centers for Disease Control and Prevention (CDC) is also due to sign a new order requiring all international air travellers to present a negative test taken within three calendar days of travel, or proof of recovery, before being granted entry to the United States.



COVID Monitor

Overview of Confirmed COVID-19 Cases Data as of 24/1/2021

Economy	Total	Cases per 1M	New	New Cases per	New Cases	ΔNew Cases	Δ% New	Total	New	Fatality	Total	Recovery	Active	Resolved cases
	Cases	Population	Cases	1M Pop.	(7-day avg) ¹		Cases	Deaths	Deaths	Rate (%)	Recovered	Rate (%)	Cases	(%) ²
Global	99,192,353		445,371			-124,503	0.5	2,129,403	8,785	2.1	47,656,692	48.0	49,406,256	50.2
ASEAN+3	2,439,906		22,404			-1,878	0.9	53,240	320	2.2	2,054,069	84.2	332,597	50.1
Plus-3	540,620		4,608		ال المسام	-699	0.9	11,283	68	2.1	445,005	82.3	84,332	86.4
ASEAN	1,899,286		17,796			-1,179	0.9	41,957	252	2.2	1,609,064	84.7	248,265	85.9
China	89,115	63	124	0.1	<u> </u>	- 44	0.1	4,635	0	5.2	82,629	92.7	1,851	97.9
Hong Kong, China	10,085	1,321	76	10.0	-		0.8	169	1	1.7	9,034	89.6	882	91.3
Japan	365,899	2,910	3,971	31.6		-783	1.1	5,119	56	1.4	290,386	79.4	70,394	80.8
Korea	75,521	1,451	437	8.4	лл_	45	0.6	1,360	11	1.8	62,956	83.4	11,205	85.2
Indonesia	989,262	3,666	11,788	43.7		-403	1.2	27,835	171	2.8	798,810	80.7	162,617	83.6
Malaysia	183,801	5,533	3,346	100.7		-929	1.9	678	11	0.4	141,446	77.0	41,677	77.3
Philippines	513,619	4,668	1,940	17.6		148	0.4	10,242	52	2.0	475,612	92.6	27,765	94.6
Singapore	59,308	10,401	48	8.4	_^~_	_ 38	0.1	29	0	0.0	59,041	99.5	238	99.6
Thailand	13,500	198	198	2.9		_ 0	1.5	73	1	0.5	10,567	78.3	2,860	78.8
					i.									
Brunei Darussalam	175	388	0	0.0		. 0	0.0	3	0	1.7	169	96.6	3	98.3
Cambodia	458	27	0	0.0		-2	0.0	0	0	0.0	409	89.3	49	89.3
Lao PDR	41	6	0	0.0		. 0	0.0	0	0	0.0	41	100.0	0	100.0
Myanmar	137,574	2,577	476	8.9		-31	0.3	3062	17	2.2	121558	88.4	12,954	90.6
Vietnam	1,548	16	0	0.0	سالسد	0	0.0	35	0	2.3	1,411	91.1	102	93.4
D-I-i	693,666	CO 220	1.012	157.3	٨	-771	0.3	20,779	53	3.0				
Belgium		60,230	1,812		1			-, -			-		-	-
France	3,044,358	46,841	18,038	277.5			0.6	72,668	171	2.4	-	-	-	
Germany	2,147,769	25,884	10,078	121.5		-2,352	0.5	52,296	423	2.4	1,840,970	85.7	254,503	88.2
Italy	2,466,813	40,955	11,628	193.1		-1,703	0.5	85,461	299	3.5	1,882,074	76.3	499,278	79.8
Netherlands	962,153	55,677	18,111	1,048.0		12,697	1.9	13,646	136	1.4	450.076	-		- 07.0
Spain	2,499,560	53,334	-	-			-	55,441	-	2.2	150,376	6.0	53,521	97.9
Switzerland	509,279	58,897	40.000	500.7				9,065	15	1.8	317,600	62.4	182,614	64.1
United Kingdom	3,657,857	54,388	40,398	600.7		6,846	1.1	98,129	800	2.7	-	-	-	-
Brazil	8,844,577	41,843	28,323	134.0	المسمر	-34,011	0.3	217,037	592	2.5	7,821,376	88.4	806,164	90.9
Canada	752,040	19,888	4,678	123.7		-34,011	0.5	18,767	76	2.5	670,938	89.2	62,335	91.7
Argentina	1,867,223	40,992	5,031	110.4		-3,331	0.3	46,827	90	2.5	1,656,149	88.7	164,247	91.2
Mexico	1,763,219	13,874	10,872	85.5		-9,185	0.6	149,614	530	8.5	1,320,448	74.9	293,157	83.4
Peru	1,093,938	33,327	11,031	336.1		11,031	1.0	39,608	334	3.6	1,007,748	92.1	46,582	95.7
United States	25,023,903	75,589	129,530	391.3		-42,309	0.5	417,281	1,767	1.7	1,007,746	92.1	40,362	95.7
onited states	25,023,903	75,589	129,530	391.3		-42,309	0.5	417,281	1,/6/	1./	-	-	-	-
Australia	28,777	1,108	11	0.4	۸ ۸	_ 5	0.0	909	0	3.2	25,999	90.3	1,869	93.5
India	10,667,736	7,789	13,203	9.6		-1,646	0.1	153,470	131	1.4	10,330,084	96.8	184,182	98.3
Iran	1,372,977	16,316	5,945	70.6		-235	0.1	57,383	89	4.2	1,164,794	84.8	150,800	89.0
Russia	3,679,247	25,094	20,800	141.9		215	0.4	68,397	478	1.9	3,098,505	84.2	512,345	86.1
Saudi Arabia	366,371	10,539	186	5.4		-11	0.0	6,352	2	1.7	357,939	97.7	2,080	99.4
South Africa	1,412,986	23,660	8,147	136.4	_ ~ ~	-4,124	0.6	40,874	300	2.9	1,230,520	87.1	141,592	90.0
South Allica	1,412,300	23,000	0,14/	130.4	/ \	-4,124	0.0	40,074	300	2.9	1,230,320	07.1	141,332	30.0

Source: Haver Analytics, sourced from Johns Hopkins University; AMRO staff calculations.

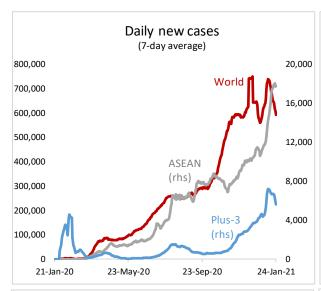
Notes: New cases since previous day. \(\Delta \) refers to percentage change since previous day. Fatality rate measured as deaths per confirmed infections.

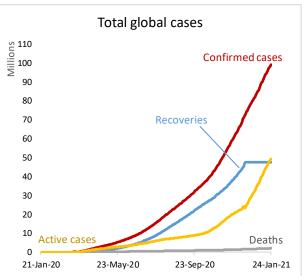
1/ Since January 31, 2020.

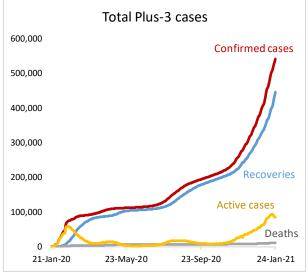
2/ Resolved cases (i.e. non-active cases) to total cases; serves as a proxy for the stage of the cycle.

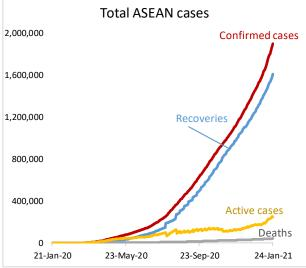


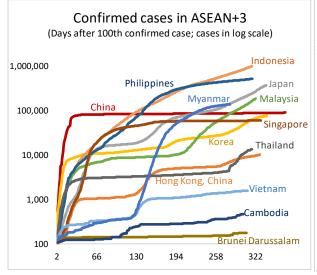
COVID Monitor

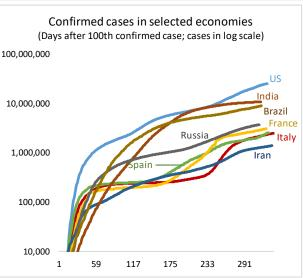












Source: Haver Analytics, sourced from Johns Hopkins University; AMRO staff calculations.