

COVID Monitor

Tuesday, February 02, 2021

Glob	oal Coronavirus Cases	ASEAN+	3 Coronavirus C	ases	Plus-3	Coronavirus Ca	ises	ASEAN Coronavirus Cases			
103,409,402 Total Cases			2,629,546 Total Cases			570,880 Total Cases			2,058,666 Total Cases		
47,656,692 Recovered Cases		237,973 Deaths	2,237,100 Recovered Cases (85.1%)		57,224 Deaths (2.2%)	495,589 Recovered Cases		12,086 Deaths (2.1%)	1,741,511 Recovered Cases (84.6%)		45,138 Deaths (2.2%)
(40.176)	53,514,736 Active Cases (51.8%)	(2.270)	(63.176)	335,222 Active Cases (12.7%)	(2.276)	(80.8%)	63,205 Active Cases (11.1%)	(2.170)		272,017 Active Cases (13.2%)	(2.270)

Statistics

- Worldwide confirmed cases <u>surpassed 103 million yesterday</u>, after more 440,000 new cases were reported globally. Total fatalities increased by at least 10,000.
- China's daily new infections continued to decline yesterday, recording 30 new cases from the previous day's figure of 42. This is the lowest since January 2, 2021. Of the new cases, 18 were imported, while the local cases are linked to two provinces in its northeast.
- <u>Total confirmed cases</u> in **Japan** <u>stood near 392,000</u>, after around 1,800 new cases were reported yesterday. Tokyo's total infections surpassed the 100,000-mark, after reporting nearly 400 cases, but this is its lowest daily increase since December 21.
- New infections in Korea rose to 336 yesterday, breaking a three-day streak of declining new cases. Of the new cases, 41 were imported, while at least 120 were found in Seoul. 10 additional deaths were also recorded.
- At least 4,200 new infections were found in Malaysia yesterday, <u>falling below 5,000 for the first time in three days</u>. Of the new cases, nine were imported. Authorities also found 14 new clusters, nine of which are workplace-related. Total cases rose above 219,000.
- **Vietnam** reported <u>at least 30 more infections yesterday, of which 1 was imported</u>. Hai Duong, the center of the latest outbreak, accounted for more than half of yesterday's new infections. Total confirmed cases reached 1,850.
- India reached <u>new lows for daily infections and deaths yesterday</u>. It reported around 8,600 new cases, the lowest single-day increase since June, while new deaths reached 94, the lowest since the second week of May. Total infections topped 10.77 million.

News

- Given the recent trend in new infections, **Vietnam** has <u>closed schools in at least 22 provinces</u> ahead of the Tet holiday, which begins on February 10.
- Japan will extend its state of emergency in Tokyo and other areas for another month until March 7, excluding one prefecture. This was originally scheduled to end this Sunday, February 7. Authorities are urging caution despite the recent fall in new infections.
- Malaysia is expected to receive its first batch of the Pfizer-BioNTech vaccine by the last week of February, with one million doses. It has initially agreed to buy 12.8 million doses from the manufacturer last November, to be delivered in four batches. Malaysia signed another deal with Pfizer for 12.2 million doses this month.
- China is investigating the illegal manufacture and selling of counterfeit COVID-19 vaccines.
 According the media reports, the police has detained at least 80 people, and <u>confiscated over 3,000 fake doses</u>. Authorities report that the fake doses, made by injecting saline in syringes, may have been intended for an overseas shipment.



COVID Monitor

Overview of Confirmed COVID-19 Cases Data as of 1/2/2021

Economy	Total Cases	Cases per 1M Population	New Cases	New Cases per 1M Pop.	New Cases (7-day avg) ¹	ΔNew Cases	Δ% New Cases	Total Deaths	New Deaths	Fatality Rate (%)	Total Recovered	Recovery Rate (%)	Active Cases	Resolved cases (%) ²
CL L L		Population		тиг гор.	(/-day avg)									
Global	103,409,402		443,547			61,511	0.4	2,237,973	10,068	2.2	47,656,692	46.1	53,514,736	48.2
ASEAN+3	2,629,546		20,159			-3,504	0.8	57,224	447	2.2	2,237,100	85.1	335,222	48.2
Plus-3	570,880		2,190		رسم	-875	0.4	12,086	91	2.1	495,589	86.8	63,205	87.3
ASEAN	2,058,666		17,969			-2,629	0.9	45,138	356	2.2	1,741,511	84.6	272,017	86.9
China	89,594	64	30	0.0	A	-12	0.0	4,636	0	5.2	83,371	93.1	1,587	98.2
Hong Kong, China	10,486	1,373	34	4.5		-19	0.3	182	1	1.7	9,474	90.3	830	92.1
Japan	391,956	3,117	1,790	14.2		-877	0.5	5,833	80	1.5	333,969	85.2	52,154	86.7
Korea	78,844	1,515	336	6.5	A . N	33	0.4	1,435	10	1.8	68,775	87.2	8,634	89.0
Nored	70,011	1,515	550	0.5		- 55	0.1	2, 155	- 10	1.0	00,773	07.12	0,031	03.0
Indonesia	1,089,308	4,036	10,994	40.7		-1,007	1.0	30,277	279	2.8	883,682	81.1	175,349	83.9
Malaysia	219,173	6,597	4,214	126.8		-1,084	2.0	770	10	0.4	170,329	77.7	48,074	78.1
Philippines	527,272	4,792	1,654	15.0		-448	0.3	10,807	58	2.0	487,574	92.5	28,891	94.5
Singapore	59,565	10,446	29	5.1		. 0	0.0	29	0	0.0	59,271	99.5	265	99.6
Thailand	20,454	301	836	12.3		0	4.3	79	2	0.4	13,217	64.6	7,158	65.0
Brunei Darussalam	180	399	0	0.0		. 0	0.0	3	0	1.7	170	94.4	7	96.1
Cambodia	466	28	0	0.0	_1	-1	0.0	0	0	0.0	443	95.1	23	95.1
Lao PDR	44	6	0	0.0		0	0.0	0	0	0.0	41	93.2	3	93.2
Myanmar	140,354	2,629	209	3.9	^	-72	0.1	3138	7	2.2	125324	89.3	11,892	91.5
Vietnam	1,850	19	33	0.3		-17	1.8	35	0	1.9	1,460	78.9	355	80.8
Belgium	711,417	61,771	1,264	109.8	^_	-1,052	0.2	21,124	32	3.0	-	-	-	-
France	3,190,701	49,092	4,347	66.9		1,,,,,,	0.1	76,128	455	2.4	-	-	-	-
Germany	2,232,327	26,903	6,668	80.4	^	5,920	0.3	58,059	896	2.6	2,043,773	91.6	130,495	94.2
Italy	2,560,957	42,518	7,925	131.6	^	-3,324	0.3	88,845	329	3.5	2,024,523	79.1	447,589	82.5
Netherlands	995,300	57,595	16,825	973.6	^	13,125	1.7	14,135	137	1.4	-	-	-	-
Spain	2,822,805	60,231	79,686	1,700.3	/	79,686	2.9	59,081	762	2.1	150,376	5.3	53,521	98.1
Switzerland	525,095	60,726	3,775	436.6	^	3,775	0.7	9,452	71	1.8	317,600	60.5	198,043	62.3
United Kingdom	3,846,851	57,198	29,675	441.2	^	8,587	0.8	106,774	616	2.8	-	-	-	-
Brazil	9,229,322	43,663	24,591	116.3		-3,165	0.3	225,099	595	2.4	8,202,354	88.9	801,869	91.3
Canada	788,186	20,844	5,719	151.2	^	2,024	0.7	20,145	140	2.6	718,049	91.1	49,992	93.7
Argentina	1,933,853	42,455	6,614	145.2		1,639	0.3	48,249	275	2.5	1,729,999	89.5	155,605	92.0
Mexico	1,869,708	14,711	5,448	42.9		-1,582	0.3	159,100	564	8.5	1,425,748	76.3	284,860	84.8
Peru	1,138,239	34,677	-	-		-5,217	-	41,026	-	3.6	1,052,050	92.4	45,163	96.0
United States	26,213,140	79,181	131,518	397.3		17,921	0.5	441,214	1,879	1.7	-	-	-	-
Australia	28,823	1,110	5	0.2		2	0.0	909	0	3.2	26,064	90.4	1,850	93.6
India	10,766,245	7,861	8,635	6.3		-2,801	0.1	154,486	94	1.4	10,448,406	97.0	163,353	98.5
Iran	1,424,596	16,929	6,597	78.4		329	0.5	58,038	79	4.1	1,216,305	85.4	150,253	89.5
Russia	3,825,739	26,093	17,391	118.6		-692	0.5	72,456	427	1.9	3,282,631	85.8	470,652	87.7
Saudi Arabia	368,329	10,595	255	7.3	_~~~	6	0.1	6,379	4	1.7	359,839	97.7	2,111	99.4
South Africa	1,456,309	24,386	2,548	42.7		-1,977	0.2	44,399	235	3.0	1,306,022	89.7	105,888	92.7

Source: Haver Analytics, sourced from Johns Hopkins University; AMRO staff calculations.

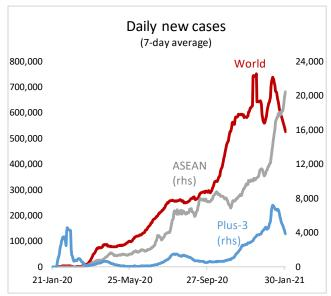
Notes: New cases since previous day. \(\Delta \) refers to percentage change since previous day. Fatality rate measured as deaths per confirmed infections.

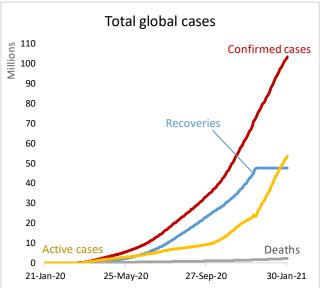
1/ Since January 31, 2020.

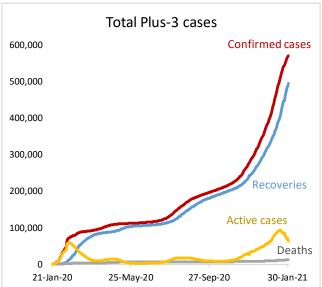
2/ Resolved cases (i.e. non-active cases) to total cases; serves as a proxy for the stage of the cycle.

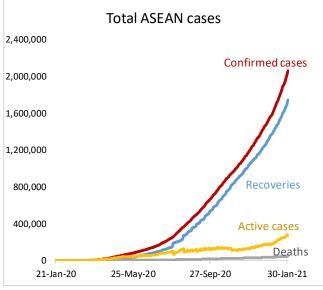


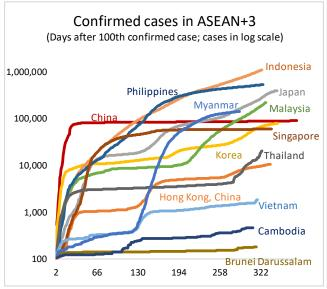
COVID Monitor

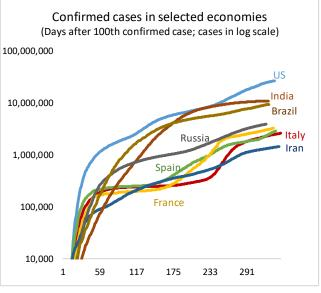












Source: Haver Analytics, sourced from Johns Hopkins University; AMRO staff calculations.