

### **COVID Monitor**

#### Monday, February 01, 2021

Global Coronavirus Cases	ASEAN+3 Coronavirus Cases	Plus-3 Coronavirus Cases	ASEAN Coronavirus Cases		
102,964,429	2,609,387	568,690	2,040,697		
Total Cases	Total Cases	Total Cases	Total Cases		
47,656,692 2,227,900 Recovered Cases Deaths (46.3%) (2.2%)	2,212,224 56,777 Recovered Cases Deaths (84.8%) (2.2%)	486,478 11,995 Recovered Cases Deaths (85.5%) (2.1%)	1,725,746 44,782 Recovered Cases Deaths (84.6%) (2.2%)		
53,079,836	340,386	70,217	270,169		
Active Cases	Active Cases	Active Cases	Active Cases		
(51.6%)	(13.0%)	(12.3%)	(13.2%)		

#### **Statistics**

- Worldwide **confirmed cases** stood near 103 million yesterday, after more 500,000 new cases were added globally over the weekend. Total deaths also increased to 2.3 million.
- China's daily new infections yesterday declined to its lowest since the second week of January, recording 42 new infections. Of yesterday's new cases, 33 were locally transmitted.
- <u>Total confirmed cases</u> in **Japan** <u>surpassed 390,000 yesterday</u>, after recording at least 5,900 new infections since Friday. Daily cases fell below 3,000 for the first time in nearly a week.
- **Korea** reported <u>around 300 new infections yesterday, the third-straight day of decline</u>. Of yesterday's new cases, at least 280 were locally transmitted. Total confirmed cases went past 78,500, with at least 1,400 fatalities. Total infections <u>linked to the facilities operated by a religious group rose to more than 370</u>.
- Malaysia reported nearly 5,300 new infections yesterday, its third consecutive day of recording new cases above 5,000. Around 3,200 cases were linked to the Klang Valley. Total cases stood above 214,900, while total fatalities increased to 760.
- <u>Total confirmed infections</u> in **Vietnam** rose above 1,800 yesterday, after <u>it reported 50</u>
   additional cases. Most of the new cases are due to the outbreak in the northern province of
   Hai Duong. At least nine other cities and provinces have been affected by the recent spread,
   including capital Hanoi, where around 230 locally transmitted cases so far have been found.

#### News

- Authorities from Indonesia said yesterday that the economy will receive between 13.7
  million to 23.1 million doses of AstraZeneca's vaccine, via the World Health Organization's
  COVAX facility. The vaccines is scheduled to arrive in two batches, first in March, followed by
  the second batch the following quarter.
- **Vietnam** on Saturday <u>approved its first COVID-19 vaccine</u>, from **AstraZeneca**. The government is reportedly <u>engaged in talks to procure around 30 million vaccine doses</u>.
- US company Johnson & Johnson has reported that its single-dose vaccine is 72 percent effective in preventing COVID-19, based on its trial in the United States. However, this lowers to 66 percent in its Latin America trial, and further down to 57 percent in its South Africa trial.
- The **US** Centers for Disease Control and Prevention is now requiring face masks on nearly all forms of public transportation, including on airplanes, ships, subways, taxis, and even in terminals. This new travel order begins this week.



# **COVID Monitor**

Overview of Confirmed COVID-19 Cases Data as of 31/1/2021

	Total	Cases per 1M	New	New Cases	New Cases	ΔNew	Δ% New	Total	New	Fatality	Total	Recovery	Active	Resolved
Economy	Cases	Population	Cases	per 1M Pop.	(7-day avg) <sup>1</sup>	Cases	Cases	Deaths	Deaths	Rate (%)	Recovered	Rate (%)	Cases	cases (%) <sup>2</sup>
Global	102,964,429	•	383,955			-127,296	0.4	2,227,900	7,987	2.2	47,656,692	46.3	53,079,836	48.4
ASEAN+3	2,609,387		23,663			-3,828	0.9	56,777	442	2.2	2,212,224	84.8	340,386	48.4
Plus-3	568,690		3,065		<b>^</b>	-729	0.5	11,995	72	2.1	486,478	85.5	70,217	87.0
ASEAN	2,040,697		20,598		^	-3,099	1.0	44,782	370	2.2	1,725,746	84.6	270,169	86.6
China	89,564	64	42	0.0	٨	-50	0.0	4,636	0	5.2	83,310	93.0	1,618	98.2
Hong Kong, China	10,452	1,369	53	6.9	بسكند	25	0.5	181	2	1.7	9,423	90.2	848	91.9
Japan	390,166	3,103	2,667	21.2	^	-652	0.7	5,753	65	1.5	325,436	83.4	58,977	84.9
Korea	78,508	1,508	303	5.8	<u> </u>	-52	0.4	1,425	5	1.8	68,309	87.0	8,774	88.8
					_									
Indonesia	1,078,314	3,996	12,001	44.5		-2,517	1.1	29,998	270	2.8	873,221	81.0	175,095	83.8
Malaysia	214,959	6,471	5,298	159.5		-430	2.5	760	14	0.4	166,049	77.2	48,150	77.6
Philippines	525,618	4,777	2,102	19.1		-1	0.4	10,749	80	2.0	487,551	92.8	27,318	94.8
Singapore	59,536	10,441	29	5.1	_~~_	-29	0.0	29	0	0.0	59,228	99.5	279	99.5
Thailand	19,618	288	836	12.3		7	4.5	77	0	0.4	12,514	63.8	7,027	64.2
Brunei Darussalam	180	399	0	0.0	<b>.</b>	0	0.0	3	0	1.7	170	94.4	7	96.1
Cambodia	466	28	1	0.0		-1	0.0	0	0	0.0	443	95.1	23	95.1
Lao PDR	44	6	0	0.0		0	0.2	0	0	0.0	443		3	93.2
Myanmar	140,145	2,626	281	5.3		-68	0.0	3131	6	2.2	125072	93.2 89.2	11,942	91.5
Vietnam	1,817	19	50	0.5		-60	2.8	35	0	1.9	1,457	80.2	325	82.1
vietilaili	1,017	19	30	0.5	لحسالسما	-00	2.0	33	U	1.9	1,457	60.2	323	02.1
Belgium	710,153	61,661	2,316	201.1		-401	0.3	21,092	26	3.0	-		_	_
France	3,186,354	49,025	19,080	293.6		-4,777	0.6	75,673	195	2.4	-	-	-	-
Germany	2,225,659	26,823	748	9.0		-16,770	0.0	57,163	58	2.6	2,043,773	91.8	124,723	94.4
Italy	2,553,032	42,386	11,249	186.8		-1,464	0.4	88,516	237	3.5	2,010,548	78.8	453,968	82.2
Netherlands	992,075	57,408	17,300	1,001.1		13,127	1.8	14,108	149	1.4	-	-	-	-
Spain	2,743,119	58,531		-			-	58,319	-	2.1	150,376	5.5	53,521	98.0
Switzerland	521,320	60,289	-	-		-	-	9,381	11	1.8	317,600	60.9	194,339	62.7
United Kingdom	3,828,183	56,920	32,095	477.2	^	8,820	0.8	106,367	796	2.8	-	-	-	-
Brazil	9,204,731	43,547	27,756	131.3		-30,706	0.3	224,504	559	2.4	8,176,373	88.8	803,854	91.3
Canada	782,467	20,693	3,695	97.7	^بــــــــــــــــــــــــــــــــــــ	-152	0.5	20,005	79	2.6	710,699	90.8	51,763	93.4
Argentina	1,927,239	42,309	4,975	109.2		-1,927	0.3	47,974	43	2.5	1,721,650	89.3	157,615	91.8
Mexico	1,864,260	14,669	7,030	55.3		-8,307	0.4	158,536	462	8.5	1,412,393	75.8	293,331	84.3
Peru	1,138,239	34,677	5,217	158.9		-8,120	0.5	41,026	169	3.6	1,052,050	92.4	45,163	96.0
United States	26,081,622	78,784	113,597	343.1		-24,711	0.4	439,335	1,874	1.7	-	-	-	-
A P .	20.012	1.463		0.0			0.7	000		2.2	25.05.	00.5	4.040	02.5
Australia	28,818	1,109	7	0.3	~~	2	0.0	909	0	3.2	26,061	90.4	1,848	93.6
India	10,757,610	7,855	11,436	8.4		-1,608	0.1	154,392	118	1.4	10,434,983	97.0	168,235	98.4
Iran	1,417,999	16,851	6,268	74.5		-49	0.4	57,959	70	4.1	1,210,051	85.3	149,989	89.4
Russia	3,808,348	25,975	18,083	123.3		-668	0.5	72,029	473	1.9	3,264,611	85.7	471,708	87.6
Saudi Arabia	368,074	10,588	261	7.5		-9	0.1	6,375	3	1.7	359,573	97.7	2,126	99.4
South Africa	1,453,761	24,343	4,525	75.8		-772	0.3	44,164	213	3.0	1,299,620	89.4	109,977	92.4

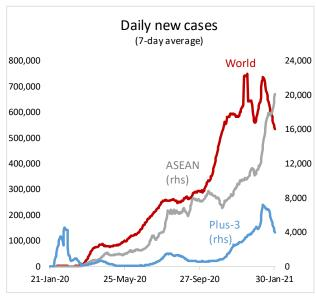
Source: Haver Analytics, sourced from Johns Hopkins University; AMRO staff calculations.

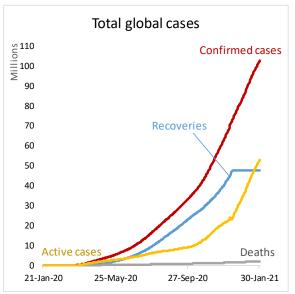
Notes: New cases since previous day. \( \Delta \)% refers to percentage change since previous day. Fatality rate measured as deaths per confirmed infections. 1/ Since January 31, 2020.

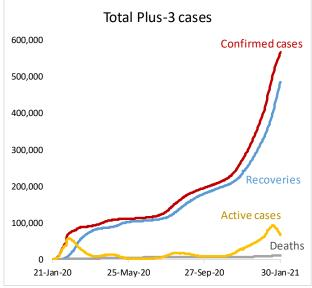
2/ Resolved cases (i.e. non-active cases) to total cases; serves as a proxy for the stage of the cycle.

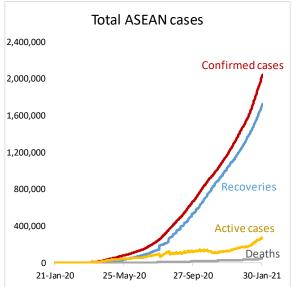


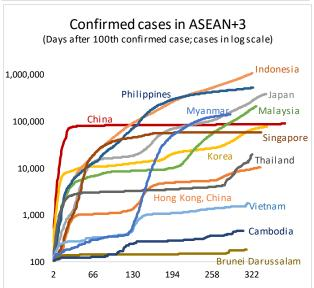
## **COVID Monitor**

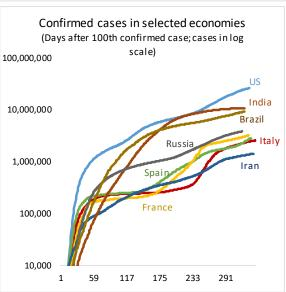












 $Source: Haver\ Analytics, sourced\ from\ Johns\ Hopkins\ University; AMRO\ staff\ calculations.$