

### **COVID Monitor**

#### Wednesday, February 03, 2021

Glob	al Coronavirus Cas	ses	ASEAN+3 Coronavirus Cases			Plus-3 Coronavirus Cases			ASEAN Coronavirus Cases		
103,866,068 Total Cases			2,648,637 Total Cases			573,710 Total Cases			2,074,927 Total Cases		
47,656,692 Recovered Cases		2,252,923 Deaths	2,260,409 Recovered Cases		57,743 Deaths	501,534 Recovered Cases		12,213 Deaths	1,758,875 Recovered Cases		45,530 Deaths
(45.9%)	53,956,452 Active Cases (51.9%)	(2.2%)	(85.3%)	330,485 Active Cases (12.5%)	(2.2%)	(87.4%)	59,963 Active Cases (10.5%)	(2.1%)	(84.8%)	270,522 Active Cases (13.0%)	(2.2%)

#### **Statistics**

- Worldwide **confirmed cases** stood at 103.9 million yesterday, after more than 450,000 new cases, higher than the previous day. Total fatalities increased above 2.25 million.
- The **ASEAN+3 region** saw around 19,000 new cases, bringing its total to above 2.64 million.
- **Japan** confirmed a record 119 additional deaths yesterday, with around 2,400 new cases, an increase from the previous day. Total confirmed cases reached above 394,000.
- New infections in Korea <u>rose to 467 yesterday</u>, increasing for the second straight day, and pushing its total confirmed cases above 79,000. Of the new cases, 34 were imported.
   Authorities also confirmed 5 new cases of the virus variants: with 4 people infected with the UK variant, and 1 case with the South African strain.
- **Hong Kong** reported <u>25 new infections yesterday, a three-day low.</u> Total confirmed cases stood above 10,500.
- Malaysia reported 21 new deaths yesterday, a new daily record, pushing total fatalities above 790. It also saw around 3,400 new infections, the second day of new cases falling below 5,000. Total confirmed cases surpassed 222,000.
- At least 30 new infections were recorded in **Vietnam** yesterday, still linked to the outbreak that originated from province of Hai Duong last week. Total cases related the recent flare-up stood around 300. Total confirmed cases surpassed 1,880, with 35 deaths.

#### News

- Authorities in Vietnam <u>attributed the latest outbreak to the UK variant</u>. The source of the
  recent spread, or "patient zero" is still unknown. Managing the transmission in capital Hanoi
  is expected to take longer.
- Malaysia has extended its near-nationwide movement control order (MCO) by two weeks, until February 19, especially as several states under the order are seeing a rise in cases. The movement restrictions were originally scheduled to end tomorrow, February 4.
- <u>Late-stage trial results</u> published in The Lancet, a weekly peer-reviewed general medical journal, showed that **Russia**'s first vaccine, <u>Sputnik V</u>, appeared to be almost 92 percent <u>effective against COVID-19</u>.
- A preliminary study showed that <u>a single dose of the Oxford/AstraZeneca vaccine has 76 percent efficacy against the virus for up to three months</u>, and could cut transmission by 67 percent. These support the **United Kingdom**'s decision to delay the booster shots to 12 weeks. The findings are still under review at The Lancet.
- Health authorities in Korea reported that the economy will apply to import 117,000 doses of the Pfizer-BioNTech vaccine through the WHO-led COVAX initiative later this month, and through a fast-track import system. The doses are expected to cover around 60,000 people.



# **COVID Monitor**

Overview of Confirmed COVID-19 Cases Data as of 2/2/2021

Economy	Total	Cases per 1M	New	New Cases per	New Cases	ΔNew Cases	Δ% New	Total	New	Fatality	Total	Recovery	Active	Resolved cases
· ·	Cases	Population	Cases	1M Pop.	(7-day avg) <sup>1</sup>		Cases	Deaths	Deaths	Rate (%)	Recovered	Rate (%)	Cases	(%) <sup>2</sup>
Global	103,866,068		453,081			5,949	0.4	2,252,923	14,795	2.2	47,656,692	45.9	53,956,452	48.1
ASEAN+3	2,648,637		19,091			-1,068	0.7	57,743	519	2.2	2,260,409	85.3	330,485	48.0
Plus-3	573,710		2,830		إكسسه	640	0.5	12,213	127	2.1	501,534	87.4	59,963	87.5
ASEAN	2,074,927		16,261			-1,708	0.8	45,530	392	2.2	1,758,875	84.8	270,522	87.1
China	89,619	64	25	0.0	<u> </u>	-5	0.0	4,636	0	5.2	83,465	93.1	1,518	98.3
Hong Kong, China	10,511	1,377	25	3.3		-9	0.2	184	2	1.8	9,549	90.8	778	92.6
Japan	394,269	3,135	2,313	18.4		523	0.6	5,952	119	1.5	339,221	86.0	49,096	87.5
Korea	79,311	1,524	467	9.0		131	0.6	1,441	6	1.8	69,299	87.4	8,571	89.2
	4 000 507	4.075	40.070	38.5			4.0	20.504	204	2.0	005 500	04.5	472.576	24.2
Indonesia	1,099,687	4,075	10,379			-615	1.0	30,581	304	2.8 0.4	896,530	81.5	172,576	84.3
Malaysia	222,628	6,701	3,455	104.0		-759 -73	1.6	791	21	-	173,990	78.2	47,847	78.5
Philippines	528,853	4,806	1,581	14.4		-73	0.3	10,874	67	2.1	487,611	92.2	30,368	94.3
Singapore	59,584	10,450	19 795	3.3	~	-10 -41	0.0	29 79	0	0.0	59,301	99.5	254	99.6
Thailand	21,249	312	795	11.7		-41	3.9	/9	U	0.4	14,001	65.9	7,169	66.3
Brunei Darussalam	180	399	0	0.0	٨ .	. 0	0.0	3	0	1.7	170	94.4	7	96.1
Cambodia	466	28	0	0.0	1 4 6	. 0	0.0	0	0	0.0	447	95.9	, 19	95.9
Lao PDR	44	6	0	0.0		0	0.0	0	0	0.0	41	93.2	3	93.2
Myanmar	140,354	2,629	0	0.0		-209	0.0	3138	0	2.2	125324	89.3	11,892	91.5
Vietnam	1,882	20	32	0.3	_ ^	l -1	1.7	35	0	1.9	1,460	77.6	387	79.4
Victiani	1,002	20	32	0.5			1.7	- 33	- 0	1.5	1,400	77.0	307	75.4
Belgium	713,271	61,932	1,854	161.0		. 590	0.3	21,173	49	3.0	-	-	-	-
France	3,213,360	49,441	22,659	348.6		18,312	0.7	76,852	724	2.4	-	-	-	-
Germany	2,240,017	26,996	7,690	92.7	^	1,022	0.3	58,992	933	2.6	2,043,773	91.2	137,252	93.9
Italy	2,570,608	42,678	9,651	160.2	^	1,726	0.4	89,344	499	3.5	2,043,499	79.5	437,765	83.0
Netherlands	998,924	57,805	17,261	998.8	^	14,073	1.8	14,218	193	1.4	-	-	-	-
Spain	2,851,869	60,852	29,064	620.2	/	-50,622	1.0	59,805	724	2.1	150,376	5.3	53,521	98.1
Switzerland	526,728	60,915	1,633	188.9	^	-2,142	0.3	9,489	37	1.8	317,600	60.3	199,639	62.1
United Kingdom	3,863,757	57,449	27,974	415.9	^	9,367	0.7	108,225	1,661	2.8	-	-	-	-
														_
Brazil	9,283,418	43,919	54,096	255.9		29,505	0.6	226,309	1,210	2.4	8,258,074	89.0	799,035	91.4
Canada	791,133	20,922	2,947	77.9	^	-2,772	0.4	20,242	97	2.6	722,002	91.3	48,889	93.8
Argentina	1,943,548	42,668	9,695	212.8		3,081	0.5	48,426	177	2.5	1,738,768	89.5	156,354	92.0
Mexico	1,874,092	14,746	4,384	34.5		-1,064	0.2	159,533	433	8.5	1,436,482	76.6	278,077	85.2
Peru	1,142,716	34,813	4,477	136.4		4,477	0.4	41,181	155	3.6	1,057,145	92.5	44,390	96.1
United States	26,327,104	79,526	113,964	344.2	^	-16,128	0.4	444,743	3,529	1.7	-	-	-	-
Australia	28,829	1,110	6	0.2	~~~	_ 1	0.0	909	0	3.2	26,070	90.4	1,850	93.6
India	10,777,284	7,869	11,039	8.1		2,404	0.1	154,596	110	1.4	10,462,631	97.1	160,057	98.5
Iran	1,431,416	17,010	6,820	81.0		223	0.5	58,110	72	4.1	1,223,197	85.5	150,109	89.5
Russia	3,842,145	26,205	16,406	111.9		-985	0.4	72,982	526	1.9	3,304,311	86.0	464,852	87.9
Saudi Arabia	368,639	10,604	310	8.9		_ 55	0.1	6,383	4	1.7	360,110	97.7	2,146	99.4
South Africa	1,458,958	24,430	2,649	44.4		101	0.2	44,946	547	3.1	1,318,504	90.4	95,508	93.5

Source: Haver Analytics, sourced from Johns Hopkins University; AMRO staff calculations.

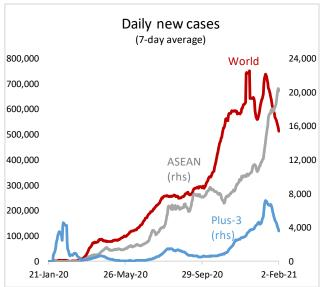
Notes: New cases since previous day. \( \Delta \), refers to percentage change since previous day. Fatality rate measured as deaths per confirmed infections.

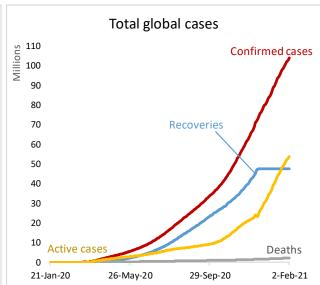
1/ Since January 31, 2020.

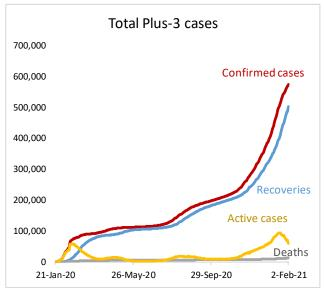
2/ Resolved cases (i.e. non-active cases) to total cases; serves as a proxy for the stage of the cycle.

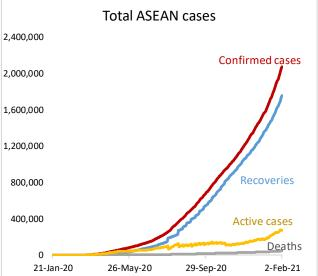


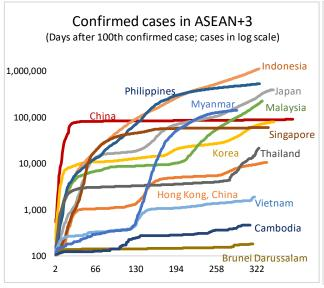
## **COVID Monitor**

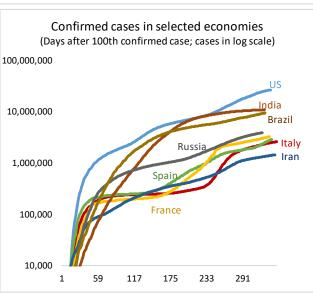












 $Source: Haver\ Analytics, sourced\ from\ Johns\ Hopkins\ University; AMRO\ staff\ calculations.$