

Total Confirmed Cases and Deaths

Worldwide	ASEAN+3	Plus-3	ASEAN		
133,810,743	3,682,949	706,555	2,976,394		
Cases	Cases	Cases	Cases		
2,901,103	76,963	15,916	61,047		
Deaths	Deaths	Deaths	Deaths		

Source: Haver Analytics, sourced from Johns Hopkins University; and AMRO staff calculations.

Recent Developments

Global News

- Total cases in India <u>neared 13 million yesterday after reporting at least 131,000 new</u> <u>infections, the highest single-day increase</u>. Yesterday marked the fourth-straight day of daily new cases above 100,000.
- New Zealand is suspending entry for all travellers coming from India, including its own citizens, for at least two weeks. The suspension will begin on April 11, and will apply to those who have been in India in the past 14 days.

Regional News

- Korea will <u>keep its current social distancing rules for the next three weeks</u>, effective Monday next week. Restrictions include a <u>ban on bars and clubs in the greater Seoul</u> <u>area and Busan</u>, while curfews on other businesses will be adjusted accordingly.
- In **Japan**, authorities are set to put <u>Tokyo and two other prefectures under tighter</u> <u>restrictions</u>. Measures include restaurants and bars closing by 8 in the evening, and capping attendance to large events at 5,000.
- Indonesia yesterday announced <u>a ban on domestic travel during next month's Eid al-</u> <u>Fitr celebrations</u>, from May 6 to 17, to curb virus transmission. All modes of travel will not be allowed.
- **Thailand** is considering to <u>close entertainment venues in Bangkok and 40 other</u> <u>provinces</u>, ahead of the Songkran festival next week. Earlier on Wednesday, authorities confirmed the first domestic case linked to the UK variant.

Vaccine News

Portugal yesterday temporarily suspended the use of the AstraZeneca vaccine for people under the age of 60, due to possible links between the vaccine and rare cases of blood clots and low platelets. Earlier on Wednesday, neighbor Spain also limited the vaccine's use to those between 60 to 65 years old. In the ASEAN+3 region, the Philippines did a similar move yesterday, suspending the use of the vaccine for people under 60.

Economy	Total Cases ('000)	Cases per 1M Population	New Cases ¹	New Cases ¹ since 2020 ²	New Cases per 1M Pop. ¹	∆New Cases ¹	∆% New Cases ¹	Total Deaths	New Deaths ¹	Fatality Rate (%)
Global	133.811	ropulation	600.378		per nurrop.	12.164	0.5	2,901,103	10.493	2.2
ASEAN+3	3.683		20,280			2,188	0.6	76,963	314	2.1
Plus-3	707		3,345		,	733	0.5	15,916	24	2.3
ASEAN	2,976		16,935			1,455	0.6	61,047	290	2.1
China	90	64	23		0	12	0.0	4,636	0	5.1
Hong Kong, China	12	1,513	10	1 N Ox	1	2	0.0	205	0	1.8
Japan	496	3,947	2,730		22	626	0.6	9,311	20	1.9
Korea	108	2,080	582	1	11	93	0.5	1,764	4	1.6
Indonesia	1,553	5,754	5,004		- 19	-38	0.3	42,227	168	2.7
Malaysia	356	10,709	1,296		. 39	81	0.4	1,308	4	0.4
Philippines	828	7,528	10,310		94	1,288	1.3	14,119	117	1.7
Singapore	61	10,623	24	<u></u>	4	2	0.0	30	0	0.0
Thailand	30	446	203	M	, 3	139	0.7	95	0	0.3
Denne al Denne a la m	0.00	470			4		0.0	0		4.4
Brunei Darussalam	0.22	479	0		. 1	-1	0.2	3	0	1.4
Cambodia	3.03	181 7	79	M	5	-8	2.9	24	1	0.8
Lao PDR	0.05		0 12	_Mk	0	0	0.0	0	0	0.0
Myanmar	142.55	2,671	12	, `	0	-10	0.0	3,206	0	2.2
Vietnam	2.67	28	1		. 0	2	0.3	35	0	1.3
Australia	29	1,131	8		0	-5	0.0	909	0	3.1
Brazil	13,280	62,826	62,859		297	-11,380	0.5	345,025	2,820	2.6
France	4,904	75,453	204,799		3,151	166,430	0.7	97,422	2,111	2.0
Germany	2,967	35,754	14,352		173	-3,036	0.5	78,049	175	2.6
India	12,929	9,440	89,349		65	24,138	0.7	166,862	495	1.3
United Kingdom	4,385	65,199	4,955		74	507	0.1	127,224	66	2.9
United States	30,879	93,275	65,514		198	215	1.2	557,780	992	1.8

ASEAN+3 and Selected Economies: Confirmed COVID-19 Cases and Deaths

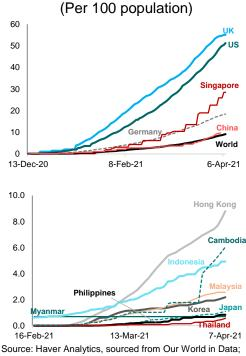
Source: Haver Analytics, sourced from Johns Hopkins University; and AMRO staff calculations.

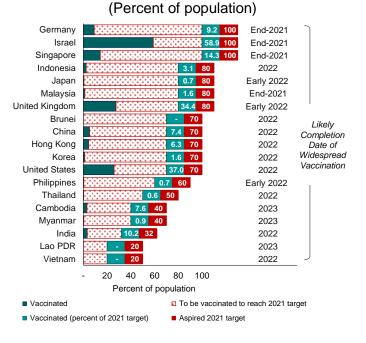
1/ Values show the 7-day average.

2/ Since January 31, 2020.

ASEAN+3 and Selected Economies: Total Vaccines Administered

ASEAN+3 and Selected Economies: Vaccinations and Aspired Population Coverage

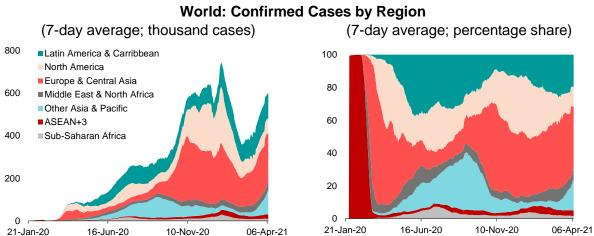




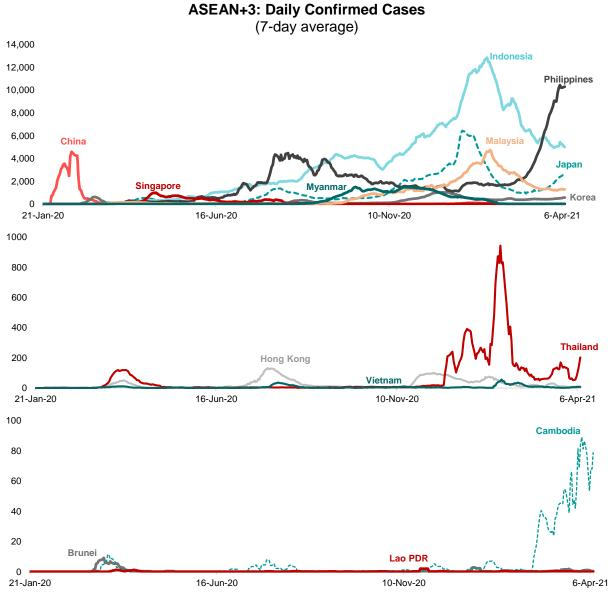
and AMRO staff calculations.

Note: Single vaccination doses only. This does not measure the number of people vaccinated, as two doses are required with most available vaccines. Data is reported at irregular intervals; numbers show latest available.

Sources: Our World in Data via Haver Analytics: various media sources: Economist Intelligence Unit; and AMRO staff estimates and calculations. Note: Percent of population vaccinated shows total administered doses divided by two to reflect the two-dose regime of most vaccines-it does not necessarily reflect the actual number of fully vaccinated people. Aspired 2021 targets and completion dates of widespread vaccination are goals, forecasts, or estimates.



21-Jan-2016-Jun-2010-Nov-2006-Apr-2121-Jan-2016-Jun-20Source: Haver Analytics, sourced from Johns Hopkins University; and AMRO staff calculations.

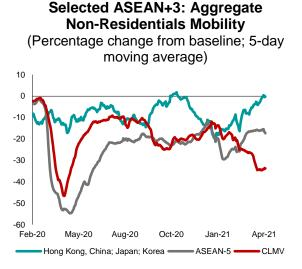


Source: Haver Analytics, sourced from Johns Hopkins University; and AMRO staff calculations.

					Daily new	Hospital Beds	Density	
					cases	to Active		
<u></u>	JANUARY	FEBRUARY	MARCH	APRIL	(7-day average		(Beds per 1,000)	
China					23 🛉	24,331.7	4.2	
Hong Kong, China					10 🛉	—		
Japan					2,730 🛉	64.2	13.4	
Korea					582 🔶	83.4	11.5	
Indonesia					5,004 🔹	2.8	1.2	
Malaysia					1,296 🔶	4.3	1.9	
Philippines					10,310 🔶	0.4	0.5	
Singapore					24 🛉	54.2	2.4	
Thailand					203 🔶	57.3	2.1	
Brunei Darussalam					0 🕈	90.1	2.7	
Cambodia					79 🕈	13.0	0.8	
Lao PDR					0 🔸	4,238.5	1.5	
Myanmar					12 🕈	6.4	0.9	
Vietnam					7 🛉	1,234.9	2.6	
Australia					8 🕈	18.2	3.8	
Brazil					62,859 🔹	0.4	2.2	
France					204,799 🛉	0.6	6.5	
Germany					14,352 🔹	2.9	8.3	
India					89,349 🛉	1.1	0.7	
United Kingdom					4,955 🛉	2.0	2.8	
United States					65,514	0.8	2.9	
First	First-mid	Mid Late	End	Reappea	arance/Minor o	utbreak		

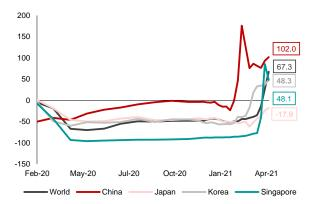
ASEAN+3 and Selected Economies: Covid Cycle and Healthcare Indicators

Sources: Haver Analytics, sourced from John Hopkins University; World Health Organization; and AMRO staff calculations. Note: Based on Hinojales, Oeking, and Ong. 2020. "Where are We in the Covid Cycle?" AMRO Analytical Note, Singapore, April 27, and Oeking. 2021. "Crushing Waves: Diving into the Covid Cycle" AMRO Analytical Note, Singapore, February 4.



Sources: Haver Analytics, sourced from Google COVID-19 Community Mobility reports; and AMRO staff calculations. Note: Baseline refers to the median value of the corresponding day in the period Jan 3–Feb 6, 2020. "Non-residentials" refer to the aggregated mobility data for places such as groceries and pharmacies, retail and recreation facilities, transit station and workplaces. ASEAN-5 = Indonesia, Malaysia, the Philippines, Thailand, and Singapore. CLMV = Cambodia, Lao PDR, Myanmar, and Vietnam.

World and Selected ASEAN+3: Weekly Scheduled Flight Seats (Percent year-over-year)



Sources: Official Aviation Guide; and AMRO staff calculations. Note: Scheduled seat capacity data until November 2020 are on monthly basis, and on weekly basis thereafter.