

Friday, August 27, 2021 Data as of August 26, 2021

Total Confirmed Cases and Deaths

Worldwide	ASEAN+3	Plus-3	ASEAN		
214,579,799	11,401,290	1 ,746,041	9,655,249		
Cases	Cases	Cases	Cases		
4,474,000	237,796	22,933	214,863		
Deaths	Deaths	Deaths	Deaths		

Source: Haver Analytics, sourced from Johns Hopkins University; and AMRO staff calculations.

Recent Developments

Global News

- Australia's daily new infections surpassed 1,000 for the first time vesterday. Nearly 93 percent of yesterday's cases were found in New South Wales, where two major hospitals have already set up emergency outdoor tents to deal with the rise in patients. The cabinet is set to meet today to discuss reopening plans.
- A new study from the United States' Centers for Disease Control and Prevention found that <u>unvaccinated people are about 29 times more likely to be hospitalized than</u> <u>those who are fully vaccinated</u>. Unvaccinated individuals are also <u>5 times more likely</u> <u>to be infected with COVID-19</u>, compared to those who have received the shots.

Regional News

- Malaysia reported <u>twin record-highs yesterday</u>, when it saw at least 24,500 new <u>infections and 390 additional fatalities</u>. Of the new cases, around 80 percent were unvaccinated people, or were yet to complete the vaccination regime. Total confirmed cases stood at 1.6 million, the third-highest in the ASEAN+3 region.
- Vietnam will be deploying troops to <u>Binh Duong province</u>, a major manufacturing hub, as a precaution against the likely increase in new infections in the next two weeks. The province is adjacent to Ho Chi Minh City—the epicentre of the current outbreak where troops have been previously deployed to help enforce strict movement curbs.

Vaccine News

- The World Health Organization is set to ship out 100 million doses of the Sinovac and Sinopharm vaccines by the end of September 2021, according to media reports. Most of the doses will be going to African and Asian economies.
- <u>About 1.6 million doses</u> of the **Moderna** <u>vaccine were taken out of use</u> in **Japan**, due to contamination reports. The presence of "particulate matter," found in three vaccine lots, is being linked to a "manufacturing issue" in one of Moderna's plants.
- **Pfizer** and **BioNTech** <u>have begun the process of seeking approval</u> from **US** authorities <u>for a third vaccine dose</u>. The booster shot is intended for people aged 16 and above.

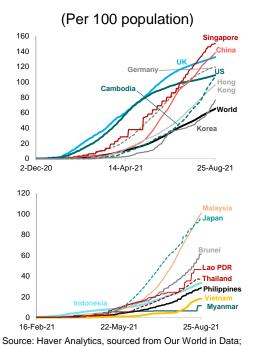
Economy	Total Cases	Cases per 1M	New	New Cases ¹	New Cases	ΔNew	Δ% New	Total	New	Fatality
	('000)	Population	Cases ¹	since 2020 ²	per 1M Pop. ¹	Cases ¹	Cases ¹	Deaths	Deaths ¹	Rate (%)
Global	214,580		654,237			-902	0.3	4,474,000	10,035	2.1
ASEAN+3	11,401		111,983			-1,315	1.0	237,796	2,388	2.1
Plus-3	1,746		24,853			2,667	1.5	22,933	48	1.3
ASEAN	9,655		87,130	^		-3,982	0.9	214,863	2,340	2.2
China	95	67	27	t	0	-19	0.0	4,636	0	4.9
Hong Kong, China	12	1,582	4		1	1	0.0	212	0	1.8
Japan	1,394	11,085	23,065		183	2,739	1.8	15,820	38	1.1
Korea	245	4,710	1,757	<u> </u>	34	-54	0.7	2,265	10	0.9
Indonesia	4,044	14,984	16,205		60	-6,101	0.4	130,182	1,078	3.2
Malaysia	1,641	49,392	21,626		651	591	1.4	15,211	247	0.9
Philippines	1,899	17,259	15,457		140	2,508	0.8	32,728	264	1.7
Singapore	67	11,738	80	<u> </u>	14	30	0.1	52	1	0.1
Thailand	1,121	16,479	18,716		275	-2,725	1.8	10,314	247	0.9
Brunei Darussalam	2.16	4 707	173		384	116	12.5	6	0	0.3
Cambodia	2.16	4,787 5,433	462		384 28	-93	0.5	ە 1,841	0 13	2.0
Lao PDR	90.96 14.10	5,433 1,941	462 399		20 55	-93 120	3.2	1,641	0	0.1
Myanmar	383.51	7,185	2,536		48	-468	0.7	14,850	129	3.9
Vietnam	392.94	4,076	11,475		119	2,041	3.3	9,667	360	2.5
			,			,		,		
Australia	49	1,879	941		36	361	2.1	991	2	2.0
Brazil	20,677	97,819	26,050		123	-3,828	0.1	577,565	703	2.8
France	6,557	100,891	18,138		279	-2,109	0.3	112,415	87	1.7
Germany	3,923	47,281	9,817	^	118	4,075	0.3	92,108	21	2.3
India	32,559	23,773	28,529		21	-5,900	0.1	436,365	397	1.3
United Kingdom	6,660	99,025	38,251		569	7,872	0.6	132,465	156	2.0
United States	38,201	115,392	154,629		467	14,430	1.2	630,560	1,180	1.7

ASEAN+3 and Selected Economies: Confirmed COVID-19 Cases and Deaths

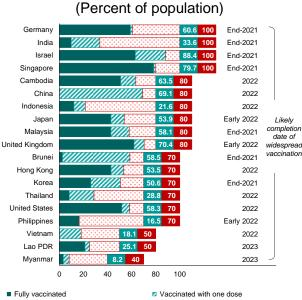
Source: Haver Analytics, sourced from Johns Hopkins University; and AMRO staff calculations.

1/ Values show the 7-day average. 2/ Since January 31, 2020.

ASEAN+3 and Selected Economies: Total Vaccines Administered



ASEAN+3 and Selected Economies: Vaccinations and Aspired Population Coverage

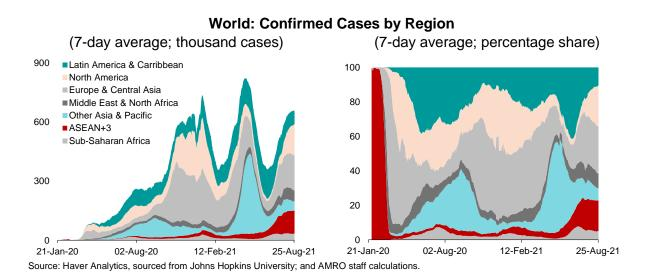


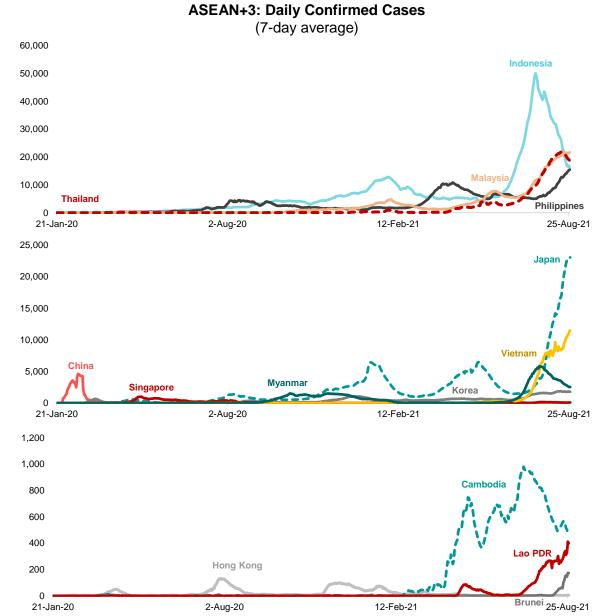
To be vaccinated to reach 2021 target
Aspired 2021 target

Vaccinated with at least one dose

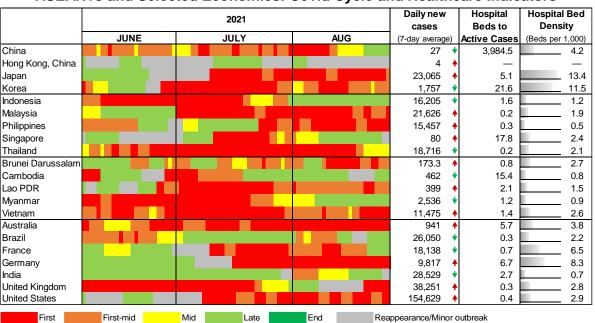
Sources: Our World in Data via Haver Analytics; various media sources; Economist Intelligence Unit; and AMRO staff estimates and calculations. Note: Percent of population vaccinated shows total administered doses divided by two to reflect the two-dose regime of most vaccines—it does not necessarily reflect the actual number of fully vaccinated people. Aspired 2021 targets and completion dates of widespread vaccination are goals, forecasts, or estimates.

and AMRO staff calculations. Note: Single vaccination doses only. This does not measure the number of people vaccinated, as two doses are required with most available vaccines. Data is reported at irregular intervals; numbers show latest available.



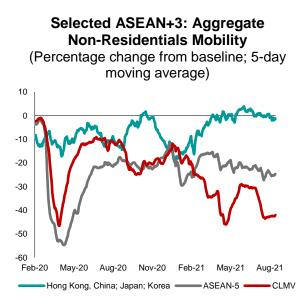


Source: Haver Analytics, sourced from Johns Hopkins University; and AMRO staff calculations.



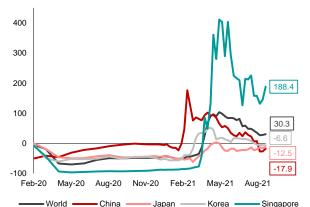
ASEAN+3 and Selected Economies: Covid Cycle and Healthcare Indicators

Sources: Haver Analytics, sourced from John Hopkins University; World Health Organization; and AMRO staff calculations. Note: Based on Hinojales, Oeking, and Ong. 2020. "Where are We in the Covid Cycle?" AMRO Analytical Note, Singapore, April 27; and Oeking. 2021. "Crushing Waves: Diving into the Covid Cycle" AMRO Analytical Note, Singapore, February 4.



Sources: Haver Analytics, sourced from Google COVID-19 Community Mobility reports; and AMRO staff calculations. Note: Baseline refers to the median value of the corresponding day in the period Jan 3–Feb 6, 2020. "Non-residentials" refer to the aggregated mobility data for places such as groceries and pharmacies, retail and recreation facilities, transit station and workplaces. ASEAN-5 = Indonesia, Malaysia, the Philippines, Thailand, and Singapore. CLMV = Cambodia, Lao PDR, Myanmar, and Vietnam.

World and Selected ASEAN+3: Weekly Scheduled Flight Seats (Percent year-over-year)



Sources: Official Aviation Guide; and AMRO staff calculations. Note: Scheduled seat capacity data until November 2020 are on monthly basis, and on weekly basis thereafter.