

Friday, October 08, 2021 Data as of October 07, 2021

Total Confirmed Cases and Deaths

Worldwide	ASEAN+3	Plus-3	ASEAN		
236,749,408	14,553,021	2,146,187	12,406,834		
Cases	Cases	Cases	Cases		
4,834,268	292,047	25,275	266,772		
Deaths	Deaths	Deaths	Deaths		

Source: Haver Analytics, sourced from Johns Hopkins University; and AMRO staff calculations.

Recent Developments

Global News

- Confirmed cases continued to <u>decline globally</u>, <u>except in Eastern Europe</u>. Most of the hard-hit nations, including **Russia**, **Romania**, **Ukraine**, have low vaccination rates.
- United Kingdom will ease travel restrictions for travelers from 47 countries, including Indonesia, Myanmar, Philippines and Thailand beginning October 11.

Regional News

- Singapore will <u>launch a Vaccinated Travel Lane (VTL) arrangement with Korea from</u> <u>November 15</u>. Fully vaccinated travellers with negative PCR test will not need to serve quarantine. <u>VTL scheme with the **United States**</u> will be introduced <u>before end-2021</u>.
- Japan <u>bought an additional 120 million doses of Pfizer-BioNTech vaccines</u> that will mostly be used for booster shots.
- Lao PDR is <u>considering allowing COVID-19 patients with mild or no symptoms to self-</u> isolate at home, to preserve healthcare capacity.
- Malaysia <u>approved the use of Pfizer-BioNTech vaccine as a booster dose for adults</u> <u>aged 18 and above</u>, at least six months after their second dose. The booster shots are not compulsory but highly recommended for those in vulnerable and high-risk groups.
- Vietnam is planning to reopen key tourist destinations to vaccinated visitors from lowrisk countries from December. Full resumption of tourism is targeted for June 2022.

Vaccine News

- Pfizer-BioNTech is seeking <u>emergency use authorization from the **United States** for the <u>use of their vaccines for 5- to 11-year-olds</u>.</u>
- Sweden and Denmark have paused the use of the Moderna vaccine for all young adults and children. Finland has paused the use for men under 20 years old. A study involving these countries and Norway found that men under the age of 30 who received Moderna vaccine had a slightly higher risk than others of developing myocarditis.

Economy	Total Cases	Cases per 1M	New Cases ¹	New Cases ¹	New Cases per	ΔNew	Δ% New	Total	New	Fatality
	('000)	Population		since 2020 ²	1M Pop. ¹	Cases ¹	Cases ¹	Deaths	Deaths ¹	Rate (%)
Global	236,749		425,417			-26,680	0.2	4,834,268	7,221	2.0
ASEAN+3	14,553		45,630		•	-15,267	0.3	292,047	605	2.0
Plus-3	2,146		3,111	^		-1,493	0.1	25,275	38	1.2
ASEAN	12,407		42,518	^	•	-13,774	0.3	266,772	567	2.2
China	96	69	28	1	0	-3	0.0	4,636	0	4.8
Hong Kong, China	12	1,605	5	1 m	1	-2	0.0	213	0	1.7
Japan	1,710	13,594	1,050	^	8	-854	0.1	17,872	30	1.0
Korea	328	6,300	2,029	ئىر	39	-634	0.6	2,554	8	0.8
Indonesia	4.224	15.654	1,340	λ.	5	-595	0.0	142,494	79	3.4
Malaysia	2.314	69.647	9,719		293	-2.998	0.0	27.113	111	1.2
Philippines	2,623	23,836	10.422		293 95	-2,998	0.4	38,828	76	1.2
Singapore	2,623	23,030	2,906		510	-6,037 955	2.8	30,020 136	6	0.1
Thailand	1.678	20,495	2,906	~~	157	-577	0.7		99	1.0
Thalland	1,678	24,075	10,689		157	-577	0.7	17,418	99	1.0
Brunei Darussalam	8.26	18,319	164	V	363	-55	2.2	62	3	0.8
Cambodia	114.15	6,818	214	بهر	13	-648	0.2	2,441	17	2.1
Lao PDR	26.88	3,699	433	لىر	60	-24	1.7	23	1	0.1
Myanmar	474.42	8,888	1,478	^	28	-47	0.3	18,034	43	3.8
Vietnam	826.84	8,577	5,155	^	53	-3,748	0.6	20,223	132	2.4
Australia	123	4.719	2,198	. /	85	307	1.9	1,405	13	1.1
Brazil	21,533	101,869	15,069	- mont	71	-1.916	0.1	599,810	437	2.8
France	7.039	108,298	27.838	1	428	23.142	-2.2	116.957	352	1.7
Germany	4.296	51.772	8.015		97	23,142	0.2	94.117	57	2.2
India	33,894	24.748	18,229	~~~~~~~~~~~~~~~~~~~~~~~~~~~~~~~~~~~~~~~	13	-6.328	0.2	449.856	217	1.3
United Kingdom	8.084	120.204	39,612		589	5.160	0.1	137.818	165	1.7
United States	43,953	132.768	99,442		300	-12,277	1.2	706.707	1.707	1.6
Office Olaco	+0,000	132,700	33,442			12,211	1.2	100,101	1,707	1.0

ASEAN+3 and Selected Economies: Confirmed COVID-19 Cases and Deaths

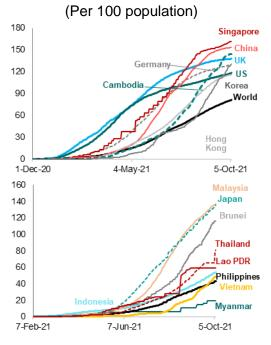
Source: Haver Analytics, sourced from Johns Hopkins University; and AMRO staff calculations.

1/ Values show the 7-day average. 2/ Since January 31, 2020.

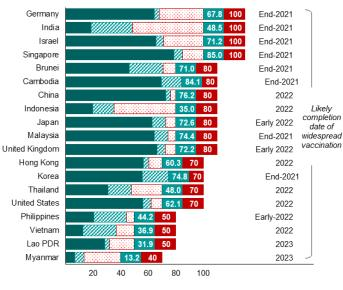
ASEAN+3 and Selected Economies: Total Vaccines Administered

ASEAN+3 and Selected Economies: Vaccinations and Aspired Population Coverage

(Percent of population)



is and Aspired Population (



Fully vaccinated
 To be vaccinated to
 Aspired 2021 target

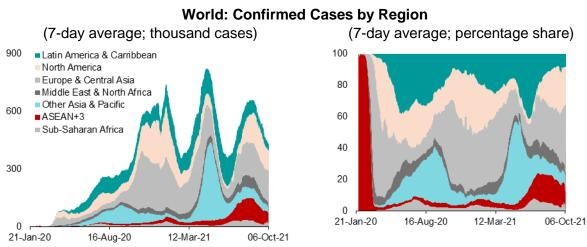
Vaccinated with one dose

To be vaccinated to reach 2021 target
Vaccinated with at least one dose

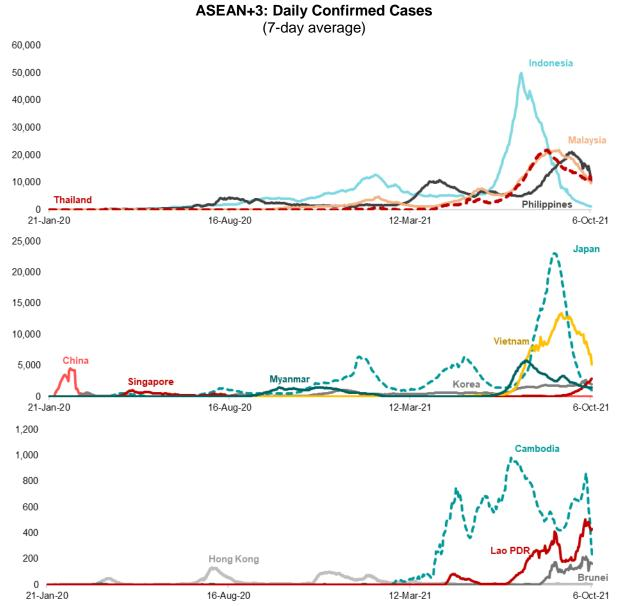
 Sources: Our World in Data via Haver Analytics; various media sources; Economist Intelligence Unit; and AMRO staff estimates and calculations.
 Note: Percent of population vaccinated shows total administered doses divided by two to reflect the two-dose regime of most vaccines—it does not necessarily reflect the actual number of fully vaccinated people. Aspired 2021 targets and completion dates of widespread vaccination are goals, forecasts, or estimates.

Source: Haver Analytics, sourced from Our World in Data; and AMRO staff calculations.

Note: Single vaccination doses only. This does not measure the number of people vaccinated, as two doses are required with most available vaccines. Data is reported at irregular intervals; numbers show latest available.



Source: Haver Analytics, sourced from Johns Hopkins University; and AMRO staff calculations.



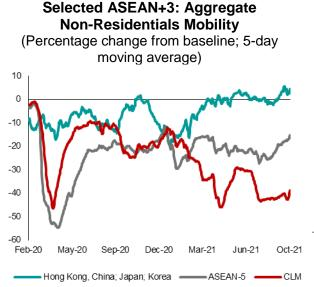
Source: Haver Analytics, sourced from Johns Hopkins University; and AMRO staff calculations.

3

	2021					Daily new cases	to Active	Hospital Bed Density	
	JUNE	JULY	AUG	SEP	ОСТ	(7-day average)	Cases	(Beds per 1,000)	
China						28	6,123.5	4.2	
Hong Kong, China						5 🕇		—	
Japan						1,050	93.5	13.4	
Korea						2,029	16.8	11.5	
Indonesia						1,340 📢	1.4	1.2	
Malaysia						9,719 📢	0.3	1.9	
Philippines						10,422 📢	0.2	0.5	
Singapore						2,906	0.4	2.4	
Thailand						10,689 📢	0.2	2.1	
Brunei Darussalam						163.7	0.4	2.7	
Cambodia						214	4.6	0.8	
Lao PDR						433 📢	1.5	1.5	
Myanmar						1,478	5.0	0.9	
Vietnam						5,155	1.5	2.6	
Australia						2,198 4	2.3	3.8	
Brazil						15,069	0.3	2.2	
France						27,838	2.0	6.5	
Germany						8,015 4	4.3	8.3	
India						18,229	5.9	0.7	
United Kingdom						39,612	0.3	2.8	
United States						99,442	0.4	2.9	
First	First-mid	Mid	Late	End	Reap	pearance/Minor o	utbreak		

ASEAN+3 and Selected Economies: Covid Cycle and Healthcare Indicators

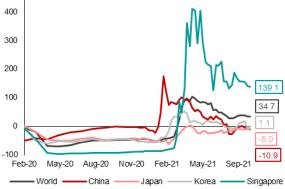
Sources: Haver Analytics, sourced from John Hopkins University; World Health Organization; and AMRO staff calculations. Note: Based on Hinojales, Oeking, and Ong. 2020. "Where are We in the Covid Cycle?" AMRO Analytical Note, Singapore, April 27, and Oeking. 2021. "Crushing Waves: Diving into the Covid Cycle?" AMRO Analytical Note, Singapore, February 4.



Sources: Haver Analytics, sourced from Google COVID-19 Community Mobility reports; and AMRO staff calculations. Note: Baseline refers to the median value of the corresponding day in the period Jan 3-Feb 6, 2020. "Non-residentials" refer to the aggregated mobility data for places such as groceries and pharmacies, retail and recreation facilities, transit station and workplaces. ASEAN-5 = Indonesia, Malaysia, the Philippines, Thailand, and Singapore. CLMV = Cambodia, Lao PDR, Myanmar, and Vietnam.

World and Selected ASEAN+3: Weekly Scheduled Flight Seats

(Percent year-over-year)



Sources: Official Aviation Guide; and AMRO staff calculations. Note: Scheduled seat capacity data until November 2020 are on monthly basis, and on weekly basis thereafter.