

Friday, February 11, 2022 Data as of February 10, 2022

Cumulative New Cases and Deaths

| Worldwide | ASEAN+3 | Plus-3 | ASEAN | | |
|--------------------|-------------------|------------------|-------------------|--|--|
| 405,904,465 | 22,474,376 | 5,037,995 | 17,436,380 | | |
| Cases | Cases | Cases | Cases | | |
| 5,788,906 | 348,344 | 31,803 | 316,541 | | |
| Deaths | Deaths | Deaths | Deaths | | |

Source: Haver Analytics, sourced from Johns Hopkins University; and AMRO staff calculations.

Recent Developments

Global News

- A <u>subvariant of Omicron, BA.2, has become the dominant strain</u> in **South Africa**, according to the Africa Centres for Disease Control and Prevention. While it doesn't appear to cause more severe disease than the currently widespread BA.1 strain, scientists from <u>Denmark found evidence that BA.2 is 1.5 times more transmissible</u>.
- **Spain** yesterday <u>ended its mandatory use of face masks outdoors</u>. Masks will continue to be required in indoor public spaces, including public transportation, and where a safe distance of 1.5 meters between people is not possible.

Regional News

- Korea's <u>new cases breached the 50,000-mark for the second day today</u>, driven by the spread of Omicron. Authorities yesterday launched <u>a self-treatment scheme for patients with mild symptoms</u> to free up resources for more severe cases.
- Japan yesterday <u>extended the COVID-19 quasi-state of emergency covering Tokyo</u> and 12 other prefectures for three weeks to March 6. Starting tomorrow, 36 of Japan's 47 prefectures will be included in the quasi-emergency list.
- The Philippines reopened to foreign travellers yesterday for the first time in almost two years. Tourists from 157 economies that have a no-visa arrangement are allowed to enter, as long as they are fully vaccinated and can show a negative test result.

Vaccine News

- In **Japan**, health authorities yesterday gave <u>fast-track approval to Paxlovid</u>, Pfizer's oral treatment, for use on <u>patients aged 12 years and above with mild to moderate</u> <u>symptoms</u>. Japan is set to receive 2 million courses of Paxlovid this year.
- US biotech firm Novavax reported yesterday that its two-dose vaccine showed 82 percent efficacy in late-stage trials involving teens aged 12 to 17. The Delta variant was the dominant strain when the trials were being conducted.
- The **United States** is reportedly <u>planning to vaccinate children under the age of 5 as</u> <u>early as the last week of February</u>. The Pfizer-BioNTech vaccine will likely be used.

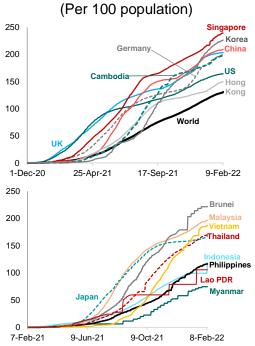
| Foonomy | Total Cases | Cases per 1M | New | New Cases ¹ | New Cases | ΔNew | Δ% New | Total | New | Fatality |
|-------------------|-------------|--------------|--------------------|-------------------------|--------------------------|--------------------|--------------------|-----------|---------------------|----------|
| Economy | ('000) | Population | Cases ¹ | since 2020 ² | per 1M Pop. ¹ | Cases ¹ | Cases ¹ | Deaths | Deaths ¹ | Rate (%) |
| Global | 405,904 | | 2,481,123 | | | -629,143 | 0.6 | 5,788,906 | 10,778 | 1.4 |
| ASEAN+3 | 22,474 | | 222,281 | | | 56,084 | 1.0 | 348,344 | 410 | 1.5 |
| Plus-3 | 5,038 | | 137,698 | 1 | | 33,683 | 3.1 | 31,803 | 152 | 0.6 |
| ASEAN | 17,436 | | 84,582 | | 1 | 22,401 | 0.5 | 316,541 | 258 | 1.8 |
| China | 107 | 76 | 71 | t | 0 | 14 | 0.1 | 4,636 | 0 | 4.3 |
| Hong Kong, China | 16 | 2,106 | 295 | | 39 | 215 | 2.0 | 216 | 0 | 1.3 |
| Japan | 3,676 | 29,230 | 93,814 | 1 | 746 | 10,089 | 2.9 | 19,939 | 126 | 0.5 |
| Korea | 1,239 | 23,807 | 43,519 | | 836 | 23,365 | 4.1 | 7,012 | 25 | 0.6 |
| Indonesia | 4.580 | 16,972 | 23,659 | | 88 | 8.628 | 0.5 | 144,719 | 44 | 3.2 |
| Malaysia | 2.975 | 89,564 | 12,520 | | 377 | 7,181 | 0.4 | 32,075 | 11 | 1.1 |
| Philippines | 3,628 | 32,966 | 6.016 | | | -7,129 | 0.2 | 54,783 | 88 | 1.5 |
| Singapore | 440 | 77,103 | 10.452 | | 1.833 | 5.681 | 2.6 | 882 | 3 | 0.2 |
| Thailand | 2,561 | 37,655 | 12,212 | | 180 | 3,618 | 0.5 | 22,387 | 20 | 0.9 |
| | | | | | | | | | | |
| Brunei Darussalam | 19.47 | 43,177 | 397 | | 881 | 328 | 2.2 | 98 | 0 | 0.5 |
| Cambodia | 122.47 | 7,315 | 141 | ^ | . 8 | 93 | 0.1 | 3,015 | 0 | 2.5 |
| Lao PDR | 138.01 | 18,994 | 387 | | 53 | -66 | 0.3 | 584 | 4 | 0.4 |
| Myanmar | 541.90 | 10,152 | 714 | | . 13 | 395 | 0.1 | 19,310 | 0 | 3.6 |
| Vietnam | 2,430.68 | 25,213 | 18,084 | ^ | 188 | 3,672 | 0.8 | 38,688 | 89 | 1.6 |
| Australia | 2,854 | 109,880 | 25,312 | | 974 | -6,067 | 0.9 | 4,479 | 58 | 0.2 |
| Brazil | 27,136 | 128,376 | 146,808 | | 695 | -41,492 | 0.6 | 636,338 | 862 | 2.3 |
| France | 20,834 | 320,556 | 169,274 | | 2,604 | -109,651 | 0.8 | 131,421 | 7,172 | 0.6 |
| Germany | 12,068 | 145,443 | 192,110 | <i>\</i> | 2,315 | 14,104 | 1.7 | 119,685 | 168 | 1.0 |
| India | 42,478 | 31,016 | 75,050 | | 55 | -114,951 | 0.2 | 506,520 | 924 | 1.2 |
| United Kingdom | 18,288 | 271,916 | 97,127 | | 1,444 | -97,496 | 0.5 | 159,713 | 283 | 0.9 |
| United States | 76,901 | 232,292 | 207,898 | | 628 | -151,855 | 1.2 | 911,003 | 2,585 | 1.2 |

ASEAN+3 and Selected Economies: COVID-19 Cases and Deaths

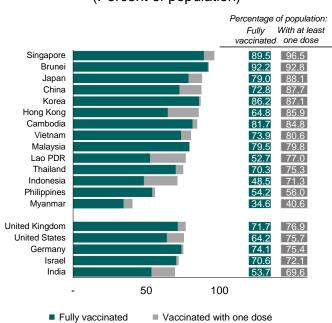
Source: Haver Analytics, sourced from Johns Hopkins University; and AMRO staff calculations.

1/ Values show the 7-day average.2/ Since January 31, 2020.

ASEAN+3 and Selected Economies: Cumulative Vaccines Administered



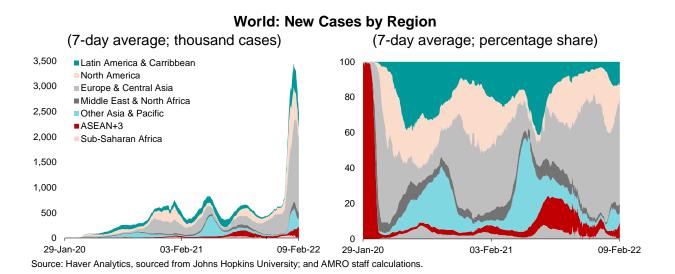
ASEAN+3 and Selected Economies: Vaccination Progress



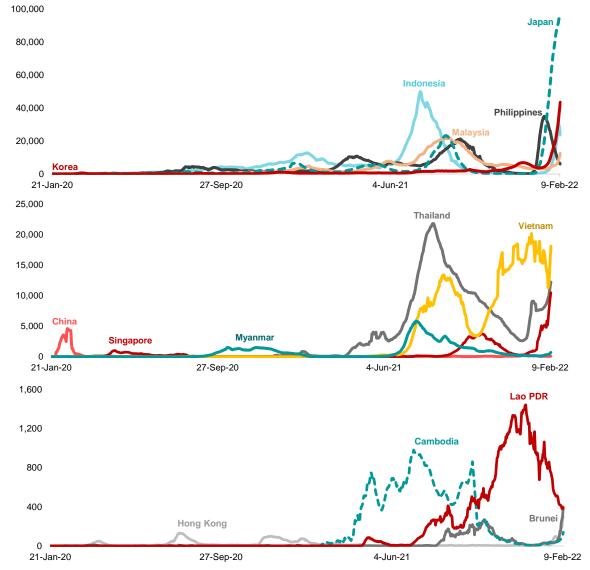
(Percent of population)

Source: Haver Analytics, sourced from Our World in Data; and AMRO staff calculations.

Note: Single vaccination doses only. This does not measure the number of people vaccinated, as two doses are required with most available vaccines. Data is reported at irregular intervals; numbers show latest available. Sources: Our World in Data via Haver Analytics; and AMRO staff calculations. Note: Percent of fully vaccinated population shows the number of people who received all doses prescribed by the vaccination protocol (e.g. one dose of a single-dose vaccine, or two doses of a two-dose vaccine).



ASEAN+3: Daily New Cases (7-day average)



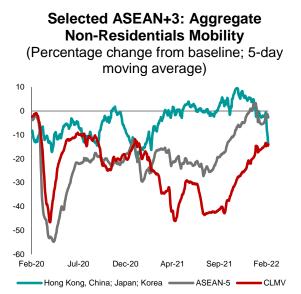
Source: Haver Analytics, sourced from Johns Hopkins University; and AMRO staff calculations.

3

| | 2021 | | 2022 | | Daily new | Hospital | Hospital Bed | |
|-------------------|-----------|----------|------|-----|------------------|--------------|------------------|--|
| | | | | | cases | Beds to | Density | |
| | NOV | DEC | JAN | FEB | (7-day average) | Active Cases | (Beds per 1,000) | |
| China | | | | | 71 🛉 | 4,438.0 | 4.2 | |
| Hong Kong, China | | | | | 295 🛉 | — | — | |
| Japan | | | | | 93,814 🛉 | 1.4 | 13.4 | |
| Korea | | | | | 43,519 🛉 | 1.6 | 11.5 | |
| Indonesia | | | | | 23,659 🛉 | 1.4 | 1.2 | |
| Malaysia | | | | | 12,520 🛉 | 0.8 | 1.9 | |
| Philippines | | | | | 6,016 🔹 | 0.2 | 0.5 | |
| Singapore | | | | | 10,452 🛉 | 0.2 | 2.4 | |
| Thailand | | | | | 12,212 🕴 | 1.0 | 2.1 | |
| Brunei Darussalam | | | | | 397 🛉 | 0.6 | 2.7 | |
| Cambodia | | | | | 141 🛉 | 31.9 | 0.8 | |
| Lao PDR | | | | | 387 🔹 | 1.1 | 1.5 | |
| Myanmar | | | | | 714 🛉 | 7.9 | 0.9 | |
| Vietnam | | | | | 18,084 🕴 | 1.1 | 2.6 | |
| Australia | | | | | 25,312 🔹 | 0.1 | 3.8 | |
| Brazil | | | | | 146,808 🔹 | 0.1 | 2.2 | |
| France | | | | | 169,274 🔹 | 0.1 | 6.5 | |
| Germany | | | | | 192,110 🛉 | 0.2 | 8.3 | |
| India | | | | | 75,050 🔹 | 0.2 | 0.7 | |
| United Kingdom | | | | | 97,127 🔹 | 0.1 | 2.8 | |
| United States | | | | | 207,898 🔸 | 0.1 | 2.9 | |
| First | First-mid | Mid Late | End | F | Reappearance/Min | or outbreak | | |

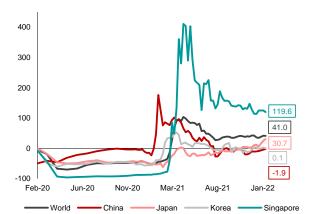
ASEAN+3 and Selected Economies: Covid Cycle and Healthcare Indicators

Sources: Haver Analytics, sourced from John Hopkins University; World Health Organization; and AMRO staff calculations. Note: Based on Hinojales, Oeking, and Ong. 2020. "Where are We in the Covid Cycle?" AMRO Analytical Note, Singapore, April 27, and Oeking. 2021. "Crushing Waves: Diving into the Covid Cycle" AMRO Analytical Note, Singapore, February 4.



Sources: Haver Analytics, sourced from Google COVID-19 Community Mobility reports; and AMRO staff calculations. Note: Baseline refers to the median value of the corresponding day in the period Jan 3–Feb 6, 2020. "Non-residentials" refer to the aggregated mobility data for places such as groceries and pharmacies, retail and recreation facilities, transit station and workplaces. ASEAN-5 = Indonesia, Malaysia, the Philippines, Thailand, and Singapore. CLMV = Cambodia, Lao PDR, Myanmar, and Vietnam. Starting October 21, 2021, the CLMV aggregate excludes Vietnam due to missing/ non-reported data. World and Selected ASEAN+3: Weekly Scheduled Flight Seats

(Percent year-over-year)



Sources: Official Aviation Guide; and AMRO staff calculations. Note: Scheduled seat capacity data until November 2020 are on monthly basis, and on weekly basis thereafter. Data as of January 10, 2022.