

COVID Monitor

Friday, May 06, 2022 Data as of May 05, 2022

Cumulative New Cases and Deaths

| Worldwide | ASEAN+3 | Plus-3 | ASEAN | | |
|--------------------|-------------------|-------------------|-------------------|--|--|
| 516,170,922 | 58,348,972 | 26,884,388 | 31,464,584 | | |
| Cases | Cases | Cases | Cases | | |
| 6,247,502 | 416,527 | 67,416 | 349,111 | | |
| Deaths | Deaths | Deaths | Deaths | | |

Source: Haver Analytics, sourced from Johns Hopkins University; and AMRO staff calculations.

Recent Developments

Global News

- The World Health Organization yesterday reported that <u>there were nearly 15 million</u> <u>deaths associated with COVID-19 in 2021, or about 3 times more than the official tally</u>. The higher count included those who died indirectly from COVID-19, and those missed in economies with inadequate reporting, among others.
- South Africa recorded <u>at least 9,700 new infections yesterday, with a positivity rate of 25.9 percent</u>. While two Omicron sub-variants, BA.4 and BA.5, are driving the recent spike, scientists highlighted that <u>vaccines remain effective against these two lineages</u>.

Regional News

- In China, Beijing on Wednesday <u>closed at least 40 of its metro stops and about 150</u> <u>bus routes to prevent the transmission of COVID-19</u>. Those living in "controlled" areas, including in "high" or "medium" risk areas, must stay within city limits.
- Korea's reported <u>daily new infections fell to about 27,000 today, from above 40,000</u> <u>the previous day</u>. While authorities expect the decline to continue in the next few weeks, they remain on alert after confirming the first case of a highly contagious Omicron sub-variant, BA.2.12.1, early this week among arrivals from overseas.
- Thailand will be <u>opening "long COVID" clinics in Bangkok hospitals by next week, to</u> provide treatment to those suffering from the virus' long-term effects. Nine clinics will be operational once a week starting Monday, May 9.

Vaccine News

- The **United States** Food and Drug Administration yesterday <u>strictly limited who can</u> receive Johnson & Johnson's COVID-19 vaccine due to a rare but serious risk of blood clots within 2 weeks of inoculation. It should only be given to adults who cannot receive a different brand, or who specifically request for the one-dose vaccine.
- **Pfizer**'s <u>oral antiviral treatment Paxlovid is showing some potential to help patients</u> with long COVID, according to a yet-to-be peer-reviewed report from US-based researchers. Paxlovid is currently only authorised for high-risk individuals, and it must be given early after the onset of their symptoms.

| Economy | Total Cases | Cases per 1M | New | New Cases ¹ | New Cases | ΔNew | ∆% New | Total | New | Fatality |
|---------------------|-------------|------------------|--------------------|-------------------------|--------------------------|--------------------|--------------------|--------------|---------------------|----------|
| | ('000) | Population | Cases ¹ | since 2020 ² | per 1M Pop. ¹ | Cases ¹ | Cases ¹ | Deaths | Deaths ¹ | Rate (%) |
| Global | 516,171 | | 528,014 | | | -115,314 | 0.1 | 6,247,502 | 2,276 | 1.2 |
| ASEAN+3 | 58,349 | | 87,099 | | | -54,067 | 0.2 | 416,527 | 282 | 0.7 |
| Plus-3 | 26,884 | | 66,838 | ^ | | -38,257 | 0.3 | 67,416 | 139 | 0.3 |
| ASEAN | 31,465 | | 20,261 | | | -15,810 | 0.1 | 349,111 | 143 | 1.1 |
| China | 219 | 156 | 1,456 | 1 | 1 | -631 | 0.7 | 5,153 | 33 | 2.4 |
| Hong Kong, China | 1,206 | 157,920 | 319 | t | 42 | -130 | 0.0 | 9,333 | 7 | 0.8 |
| Japan | 7,995 | 63,574 | 26,468 | ^ | 210 | -13,296 | 0.3 | 29,724 | 31 | 0.4 |
| Korea | 17,465 | 335,500 | 38,595 | | 741 | -24,199 | 0.2 | 23,206 | 69 | 0.1 |
| Indonesia | 6,048 | 22,410 | 238 | | 1 | -258 | 0.0 | 156,340 | 18 | 2.6 |
| Malaysia | 4,454 | 134,075 | 1,542 | ^ | 46 | -2,489 | 0.0 | 35,569 | 5 | 0.8 |
| Philippines | 3,687 | 33,502 | 189 | | 2 | -5 | 0.0 | 60,439 | 25 | 1.6 |
| Singapore | 1,209 | 212,016 | 3,000 | | 526 | 1,068 | 0.3 | 1,344 | 1 | 0.1 |
| Thailand | 4,301 | 63,229 | 10,944 | | 161 | -2,766 | 0.3 | 28,914 | 92 | 0.7 |
| Damai Damaa dam | 1.10 | 045 540 | | • | 010 | | 0.4 | 040 | | 0.0 |
| Brunei Darussalam | 142 136 | 315,548 | 98 3 | | 216 0 | -32 -11 | 0.1 | 218 | 0 | 0.2 |
| Cambodia Lao PDR | 208 | 8,139 | 3 212 | | 29 | -11 -264 | 0.0 | 3,056 748 | 0 | 0.4 |
| Myanmar | 208 613 | 28,677 11,483 | 17 | | 0 | -204 | 0.0 | 19,434 | 0 | 3.2 |
| Vietnam | 10,667 | 110,643 | 4,017 | | 42 | -3 -11,050 | 0.0 | 43,049 | 2 | 0.4 |
| | , | , | , | | | , | | , | | |
| Australia | 6,172 | 237,599 | 40,325 | t | 1,552 | 895 | 0.7 | 7,453 | 38 | 0.1 |
| Brazil | 30,524 | 144,407 | 15,038 | | 71 | 2,425 | 0.0 | 664,131 | 95 | 2.2 |
| France | 28,071 | 431,897 | 41,585 | h | 640 | -20,778 | 0.1 | 143,298 | 111 | 0.5 |
| Germany | 25,215 | 303,882 | 72,063 | A | 868 | -28,582 | 0.3 | 136,339 | 150 | 0.5 |
| India | 43,095 | 31,466 | 3,252 | | 2 | 430 | 0.0 | 524,002 | 36 | 1.2 |
| United Kingdom | 22,280 | 331,284 | 36,367 | | 541 | 19,736 | 0.2 | 176,626 | 276 | 0.8 |
| United States | 81,054 | 244,837 | 57,075 | | 172 | 3,587 | 1.2 | 992,194 | 536 | 1.2 |

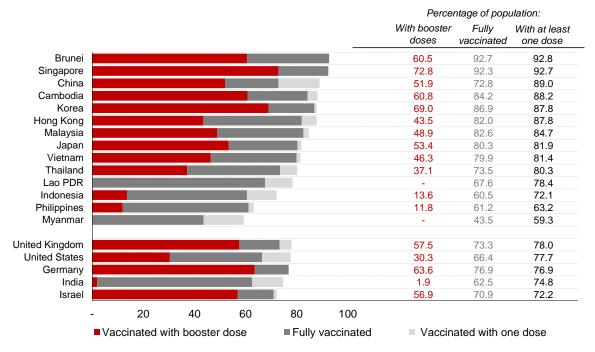
ASEAN+3 and Selected Economies: COVID-19 Cases and Deaths

Source: Haver Analytics, sourced from Johns Hopkins University; and AMRO staff calculations.

1/ Values show the 7-day average.

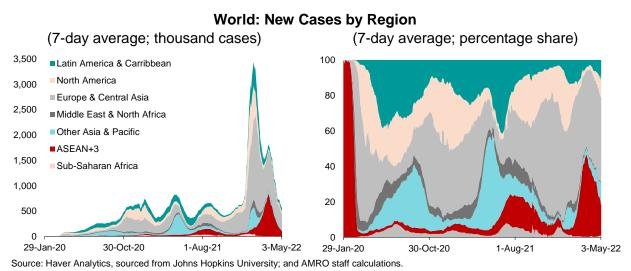
2/ Since January 31, 2020.

ASEAN+3 and Selected Economies: Vaccination Coverage Status (Percent of population)

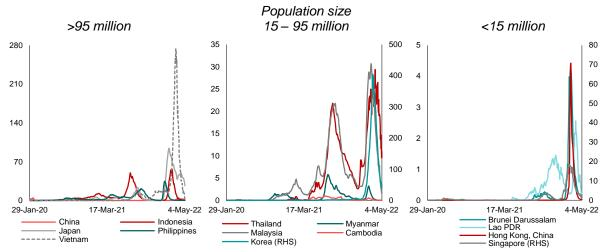


Sources: Our World in Data via Haver Analytics; and AMRO staff calculations.

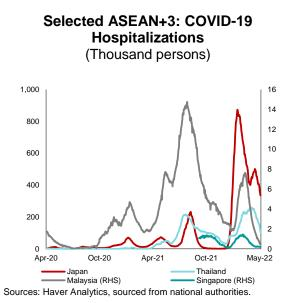
Note: Percent of fully vaccinated population shows the number of people who received all doses prescribed by the vaccination protocol (e.g. one dose of a single-dose vaccine, or two doses of a two-dose vaccine). In the event of discrepancy between data from Our World in Data and national authorities, data from national authorities take precedence.



ASEAN+3: Daily New Cases by Size of Population (7-day average; thousand cases)



Source: Haver Analytics, sourced from Johns Hopkins University; and AMRO staff calculations. Note: For ease of comparability, ASEAN+3 economies are grouped by population size.



Selected ASEAN+3: Aggregate Non-Residentials Mobility (Percentage change from baseline; 5-day



Sources: Haver Analytics, sourced from Google COVID-19 Community Mobility reports; and AMRO staff calculations. Note: Baseline refers to the median value of the corresponding day in the period Jan 3–Feb 6, 2020. "Non-residentials" refer to the aggregated mobility data for places such as groceries and pharmacies, retail and recreation facilities, transit station and workplaces. ASEAN-5 = Indonesia, Malaysia, the Philippines, Thailand, and Singapore. CLMV = Cambodia, Lao PDR, Myanmar, and Vietnam (Vietnam data only up to October 21, 2021).

3