

Friday, September 09, 2022 Data as of September 08, 2022

Cumulative New Cases and Deaths

Worldwide	ASEAN+3	Plus-3	ASEAN		
607,453,554	79,913,208	45,686,104	34,227,104		
Cases	Cases	Cases	Cases		
6,510,622	439,653	84,486	355,167		
Deaths	Deaths	Deaths	Deaths		

Source: Haver Analytics, sourced from Johns Hopkins University; and AMRO staff calculations.

Recent Developments

Global News

- As of yesterday, worldwide <u>new cases have fallen by about 12 percent on a week-on-week basis</u>, the fourth straight week of decline. Global deaths have also eased, albeit at a slower pace of about 5 percent.
- Australia has <u>lifted its mask mandate on domestic and inbound international flights</u> effective today. Health authorities will shift to weekly reporting of COVID-19 statistics by tomorrow, with the first weekly report to be issued on September 16.
- **Germany** will soon <u>drop mask requirements on commercial flights</u>. Instead, authorities will focus on enforcing face-and-mouth coverings for those using public transport.

Regional News

- **China** is <u>tightening COVID-19 restrictions on domestic travel beginning tomorrow until</u> <u>the end of October</u>. All passengers on planes, trains, interprovincial buses, and ferries are required to show a negative PCR test result from the previous 48 hours.
- Hong Kong will <u>include kids aged five and above in its vaccine pass scheme by the</u> <u>end of this month to help boost vaccination coverage</u>. Children aged 5 to 11 will be required to have one dose starting September 30, and two doses by November 30.
- Indonesia is aiming to begin preparations for a phased pandemic-to-endemic transition by early 2023, especially if the domestic virus situation remains well under control until end of this year.
- Malaysia has <u>scrapped its indoor mask rule earlier this week, in line with its transition</u> to the endemic phase of COVID-19. Premise owners, nonetheless, may still enforce rules requiring their visitors to wear masks.

Vaccine News

- China last weekend <u>approved for emergency use the world's first inhalable COVID-19</u> <u>vaccine—called Convidecia Air—to be administered as a booster</u>. Developed by CanSino Biologics, the dose will be given through a nebulizer.
- India <u>approved a home-grown, nasally-administered vaccine</u> last Tuesday, developed by Bharat Biotech. It has been allowed as a primary dose, but not as a booster.

Economy	Total Cases	Cases per 1M	New	New Cases ¹	New Cases	ΔNew	∆% New	Total	New	Fatality
	('000)	Population	Cases ¹	since 2020 ²	per 1M Pop. ¹	Cases ¹	Cases ¹	Deaths	Deaths ¹	Rate (%)
Global	607,454		533,136	^		-80,418	0.1	6,510,622	1,918	1.1
ASEAN+3	79,913		210,166	t		-59,232	0.3	439,653	390	0.6
Plus-3	45,686		196,267	t	1	-57,754	0.4	84,486	340	0.2
ASEAN	34,227		13,899	.		-1,478	0.0	355,167	51	1.0
China	246	175	358	<u>ا</u> ــــــــــــــــــــــــــــــــــــ	0	-7	0.1	5,226	0	2.1
Hong Kong, China	1,623	212,584	10,241	t_	1,341	1,182	0.6	9,769	10	0.6
Japan	19,883	158,103	111,878		890	-44,941	0.6	42,110	267	0.2
Korea	23,934	459,773	73,789	\	1,417	-13,988	0.3	27,381	63	0.1
Indonesia	6,385	23,660	3,177		. 12	-901	0.0	157,729	20	2.5
Malaysia	4,800	144,477	2,098		63	-272	0.0	36,270	6	0.8
Philippines	3,899	35,431	2,132	L	. 19	-280	0.1	60,458	0	1.6
Singapore	1,854	325,229	1,881	\	330	-127	0.1	1,601	1	0.1
Thailand	4,665	68,592	1,483		. 22	-226	0.0	32,503	22	0.7
Brunei Darussalam	223	494,588	402		891	402	0.2	225	0	0.1
Cambodia	138	8.225	9		1	-10	0.0	3.056	Ő	2.2
Lao PDR	215	29,567	95		13	13	0.0	757	0	0.4
Myanmar	616	11.544	128		2	22	0.0	19.442	Ő	3.2
Vietnam	11,432	118,579	2,495	L	26	-99	0.0	43,126	1	0.4
Australia	10.111	389,266	8,506	i n	327	-2,195	0.1	14.359	51	0.1
Brazil	34.478	163,110	6,812	h	327	-2,195	0.0	684,425	66	2.0
France	33,699	518,498	15,429		237	-4,304	0.0	150.960	41	0.4
Germany	32,422	390.736	29,086		351	-212	0.0	148.217	82	0.4
India	32,422 44.485	32.481	29,086 6,032		4	-966 -1,587	0.0	528.121	02 27	1.2
United Kingdom	44,465 23,772	353,453	35,674		530	-1,567 31,543	0.0	206.751	209	0.9
United States	23,772 94,079	284,183	55,674 64,467		195	-17,947	0.2	1,044,143	380	1.1

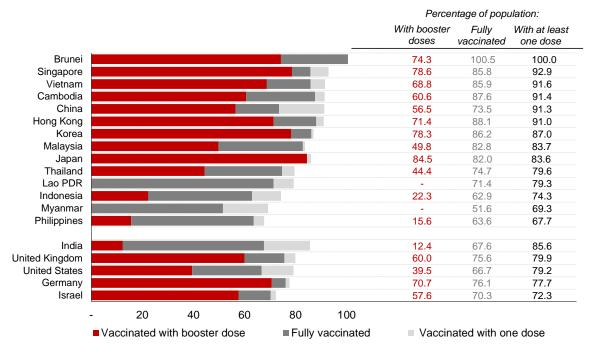
ASEAN+3 and Selected Economies: COVID-19 Cases and Deaths

Source: Haver Analytics, sourced from Johns Hopkins University; and AMRO staff calculations.

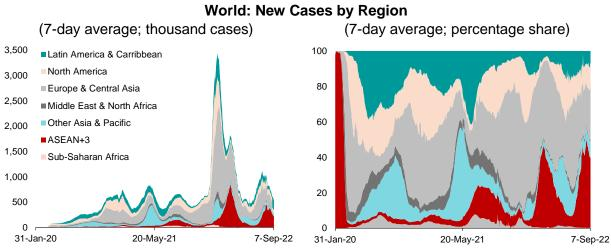
1/ Values show the 7-day average.

2/ Since January 31, 2020.

ASEAN+3 and Selected Economies: Vaccination Coverage Status (Percent of population)

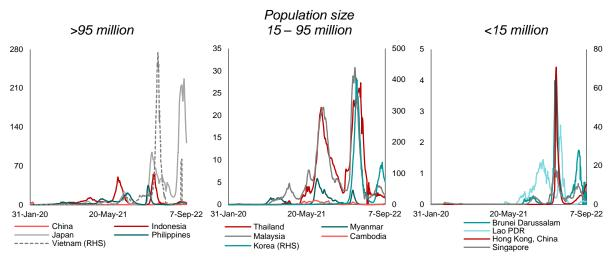


Sources: Our World in Data via Haver Analytics; and AMRO staff calculations. Note: Percent of fully vaccinated population shows the number of people who received all doses prescribed by the vaccination protocol (e.g. one dose of a single-dose vaccine, or two doses of a two-dose vaccine). In the event of discrepancy between data from Our World in Data and national authorities, data from national authorities take precedence.

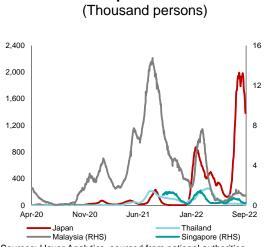


Source: Haver Analytics, sourced from Johns Hopkins University; and AMRO staff calculations.

ASEAN+3: Daily New Cases by Size of Population (7-day average; thousand cases)



Source: Haver Analytics, sourced from Johns Hopkins University; and AMRO staff calculations. Note: For ease of comparability, ASEAN+3 economies are grouped by population size.

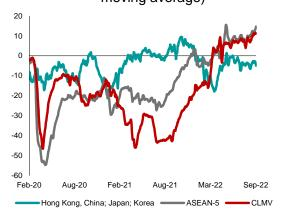


Selected ASEAN+3: COVID-19

Hospitalizations

Sources: Haver Analytics, sourced from national authorities.

Selected ASEAN+3: Aggregate Non-Residentials Mobility (Percentage change from baseline; 5-day moving average)



Sources: Haver Analytics, sourced from Google COVID-19 Community Mobility reports; and AMRO staff calculations. Note: Baseline refers to the median value of the corresponding day in the period Jan 3–Feb 6, 2020. "Non-residentials" refer to the aggregated mobility data for places such as groceries and pharmacies, retail and recreation facilities, transit station and workplaces. ASEAN-5 = Indonesia, Malaysia, the Philippines, Thailand, and Singapore. CLMV = Cambodia, Lao PDR, Myanmar, and Vietnam (Vietnam data only up to October 21, 2021).

3