

Climate Change: How Far along the Green Path are ASEAN+3 Banks?¹

(Oc	tob	er	2	6,	20)2	2	

"The struggle to save the global environment is in one way much more difficult than the struggle to vanquish Hitler, for this time the war is with ourselves.

We are the enemy, just as we have only ourselves as allies."

~ Al Gore 45th Vice President of the United States, 1993–2001

Academy Award, Nobel Prize, and Grammy winner for documentary, *An Inconvenient Truth*

I. Introduction

- 1. Climate change has become a well-recognized threat to financial stability. The establishment and growth of the Network for Greening the Financial System (NGFS) and the Sustainable Banking and Finance Network (SBFN) demonstrate the importance of climate risk issues requiring commitment to mitigation by authorities—and, eventually, banks—to advance sustainable finance.² Indeed, an Ernst & Young/Institute of International Finance survey found that 91 percent of banks' credit risk officers and 96 percent of their board of directors identified climate change as the most important risk over the next five years (Sutcliffe 2021).
- 2. There are two obvious transmission channels through which climate risk can contribute to prudential risk. Institutions that have insured or lent to individuals and corporations that are affected by changes in the environment, or the climate strategies and policies put in place by governments, will likely see higher levels of claims and losses in their portfolios, as set out below:
- Physical risks arise from heavy-pollution fossil fuel industries and forest burning that impact people's health. The associated increase in global temperatures contributes

Prepared by Siang Leng Wong, Laura Grace Gabriella (both Financial Surveillance), and Aziz Durrani (Technical Assistance); reviewed and authorized by Li Lian Ong (Group Head, Financial Surveillance). The views expressed in this note are the authors' and do not necessarily represent those of the AMRO or AMRO management.

The NGFS was created by eight founding central banks and supervisors, including several from among the ASEAN+3 (People's Bank of China (PBC), Hong Kong Monetary Authority (HKMA), and the Monetary Authority of Singapore (MAS)) in 2017, and has since grown to 116 members and 19 observers (of which AMRO is one). The SBFN was established earlier, in 2013, and currently has 72 members from 62 countries.

to shifting weather patterns and more frequent occurrences of typhoons, heatwaves, fires, floods, hurricanes, and storms. The resulting destruction, displacement, and death, along with the disruption of manufacturing capabilities, trade flows, and supply chains, affect borrowers' income streams, growth potential, and even their debt servicing abilities.

• Transition risks arise as society moves towards low-carbon alternatives. Traditional industries that are heavily reliant on fossil fuels are increasingly being shunned or facing greater scrutiny and regulatory burden. Credit ratings for coal companies have already been cut,3 and could spread to oil and gas companies that do not effectively adapt in time (albeit the supply-chain disruption mitigating this for the time being), and eventually affect downstream companies and industries. The changes in asset values and elevated costs of doing business for corporates that have obtained loans from banks portend to rising risks to financial stability.

3. Banks in the ASEAN+3 region are among the most susceptible to climate change risks. In particular:

- Economies in the region face higher physical risks, brought about by a larger number of occurrences of more extreme natural disasters, such as earthquake, tsunami, flood, tropical cyclone and drought, according to the Index for Risk Management.⁴ Longer-term risks, such as coastal floods and the rising sea-level that follow global warming are also disproportionally concentrated in tropical regions, especially in Asia, as gleaned from analyses conducted using satellite LiDAR data (Hooijer and Vernimmen 2021).
- These economies have greater dependence on fossil fuels, from which 79 percent of the energy consumption are derived—higher than the world average of 67 percent in 2015, according to the World Bank. The result is that more intensive transitioning efforts will be necessary in the region, given that petroleum accounts for a majority of its carbon dioxide (CO₂) emissions.
- 4. This note provides a stocktake of the greening efforts by the region's banks.⁵ A multi-pronged analysis incorporating both qualitative and quantitative methods is undertaken, namely:
- Gauging the resilience of banks to physical and transition risks over the longer term—an area often overlooked in conventional financial analyses—using

As an example, Moody's downgraded Indonesia's coal producer, Bumi Resources Tbk, from Caa1 to Caa3, in 2021, with exposure to thermal coal price volatility cited as one of the reasons cited (Moody's 2021a). In June 2022, Standard and Poor's (S&P) downgraded the rating of Australian mining company, BHP Group, following its merger with Woodside Petroleum, citing its risk profile as being highly concentrated in the fossil fuel business (S&P 2022).

Index for Risk Management is an open-source risk assessment data portal for humanitarian crises and disasters, covering the disaster risk profiles of 191 countries. The index ranges from 0–10, where 10 represents the highest level of risks. In 2021, the simple average index for ASEAN+3 countries was 6.0, higher than the average 4.1 for other countries.

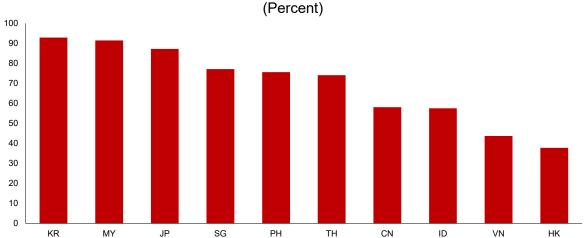
Unless otherwise indicated, the analyses are based on the latest information available as of August 2022. For brevity, Brunei Darussalam and Hong Kong, China are henceforth referred to as "Brunei" and "Hong Kong," respectively.

- Environmental, Social and Governance (ESG) ratings, which take into account the management and mitigation of both risks.
- Measuring banks' exposures to companies emitting greenhouse gasses to gain some insight into the magnitude of transition risks of the former, which comprises assessing the degree of "greening" undertaken by banks in the region, and estimating the amount of loans most exposed to climate change risks.
- Compiling the actions taken by the region's banks to date, and offering
 recommendations, based on best-practice international principles that could close
 some of the identified gaps, and be factored into the surveillance of and regulation by
 relevant supervisory authorities.

II. Banks' ESG Efforts

5. In the absence of an internationally accepted ESG rating benchmark, this note uses the Moody's CreditView database to assess banks' efforts to contribute to mitigating climate change. Moody's ratings could diverge substantially from those of other rating agencies (ESG Investor 2022), but the methodology is selected based on its relatively transparent approach and the comprehensive coverage (Environmental Finance 2022). Although the dataset only captures 111 banks in the ASEAN+3 region, constituting 38 percent of the total number of banks in the Moody's CreditView database, the larger and more systemically important banks are included and more than 60 percent of loans made by banks in the region are captured (Figure 1).

Figure 1. Selected ASEAN+3: Share of Banking Sector Loans with Moody's ESG Ratings, as of August 2022



Sources: Moody's CreditView; national authorities via Haver Analytics; and AMRO staff calculations. Note: The numerator represents loans of banks with Moody's ESG ratings. The denominator refers to total amount of loans in the country's banking sector in 2021. CN = China; HK = Hong Kong; ID = Indonesia; JP = Japan; KR = Korea; MY = Malaysia; PH = Philippines; SG = Singapore; TH = Thailand; VN = Vietnam.

6. **There are three main components to banks' ESG scores.** The ratings are derived from both quantitative information and qualitative judgment (Moody's 2021b, 2022) (Appendix I). "Better" ESG ratings are represented by lower scores (lowest score = 1) and

⁶ The release of guidance by the Basel Committee on Banking Supervision (BCBS) is pending (BCBS 2022a).

Moody's CreditView has information on 291 commercial banks in ASEAN+3. The data used in the analyses are reported as of August 2022.

"Worse" ESG ratings are represented by higher scores (highest score = 5). "Better" ESG rating implies relatively well managed ESG risks in the bank as compared to its peers.

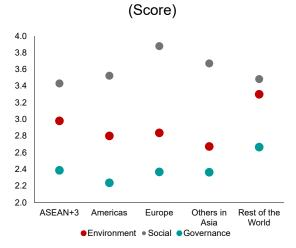
7. Globally, ASEAN+3 banks rank relatively poorly for their overall ESG efforts.

On average, banks in this region have achieved more on the road to sustainability compared to those in Europe, but less so than those in the Americas, the rest of Asia, and the rest of the world (Figure 2). Out of the three ESG categories, ASEAN+3 strength appears to lie in the "G" category, which outscores both "E" and "S" (Figure 3), likely the long-term result of concerted reforms undertaken in the wake of Asian financial crisis. These banks have also issued sustainability reports and integrated climate change risks and control into their decision-making processes (see Section IV), which underpin their stronger "G" ratings. However, "E" appears to be an area of weakness, likely attributable to the region's more adverse exposures to the effects of severe natural and human-caused disasters, and continued general support for higher concentrations of fossil fuel-related companies and projects by governments and banks.8

Figure 2. World: Average ESG Scores of Banks by Region, as of August 2022

(Score) 2.3 2.3 2.2 2.2 2.1 2.0 2.0 ASEAN+3 Americas Europe Others in Rest of the Asia World

Figure 3. World: Average Individual ESG Scores of Banks by Region, as of August 2022



Sources: Moody's CreditView; and AMRO staff calculations. Note: The dataset covers about 472 banks with ESG scores, mostly the larger, publicly listed ones. Simple averages are calculated for the respective regions. The lower the score, the more sustainable the

Sources: Moody's CreditView; and AMRO staff calculations. Note: The dataset covers about 472 banks with ESG scores, mostly the larger, publicly listed ones. Simple averages are calculated for the respective regions.

8. Nonetheless, banks' efforts have surpassed those of other economic sectors in the region. The low scores are underpinned by the outperforming "G" ratings (Figure 4), which suggests that the financial industry is taking the lead in managing the changing needs in the region, including designing effective policies to mitigate carbon emissions and energy consumption. Also, the "E" ratings of banks, as well as firms in other service-related sectors—such as those offering retail and services, and other financial companies—fare relatively better than those of manufacturing firms (Figure 5), given that they have fewer supply-chain-induced carbon footprints.

For example, an estimated 80 percent of the world's new coal-fired power plants are located in five Asian countries, including China, Indonesia, Japan and Vietnam (Kuykendall 2021), contravening the international call to end new fossil fuel investments and deploy funds to renewable energy.

5

Figure 4. ASEAN+3: Average ESG Scores by Sector, as of August 2022

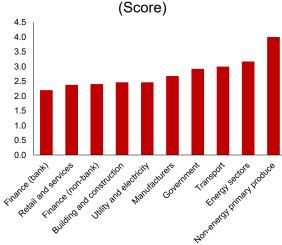
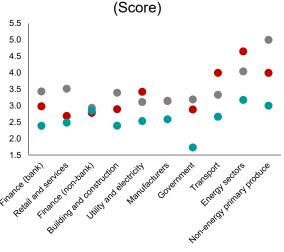


Figure 5. ASEAN+3: Average Individual ESG Scores by Sector, as of August 2022



• Environment • Social • Governance

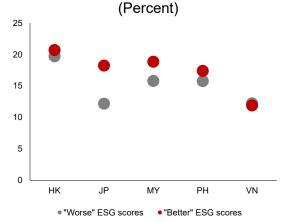
Sources: Moody's CreditView; and AMRO staff calculations. Note: The dataset covers about 377 entities. Simple averages are calculated for the respective industries. Sources: Moody's CreditView; and AMRO staff calculations. Note: The dataset covers about 377 entities. Simple averages are calculated for the respective industries.

9. Stronger commitment to climate change efforts appears to be associated with the more resilient banks in the ASEAN+3. For example:

- Banks with "Better" ESG ratings—with the exception of Vietnam—have, on average, total capital adequacy ratios (CARs) and Tier 1 CARs that are 1–5 percentage points and 0.4–4.8 percentage points higher than the banks with "Worse" ESG scores, respectively (Figures 6 and 7).⁹ In fact, banks with higher-than-average CARs are observed to perform slightly better in all ESG aspects (Figure 8).
- Banks with better-than-average ESG scores, by and large, have lower credit risks, with non-performing loan ratios 0.2–4.6 percentage points lower than those with worse-than-average scores (Figure 9).
- Banks with better ESG scores, excluding the ones in Japan, are generally more
 profitable, with the 10-year annual average return on assets (ROAs) and return on
 equities (ROEs) up to 0.3 percentage points and 4.8 percentage points higher than
 those with worse-off ESG scores (Figures 10 and 11).
- 10. The positive correlation between bank soundness and higher ESG scores could be reflective of banks' overall risk management strategies. The more prudent banks are likely treating physical and transition risks more seriously, alongside the more traditional risk areas. As such, these banks may be more sustainable in the longer term, having better ability to address and withstand different types of shocks, including those related to climate change.

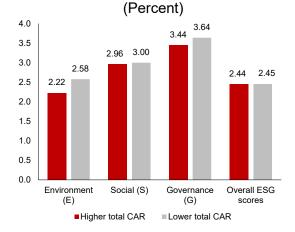
Simple averages of ESG scores (as of August 2022) covering banks in Singapore, China, Indonesia, Korea, Thailand, Hong Kong, Malaysia, the Philippines, Japan, and Vietnam are calculated. However, analysis is not conducted for a few countries in the absence of variations in ESG scores, precluding the separation of banks into two groups.

Figure 6. Selected ASEAN+3: Bank Total CARs, 2021



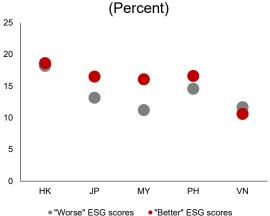
Sources: Moody's CreditView; and AMRO staff calculations. Note: Simple averages are calculated for the respective countries. For banks without CAR information in 2021, the reported CARs in 2020 are used instead. HK = Hong Kong; JP = Japan; MY = Malaysia; PH = Philippines; VN = Vietnam.

Figure 8. Selected ASEAN+3: ESG Scores of Banks with Higher vs Lower Total CARs, 2021



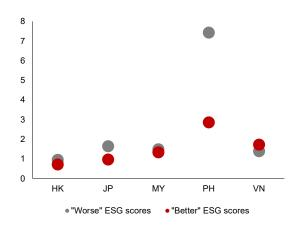
Sources: Moody's CreditView; and AMRO staff calculations. Note: Simple averages covering banks in Hong Kong, Japan, Malaysia, the Philippines, and Vietnam are calculated for the respective categories. The classification into banks with higher and lower than average total CARs is based on 2021 total CAR information. If the data are not available, the reported total CARs in 2020 are used instead.

Figure 7. Selected ASEAN+3: Bank Tier 1 CARs, 2021



Sources: Moody's CreditView; and AMRO staff calculations. Note: Simple averages are calculated for the respective countries. For banks without Tier 1 CAR information in 2021, the reported Tier 1 CARs in 2020 are used instead. HK = Hong Kong; JP = Japan; MY = Malaysia; PH = Philippines; VN = Vietnam.

Figure 9. Selected ASEAN+3: Bank NPL Ratios, 2021 (Percent)

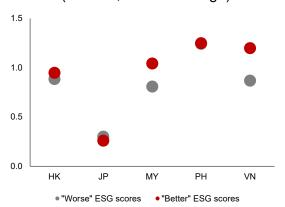


Sources: Moody's CreditView; and AMRO staff calculations. Note: Simple averages are calculated for the respective countries. For banks without NPL ratio information in 2021, the reported NPL ratios in 2020 are used instead. HK = Hong Kong; JP = Japan; MY = Malaysia; PH = Philippines; VN = Vietnam.

11. **Separately, there is no obvious correlation between bank size and overall ESG ratings.** Indeed, the marginally better ratings of the larger banks are predominantly driven by their stronger "G" scores (Figures 12 and 13). The large banks' "E" and "S" scores tend to be weaker, likely due to higher amounts of loan exposures to fossil fuel companies, as highlighted in the Global Coal Exit List (<u>Urgewald 2022</u>). The better "G" scores for these banks could be attributable to stricter regulatory requirements and supervisory scrutiny of their risk management and governance practices, given that most of them are classified as systemically important banks globally and/or domestically. Further, large banks tend to have more available resources than the smaller-to medium sized banks to devote to ESG reports for engagement with stakeholders and in alignment with broad international practices.

Figure 10. Selected ASEAN+3: Bank ROAs, 2012–21

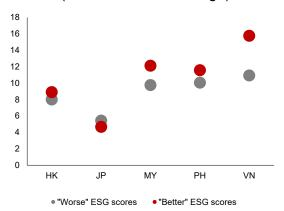
(Percent, annual average)



Sources: Moody's CreditView; and AMRO staff calculations. Note: Simple averages are calculated for the respective countries. For banks without ROA information in 2021, the reported ROAs from 2012–21 are used instead. HK = Hong Kong; JP = Japan; MY = Malaysia; PH = Philippines; VN = Vietnam.

Figure 11. Selected ASEAN+3: Bank ROEs, 2012–21

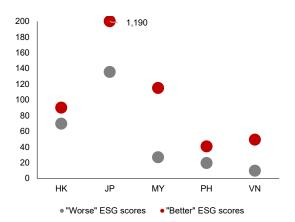
(Percent, annual average)



Sources: Moody's CreditView; and AMRO staff calculations. Note: Simple averages are calculated for the respective countries. For banks without ROE information in 2021, the reported ROEs from 2012 to 2020 are used instead. HK = Hong Kong; JP = Japan; MY = Malaysia; PH = Philippines; VN = Vietnam.

Figure 12. Selected ASEAN+3:
Bank Total Assets, 2021

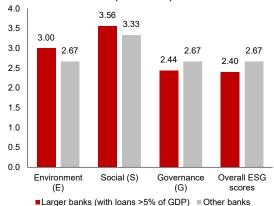
(Billions of US dollars)



Sources: Moody's CreditView; and AMRO staff calculations. Note: Simple averages are calculated for the respective countries. For banks without total assets information in 2021, the reported total assets in 2020 are used instead. HK = Hong Kong; JP = Japan; MY = Malaysia; PH = Philippines; VN = Vietnam.

Figure 13. Selected ASEAN+3: ESG Scores of Large vs Other Banks, as of August 2022

(Percent)



Sources: Moody's CreditView; and AMRO staff calculations. Note: Simple averages covering banks in Hong Kong, Japan, Malaysia, the Philippines, and Vietnam are calculated for the respective categories. The classification into larger and other banks is based on 2021 loans and GDP information. If the data are not available, the loans and GDP information reported in 2020 is used instead.

- 12. Ultimately, the extent of the efforts made by the banking industry toward limiting global warming is difficult to estimate. Hence, this exercise is conducted on a best-effort basis to better understand the greening measures adopted by the region's financial sector. The caveats are that:
- Data points are more extensive for some countries (for example, Korea and Malaysia) but less so for others (for example, Vietnam and Hong Kong).
- The worst-performing banks are more likely to not collect and/or not provide climate risk data, which would introduce a positive bias to the sample set.

8

Interpretation of the data should take into account the possibility of "greenwashing"—
although banks with more positive ESG scores may be reporting and putting in place
climate risk-related policies and governance practices, their comprehensiveness and
accuracy may be questionable.¹⁰

III. Banks' Exposures to Transition Risks

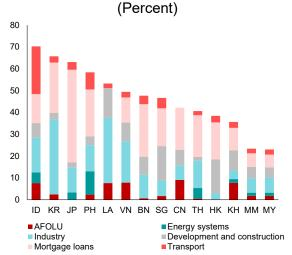
- 13. This section identifies the types of banking sector loans that could be more exposed to transition risks, in an effort to measure the latter in a less subjective manner. The Emissions Database for Global Atmospheric Research (EDGAR) identifies five sectors that could be more affected by climate change: (1) agriculture, forestry, and other land use (AFOLU); (2) buildings; (3) energy systems; (4) industry; and (5) transport, where borrowers may face greater challenges in shifting toward a low-carbon future. Assumptions are necessarily applied to standardize and map the information across these sectors, given the lack of consistency in reporting across countries (Appendix II). Also, in the absence of any granular sectoral breakdown, the estimation of approach to identifying climate-change-related loans may capture those that do not result in significant carbon emissions (for example, administrative offices, product and delivery quality control services of companies involved in goods production value chain).
- 14. **ASEAN+3** banks have significant exposures to climate change-related sectors, mostly in the form of property-related loans. On average, 45 percent of the region's bank loans are exposed to climate change risks (Figure 14), led by Indonesia, Japan, and Korea, with 28 percent of total loans related to the property sector (Figure 15). They comprise construction and mortgage loans, followed by industry (8.2 percent), AFOLU (7.2 percent), transport (1.0 percent), and energy systems (0.5 percent). Although it would ideally be useful to analyze this breakdown at the entity level, this particular analysis is necessarily conducted at the aggregate level in the absence of more specific sectoral disclosures by individual banks.
- 15. However, larger transition risks are attached to other types of loans, as measured by their carbon intensity. ¹² In this context, transition risks are highest for loans to the energy system sector (with an estimated emission per loan level at 62.4 tCO₂ per billion US dollars). Loans to the transport sector (8.8 tCO₂ per billion US dollars) are next, followed by the industry sector (4.1 tCO₂ per billion US dollars) (Figure 16). Banks in some countries (for example, Brunei, Indonesia, and Lao PDR) may be required to expend more in adjustment costs to go green, given their greater susceptibility to impairments from climate change policies and developments (Figure 17).

¹⁰ A number of global banks have been criticized on this issue. For example, HSBC pledged to go carbon neutral but continues to provide significant financing to the global coal industry, particularly across Asia (<u>Williams 2021</u>). A survey in March 2022 by Asia Research and Engagement (ARE) finds that none of the region's banks has taken sufficient action to meet the Paris Agreement objectives and most banks are not aligned with their country's national policies on decarbonization (<u>ARE 2022</u>). The survey also concludes that Asia's banks may have mispriced their exposures to carbon-intensive assets.

¹¹ As an example, "manufacturing" loans in Singapore and "production" loans in Thailand are both listed as "industry" loans in this exercise.

¹² This measure is proposed by Faiella and Lavecchia (2020), given that CO₂ is the primary GHG emitted through human activities (<u>United States Environmental Protection Agency 2022</u>).

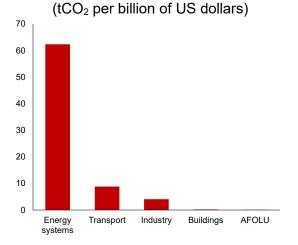
Figure 14. ASEAN+3: Share of Climate Change Related Loans by Country, 2021



Sources: National authorities via Haver Analytics; and AMRO staff calculations.

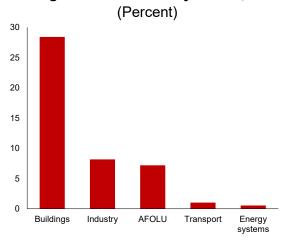
Note: Myanmar's loans are based on information reported in 2020. BN = Brunei; CN = China; HK = Hong Kong; ID = Indonesia; JP = Janan; KH = Cambodia; KR = Korea; LA = Lao PDR; MM = Myanmar; MY = Malaysia; PH = Philippines; SG = Singapore; TH = Thailand; VN = Vietnam.

Figure 16. ASEAN+3: Emissions per Loan by Sector, 2021



Sources: National authorities; and AMRO staff calculations. Note: The computed shares are weighted, based on loan amount in each country and sector. Emissions are based on information reported in 2020, and the computations of shares include Myanmar's loans that depend on information reported in 2020.

Figure 15. ASEAN+3: Share of Climate Change Related Loans by Sector, 2021

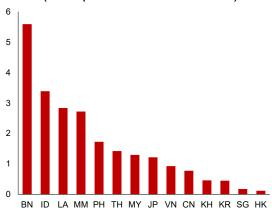


Sources: National authorities via Haver Analytics; and AMRO staff calculations.

Note: The computed shares are weighted, based on the loan amounts in each country and sector. The computations of shares include Myanmar's loans that depend on information reported in 2020.

Figure 17. ASEAN+3: Emissions per Loan by Country, 2021

(tCO₂ per billion of US dollars)



Sources: National authorities; and AMRO staff calculations. Note: The computed shares are weighted, derived using the loan amount in each country and sector. Emissions are based on information reported in 2020. Myanmar's loans are also dependent on information reported in 2020. BN = Brunei; CN = China; HK = Hong Kong; ID = Indonesia; JP = Japan; KH = Cambodia; KR = Korea; LA = Lao PDR; MM = Myanmar; MY = Malaysia; PH = Philippines; SG = Singapore; TH = Thailand; VN = Vietnam.

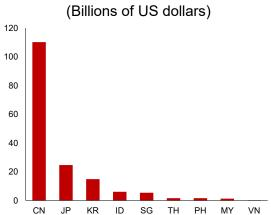
IV. Banks' Ongoing ESG Efforts

16. Based on broad country-level observations, the ASEAN+3 region appears committed to developing green sectors, through even the COVID-19 pandemic. For example, ASEAN+3 governments, central banks, and regulatory authorities linked fiscal stimulus projects to increasing levels of financing for low carbon and renewable sectors (for example, China, Japan, and Korea) and encouraged green research and innovation (for example, Singapore) during the pandemic. Also, government agencies have issued green

bonds and rolled out measures—such as the standardization of green standards and introduction of green bond platforms—to promote debt securities markets (for example, Hong Kong and Malaysia). Several other similar responses and actions have been undertaken across the region (Appendix III).

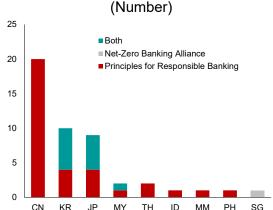
17. **A number of banks in the region have ventured into green financing.** They have been involved in the underwriting or issuance of green bonds, that is, bonds identified by the Climate Bonds Initiative (CBI), where 95 percent of proceeds go to environmental uses (Figure 18). A number of banks in the region are also pledging to work toward a greener environment. To date, 47 ASEAN+3 banks have either become members of the UN Principles for Responsible Banking (PRB) or Net-Zero Banking Alliance (NZBA) (Figure 19). (14)

Figure 18. ASEAN+3 Green Bond Issuances, 2021



Source: IMF via Haver Analytics.
Note: CN = China; ID = Indonesia; JP = Japan; KR = Korea;
MY = Malaysia; PH = Philippines; SG = Singapore; TH = Thailand;
VN = Vietnam.

Figure 19. Banks with Pledges, as of August 2022



Sources: Moody's CreditView; and AMRO staff calculations. Note: CN = China; ID = Indonesia; JP = Japan; KR = Korea; MM = Myanmar; MY = Malaysia; PH = Philippines; SG = Singapore; TH = Thailand.

18. Banks within the ASEAN+3 are expected to increase near-term greening efforts, with many central banks and supervisors in the region participating in climate change initiatives. At the entity-level, banks in the ASEAN+3 region have put several ESG initiatives in place to facilitate sustainable lending (Appendix IV). At the country-level, 10 out of 14 economies in the region are now in the NGFS which is facilitating moves towards a

As an illustration, the Bank of China was involved in underwriting green bonds for a municipal government in 2021 (Leung 2022); Agricultural Bank of China issued a USD 1 billion renminbi-denominated green bond in 2015 (Feng 2015), and Indonesia's Bank Mandiri set out a sustainability bond framework and raised USD 300 million to finance environmentally and socially focused projects in 2021 (Bank Mandiri 2021). In addition, banks in the region have also extended green loans to corporates on sustainable projects or business models, and individuals on mortgages associated with "green buildings." For instance, Standard Chartered Singapore currently offers lower interest rates on mortgage properties with a valid Building and Construction Authority (BCA) Green Mark rating in Singapore (Standard Chartered Bank (Singapore) Limited 2022) and DBS Hong Kong offers a cash rebate to mortgage borrowers for designated residential properties that have received the

BEAM Plus Platinum or Gold Rating issued by the Hong Kong Green Building Council (DBS Hong Kong 2022).

¹⁴ The PRB is a framework for ensuring signatory banks' strategies and practices align with the vision that the society has set out in the Sustainable Development Goals and the Paris Climate Agreement. The NZBA is a banking element of Glasgow Financial Alliance for Net Zero (GFANZ) and Race to Zero, working toward an internationally coherent framework and guidelines to decarbonization.

11

greener path for the financial sector.¹⁵ The authorities' determination to strengthen the resilience of the financial system to climate-related financial risks should see them provide more support to the banks, ensuring an orderly economy wide transition to net zero emissions, through the adoption of effective climate disclosure and putting in place a more coordinated approach to climate change. The commitment to climate change mitigation by banks will bring the countries a step closer to their net zero targets, where a majority have pledged themselves to a 2030 timeline.

V. Strengthening Capacity to Address ESG Risks

- 19. Central Banks and supervisors in the region should have a role in ensuring that banks' balance sheets evolve in a sustainable and orderly manner. ESG has become an increasing concern for policymakers that feed into the conduct of micro- and macro-prudential supervision, but formalized frameworks for information reporting are still at an early stage (Irving Fisher Committee 2021). In the first instance, supervisors should consider integrating their mandates and policy frameworks to include climate risk, beyond meeting regulatory best practices for other more traditional risk areas (Elderson 2021). Some top-down principles, guidance, and long-term policy support from the authorities incorporating views from the financial institutions will lay a solid foundation to facilitate banks' climate change efforts and ensure a level playing field (BCBS 2022b).
- 20. Continuous capacity building in the ESG area is necessary for the authorities, such as through the stepping up of relevant manpower and tapping on international resources. Supervisors need the right skillsets to adequately review banks governance and risk management frameworks to ensure the resilience of business models against climate risks and shocks, which may require some reskilling of manpower to plug the demand-supply gap in green jobs (World Economic Forum 2020). Separately, the principles on effective management and prudential supervision of climate-related financial risks by global standard setters such as the BCBS should provide practical references and guidance for central banks and supervisors in ASEAN+3 in setting their green supervisory plans and agenda for the financial institutions they regulate.
- 21. Bottom-up efforts from the banks are also critical, starting with the individual banks putting in place strong climate risk-focused governance frameworks. This step is fundamental to banks being able to consider the impact of climate-related risks over various time horizons, and then incorporate such risks into their overall business strategies and risk management frameworks (BCBS 2022b). The board and senior management should then clearly assign climate-related responsibilities to members/committees and identify those responsible for managing climate-related risks across the organizational structure. Such efforts would go a long way toward improving the "G" score when assessed by any rating agency, in particular, for the smaller-to medium-sized banks in the region that are lagging.

¹⁵ The members are Japan, Korea, China, Hong Kong, Indonesia, Malaysia, Thailand, Philippines, Singapore, and Cambodia.

٠

¹⁶ As an example, AMRO is currently working with a variety of partners (including the NGFS, the World Bank and The Public and Third Sector Academy for Sustainable Finance ('P3S Academy') at the University of Oxford) to roll out more comprehensive training and technical assistance on climate risk focused areas for its ASEAN+3 members.

- 22. Any re-balancing of banks' balance sheets to focus on green financing would be important in reducing transition risks. The preliminary findings of this note suggest that a significant share of ASEAN+3 bank loans could face transition risks, largely consistent with Urgewald (2022), which shows that Chinese and Japanese banks are among the top financiers behind coal companies, including the ones on the "Global Coal Exit List" (GCEL). Hence, a priority area for banks in the region is the reduction of loans to fossil fuel and related industries and channeling of funds to sustainable business models, in adherence to standards agreed internationally and by their national governments to achieve a low carbon economy. Currently, funding for projects on affordable clean energy transitions is largely provided by the public sector, with any increase in financing from the private sector likely to be welcomed (International Energy Agency 2021).
- 23. **Forward-looking assessments would help to measure the impact of climate risks on banks.** Stress tests can help to inform business decisions, especially as the economies transition to low carbon in the near future (Baudino and Svoronos 2021). Establishing comprehensive and detailed climate stress testing capabilities would allow banks to adequately identify and prepare for the range of tail risk scenarios related to climate risk (for example, those from Intergovernmental Panel on Climate Change). While such quantitative assessments are not currently used for regulatory requirements, the findings can be used by ASEAN+3 authorities to engage institutions that have higher concentrations of fossil fuel-related assets and/or liabilities on the books.
- 24. Finally, collaboration across banks to align data disclosures, and breakdown by products and loan types can improve the identification of climate change risks:
- Consistent measurement of ESG loans is critical for establishing a common understanding across banks/countries. Although the ASEAN region has published guidance on a common climate risk-related taxonomy (<u>ASEAN Taxonomy Board 2021</u>), there is still a long way to go in agreeing on common standards and definitions, given that banks are incentivized to negotiate for lower standards for key fossil fuel-related industries that play a major role in their individual economies.
- More detailed classification of sectoral loans enhances transparency on physical and transition risks, and facilitates more comprehensive risk assessments and business planning. This step is particularly important given the disparity in climate change efforts among financial institutions, reducing the scope for "climate arbitrage" and greenwashing. Only about a third of global banks (including those in the Asia-Pacific) are able to quantitatively assess physical and transition risks (Sutcliffe 2021), due in part to the less than granular breakdown of loans by sectors.

Appendix I. Scoring Banks' ESG Efforts

There are 3 channels through which each of the ESG components affect borrowers' credit worthiness. They are briefly described below:

- Environmental ("E"). Both carbon transition and physical climate risks with implications
 on borrowers' balance sheets are considered. Clean-up costs in relation to waste and
 pollution are also included. Bank vulnerabilities could be mitigated by country-specific
 policy initiatives that reduce environmental hazards and/or improve climate change
 infrastructures and technologies.
- **Social ("S").** Customer relations, health and safety, and supply-chain considerations could affect borrowers' production lines. Government expenditure and investments in education would play a role in reducing social risks.
- **Governance** ("**G**"). Accounts for financial strategy and risk management, organizational structure, compliance and board structure of the bank. Poor governance exacerbates the other two types of risks (that is, environmental and social), whereas good governance improves a bank's resilience to the various shocks.

Appendix II. Loans to Climate Change-Related Sectors

Appendix Table 1. Mapping of Sectoral Loans to Climate Change Related Sectors

	0.11	Member						
Sector		Brunei	Cambodia	China	Hong Kong	Indonesia		
AFOLU		Agricultural	Agriculture, forestry and fishing	Agricultural loans Loans to farmers		Agriculture, forestry and fishery		
Buildings	Development and construction	Commercial property development Infrastructure	Construction	Housing development, land development, and others (proxied used housing development loans and land development loans)	Building and construction	Construction		
	Mortgage loans	Land purchases and constructions Housing purchase Interior home improvement Structural home improvement	Real estate activities Rental and operational leasing activities	Individual housing loans	Purchase of flats in home ownership Purchase of other residential	Real estate Housing Flat and apartment Shophouse and officehouse		
Energy syst	tems		Mining and quarrying Utilities			Mining and quarrying Electricity and gas supply		
Industry		Manufacturing	Manufacturing	Medium and long term industrial loans	Manufacturing	Manufacturing industry Water supply, sewerage, waste management and remediation activities		
Transport		Transportation Automobile loans	Transport and Storage		Transport/ transport equipment	Transport and storage Vehicles Wholesale and retail trade; repair of motor vehicles and motorcycles Transport and storage Transport and storage Transport and storage Transport and storage Transport and storage Transport and storage Transport and storage		
Other loans (non-ESG)		Credit card Consumer durables General consumption loans Financial Traders Services Tourism Telecommunication and information technology Foreign lending	Wholesale trade Retail trade Hotels and restaurants Information media and telecommunication Other nonfinancial services Personal essentials Other sectors Financial institutions	Others Medium and long term service sector loans	Telecommunication Information technology Information technology – others Wholesale and retail trade Hotels and accommodation Financial concerns Stockbrokers Other individual loans Other loans Foreign loans (estimated)	Accommodation and food service activities Information and communication Financial and insurance activities Business services Public administration and defence; compulsory social security Education Health and social work activities Other services activities Other household loans		
Source		Brunei Darussalam Central Bank (BDCB)	National Bank of Cambodia (NBC)	People's Bank of China (PBC)	Hong Kong Monetary Authority (HKMA)	Bank Indonesia (BI)		

Sectors		Member						
		Japan	Korea	Lao PDR	Malaysia	Myanmar		
AFOLU		Agriculture and forestry Fishery	Agriculture, forestry and fishing	Agriculture and forestry	Primary agriculture	Agriculture loans		
Buildings	Development and construction	Construction	Construction	Construction	Construction loans	Construction		
	Mortgage loans	Real estate Loans for housing funds and consumer credit		Real estate	Housing loans	Real estate activities Business facilities management and business support services, rental and leasing activities		
Energy systems		Mining and quarrying of stone and gravel Electricity, gas, heat supply, and water	Mining and quarrying		Mining and quarrying Electricity, gas, and water			
Industry		Manufacturing	Manufacturing Electricity, gas, steam, and conditioning supply Water supply, sewerage, waste management, and materials recovery	Industry Materials and supplies	Manufacturing	Production loans		
Transport		Transport and postal activities	Transportation and storage	Transport	Transport, storage, and communications	Transportation loans		
Other loans (non-ESG)		Information and communications Wholesale trade Retail trade Finance and insurance Goods rental and leasing Scientific research, and professional and technical services Hotels Eating and drinking services Personal and amusement services Education and learning support Medical, healthcare, and welfare services Other services Card loans Other personal loans (estimated) Overseas yen loans and domestic loans transferred overseas	Accommodation and food service Information and communications Financial and insurance Professional, scientific and technical activities Education Human health and social work Public administration and other activities Wholesale and retail trade	Commerce Services Handicrafts Others	Finance, insurance and business activities Education, health, and others Household sector Other sectors Wholesale and retail trade, hotels and restaurants	Trading loans Services loans General loans Hire purchase loans Small and Medium Enterprise (SME) loans		
Source		Bank of Japan (BOJ)	Bank of Korea (BOK)	Bank of the Lao PDR (BOL)	Bank Negara Malaysia (BNM)	Central Bank of Myanmar (CBM)		

	0	Member Member							
Sectors		Philippines	Singapore	Thailand	Vietnam ◆ Agriculture, forestry, and fishery				
AFOLU		Agriculture, forestry, and fishing	Agriculture, mining, and quarrying	Agriculture, forestry, and fishing					
Buildings	Development and construction	Construction	Building and construction	Construction	Construction				
	Mortgage loans	Real estate activities	Housing and bridging loans	Real estate activities Personal consumption: land Personal consumption: housing Personal consumption: land and housing for other purposes	Mortgage and loans (estimated)				
Energy systems		Mining and quarrying Electricity, gas, stream, and air conditioned supply		Mining and quarrying Electricity, gas, steam, and air conditioning supply Water supply, sewer, waste management, and remediation activities					
Industry		Manufacturing Water supply, sewerage, and waste management	Manufacturing	Production	Industry				
Transport		Transportation and storage Motor vehicle loans	Transport and storage Car loans	Transportation and storage	Transportation/ telecommunication				
Other loans (non-ESG)		Wholesale, retail trade, and repair of vehicles Accommodation and food service activities Information and communication Financial and insurance activities Professional, scientific, and technical activities Administrative and support service activities Public administration and defence Education Health and social work Arts, entertainment, and recreation Other service activities Activities of households as employers Credit cards Salary loans	Wholesale trade Retail trade Accommodation and food services activities Information and communication Financial institution Business services Professional and private Individuals Other commercial loans Credit cards Share financing Other personal loans	Hotels and restaurants Information and communication Financial and insurance activities Wholesale, retail trade, and repair of vehicles Admin and support service activities Other loans Personal consumption: hire purchase Personal consumption: education Personal consumption: travelling - overseas employment Other personal consumption	Trade Other activities (deducted mortgage)				
Source		Others Bangko Sentral ng Pilipinas (BSP)	Monetary Authority of Singapore (MAS)	Bank of Thailand (BOT)	State Bank of Vietnam (SBV)				

Appendix III. The Region's Transitioning Efforts to a Low-Carbon Economy

Appendix Table 2. Selected ASEAN+3: Actions Taken to Transition to Low-Carbon Economy during the COVID-19 Pandemic

Economies	Actions					
China	 President Xi, in his United Nations' speech in September 2020, pledged that China will achieve carbon neutrality before 2060, and announced that the country will pursue green recovery in the post-COVID era (United Nations 2020). In July 2020, China through its Ministry of Finance, Ministry of Ecology and Environment and Shanghai city government, launched the National Green Development Fund, which seeks to assist the green transformation of the Chinese economy and reinforce the market's role in combating pollution (State Council of the People's Republic of China 2019). In its first phase, the environmental fund raised CNY 88 billion, which was used to invest in green projects such as environmental protection and pollution prevention, green transportation and clean energy (Reuters Staff 2020). To develop the green bond market in China, the People's Bank of China (PBC), in conjunction with the National Development and Reform Commission (NDRC) and China Securities Regulatory Commission (CSRC), jointly issued a consultation paper on "Green Bond Endorsed Project Catalogue (2021 Edition)" (PBC 2021). The paper removed the controversial option to have "clean" coal projects financed within green bond proceeds, which will increase investors' confidence and willingness to buy China's green bonds. Domestic green bond standards are also harmonized—previously, green corporate bonds had to comply with the standards in the Guidelines on Green Bond Issuance issued by NDRC and/or the standard in the Green Bond Endorsed Project Catalogue issued by the PBC. 					
Hong Kong	 In Hong Kong, the Government, along with the HKMA and Securities and Futures Commission (SFC), established the Green and Sustainable Finance Cross-Agency Steering Group in May 2020 (HKMA 2020). The Steering Group coordinates the management of climate and environmental risks to the financial sector, accelerating the growth of green and sustainable finance in Hong Kong and supporting the climate strategies of the government. To encourage the participation of bond market players in enhancing the green finance ecosystem in the region, the Hong Kong Exchanges and Clearing Limited (HKEX) launched the Sustainable and Green Exchange (STAGE) in December 2020 (HKEX 2020). It was a first-of-its kind sustainable finance platform in the Asia region, which serves as a central hub for data and information on sustainable and green-finance investments. A few financial institutions and corporations in Hong Kong have also issued green bonds. For instance, the MTR Corporation that runs Hong Kong's Mass Transit Railway, announced in August 2020 that it had issued a USD 1.2 billion green bond, widely perceived as a move to alleviate the financial damage faced by the company due to the COVID-19 outbreak (Yau 2020). The Hong Kong Quality Assurance Agency (HKQAA), the government agency that had initiated the Green Finance Certification Scheme to promote green finance in Hong Kong, launched the COVID-19 Resilience Finance Certification Scheme in 2020 (HKQAA 2022). The scheme aimed to bring in additional bodies to invest in projects related to COVID-19 prevention, control, and recovery, and strengthen resilience against the pandemic. 					
Japan	In December 2020, the then Prime Minister Suga announced the government's launch of a JPY 2 trillion innovation fund in order to support ambitious green projects for the next 10 years (Prime Minister of Japan 2020). To achieve the goal of carbon neutrality by 2050, the fund will position hydrogen as a new source of power and create large-scale and low-cost hydrogen production equipment.					
Korea	 In July 2020, the Korean government announced a Green New Deal worth approximately KRW 73.4 trillion to prepare the Korean economy for economic growth after the COVID-19 induced downturn (Korean Ministry of Economy and Finance 2020). The COVID-19 stimulus package will be used to rebuild the country's economy in a cleaner and greener way, focusing on three main areas: (1) green transition of infrastructures; (2) a low-carbon and decentralized economy; and (3) innovation in the green industry. The deal includes substantial investment in renewable energy, the introduction of a carbon tax, and the phasing out of domestic and overseas coal financing by public sector institutions. In April 2020, Kookmin Bank issued a COVID-19 Response Sustainability Bond for USD 500 million (Hwang 2020). It was the first corporate bond issued in the country, which was intended to support government efforts to mitigate the economic slowdown due to the pandemic. A part of the proceeds will be used to extend loans to COVID-19-hit small and medium-sized enterprises (SMEs), home businesses and small offices. The remaining proceeds will be used to finance and/or refinance new and existing ESG-related projects in accordance with the bank's sustainable financing framework. 					

Economies	Actions
	Even before COVID-19, Malaysia had issued both Green Bonds and Green Sustainable and Responsible Investment (SRI) sukuks. Green SRI sukuks are Shariah-compliant sustainable and responsible certificates for renewable energy and other environmental sustainability projects.
Malaysia	Early in 2020, the Malaysian Government issued an innovative first-of-its-kind MYR 500 million Sukuk Prihatin (Mohd Yunus 2020), which was open to retail and corporate investors. The bond is part of the National Economic Recovery Plan launched on 5 June 2020, to finance micro SMEs, especially female entrepreneurs, to support grants for research into infectious diseases, and improve connectivity for rural schools. A framework for those issuances had been established in 2020 to further spur the issuance of social bonds related to COVID-19 (The Bond and Sukuk Information Exchange 2020).
	The country's budget for 2021 also had a sustainability focus and set out to further support the Sustainability Development Goals (<a (mohan="" 2020).<="" a="" and="" climate-resilient="" competitive="" covid-19="" for="" from="" future="" green="" href="https://www.mem.edu.ni.nlm.ni.nl</td></tr><tr><th rowspan=4>Singapore</th><th>In a speech during the opening of Singapore's 14<sup>th</sup> Parliament in 2020, President Halimah remarked that the Government would make a major push for sustainable growth, which included a push for green financing and sustainable infrastructure development across the region, to ride on Asia's growth while protecting the environment (Chew 2020). The remark was followed by an announcement from the Minister for Sustainability and the Environment that there would be a push for " low-carbon="" recovery"="" support="" th="" to="" transition="">
The MAS has been taking active measures to promote green and sustainable financing in the financial sector. In June 2020, the MAS launched a SGD 1.75 million MAS Global FinTech Innovation Challenge to seek innovative solutions to assist financial institutions in building their resilience against the COVID-19 pandemic and climate change (MAS 2020a).	
 In collaboration with research institutes and universities, the MAS has also launched the first research institute in Singapore dedicated to green finance research and talent development (MAS 2020b). The Singapore Green Finance Centre (SGFC) aims to cultivate a strong pipeline of talent in green finance for financial institutions and service providers. 	
To develop more green and sustainable finance products and markets, the MAS launched the Green and Sustainability-Linked Loan Grant Scheme (GSLS), which became effective from 1 January 2021 (MAS 2020c). The objectives of the grant were twofold: (1) support corporates' green and sustainable financing by defraying the expenses incurred from engaging with independent advisors to validate green and sustainability-linked loans; and (2) encourage banks to develop frameworks for green and sustainability-linked loans that enhance the availability of funding to corporates (including SMEs).	
Thailand	In August 2020, the government issued its first sustainability bond for THB 30 billion (Bangkok Post 2021). The first THB 10 billion tranche was used to finance green infrastructure for the Mass Rail Transit Orange Line (East) project. The remaining THB 20 billion was used to finance economic and social impact projects to support the country's recovery from the COVID-19 pandemic, including job creation for SMEs and local public infrastructure development with social and environmental benefits.

 $Sources: National\ authorities;\ national\ exchanges;\ United\ Nations;\ various\ media;\ WWF\ Malaysia;\ and\ AMRO\ staff\ compilation.$

Appendix IV. ASEAN+3: Examples of Banks' ESG Efforts

Banks in the ASEAN+3 region have put several ESG initiatives in place. Some of these actions have been promoted or led by the respective authorities, such as the Bangko Sentral Ng Pilipinas (BSP) that set out expectations of banks embedding sustainability principles in their corporate governance framework (BSP 2020), and the HKMA's collaboration with the relevant international bodies to provide technical support to banks to better understand the green methodology and principles (HKMA 2022). The more commonly observed ones led by the banks themselves are illustrated below:

- Establishing board/council—establishing climate steering committees to oversee
 and promote overall sustainability initiatives. As an example, Maybank of Malaysia
 has set up a Board Sustainability Committee that is responsible for ESG actions
 across the organization, including the review of ESG-related governance, principles
 and priorities (Maybank 2022).
- Reporting—publishing sustainability strategy, initiatives and performance across the
 key business units and operations. As an example, Kasikornbank Public Company
 Limited of Thailand has prepared sustainability reports annually since 2012, covering
 the bank's activities that have significant impact on the environment (Kasikornbank
 2022).
- Carbon accounting and climate-related scenario analysis—measuring portfolio
 GHG emissions and conducting scenario analyses to assess the bank's resilience to
 physical and transition risks. As an example, Shinhan Financial Group of Korea uses
 the methodology developed by the Partnership for Carbon Accounting Financials to
 measure carbon emissions of financial assets and uses a Paris Agreement-based
 scientific tool presented by the Science Based Target initiative (SBTi) to establish the
 bank's goal of reducing emissions (Shinhan Financial Group 2021).
- Improving disclosure and client engagement—disclosing ESG practices, business activities, financial situation, tax contribution and performance, in accordance with applicable regulations and industry practices. As an example, at the "One Plant Summit" held in Paris in 2017, the Sumitomo Mitsui Banking Corporation (SMBC) Group of Japan announced its support for the Task Force on Climate-Related Financial Disclosures (TCFD) that was established by the Financial Stability Board (SMBC 2021).

References

- ASEAN Taxonomy Board (ATB). 2021. "ASEAN Taxonomy for Sustainable Finance." ASEAN, Jakarta, November.
 - https://asean.org/book/asean-taxonomy-for-sustainable-finance.
- Asia Research and Engagement (ARE). 2022. "Banking Asia's Future: How to Align with National Climate Plans." Singapore, March 23. https://www.asiareengage.com/reports/2022/3/23/banking-asias-future.
- Bangko Sentral ng Pilipinas (BSP). 2020. "Sustainable Finance Framework." BSP Circular No. 1085, Manila, April 29. https://www.greenfinanceplatform.org/policies-and-regulations/sustainable-finance-framework-circular-no-1085.
- Bangkok Post. 2021. "Thailand Partnerships Embrace a Sustainable and Prosperous Future." Bangkok, December 13. https://www.bangkokpost.com/business/2228619/thailand-partnerships-embrace-a-sustainable-and-prosperous-future.
- Bank Mandiri. 2021. "Bank Mandiri Sustainability Framework." Jakarta, March 16. https://bankmandiri.co.id/web/ir/sustainability-bond.
- Basel Committee on Banking Supervision (BCBS). 2022a. "Governors and Heads of Supervision Reaffirm Expectation to Implement Basel III in Full and As Fast As Possible; Provide Direction on Future Work on Climate-Related Financial Risks and Cryptoassets." BIS Press Release, Basel, September 13. https://www.bis.org/press/p220913.htm.
- ——. 2022b. "Principles for the Effective Management and Supervision of Climate-Related Financial Risks." Basel, June 15. https://www.bis.org/bcbs/publ/d532.htm.
- Baudino, Patrizia, and Jean-Philippe Svoronos. 2021. "Stress-Testing Banks for Climate Change—A Comparison of Practices." Financial Stability Institute (FSI) Insights on Policy Implementation No. 34, Basel, July 14. https://www.bis.org/fsi/publ/insights34.htm.
- Chew, Hui Min. 2020. "Singapore Will Push for Sustainable Growth, Further Strengthen Social Safety Nets: President Halimah." Channel NewsAsia, Singapore, August 24. https://www.channelnewsasia.com/singapore/singapore-parliament-president-halimah-speech-sustainable-growth-629811.
- DBS Hong Kong Bank. 2022. "DBS Hong Kong Launches Green Mortgage to Promote Sustainable Development and Green Living." News, Singapore, July 7. https://www.dbs.com/newsroom/DBSHK GreenMortgage EN.

- Environmental Finance. 2022. "Moody's: Embodying High Quality, Comprehensive ESG Data." Sustainable Investment Awards 2022, London.
 - https://www.environmental-finance.com/content/awards/sustainable-investment-awards-2022/corporate-statements/moodys-embodying-high-quality-comprehensive-esg-data.html.
- ESG Investor. 2022. "ESG Ratings Diverge Substantially, with Real-Economy Impact."

 Regulation Asia, Singapore, June 5.

 https://www.regulationasia.com/esg-ratings-diverge-substantially-with-real-economy-
 - <u>https://www.regulationasia.com/esg-ratings-diverge-substantially-with-real-economy-impact.</u>
- Elderson, Frank. 2021. "Integrating the Climate and Environmental Challenge into the Missions of Central Banks and Supervisors." European Central Bank. Speech at the 8th Conference on the Banking Union, Goethe University, Frankfurt, September 23. https://www.bankingsupervision.europa.eu/press/speeches/date/2021/html/ssm.sp21 0923~e3acf2462d.en.html.
- Faiella, Ivan, and Luciano Lavecchia. 2020. "The Carbon Footprint of Italian Loans." Occasional Paper No. 557, Bank of Italy, Rome, April.

 https://www.bancaditalia.it/pubblicazioni/qef/2020-0557/index.html?com.dotmarketing.htmlpage.language=1&dotcache=refresh.
- Feng, Shuang. 2015. "Agricultural Bank of China Lists Green Bond in London." English-Language Website of China News Service (ECNS) News, Beijing, October 15. http://www.ecns.cn/business/2015/10-23/185535.shtml.
- Hong Kong Monetary Authority (HKMA). 2020. "Joint Statement on the Establishment of the Green and Sustainable Finance Cross-Agency Steering Group." Press Release, Hong Kong SAR, May 5. https://www.hkma.gov.hk/eng/news-and-media/press-releases/2020/05/20200505-8.
- ———. 2022. "Green and Sustainable Banking." Hong Kong.
 https://www.hkma.gov.hk/eng/key-functions/banking/banking-regulatory-and-supervisory-regime/green-and-sustainable-banking (accessed on August 1, 2022).
- Hong Kong Quality Assurance Agency (HKQAA). 2022. "COVID-19 Resilience Finance Certification Scheme." Hong Kong.

 http://www.hkqaa.org/en_certservice.php?catid=37 (accessed on August 1, 2022).
- Hooijer, Aljosja, and Ronald Vernimmen. 2021. "Global LiDAR Land Elevation Data Reveal Greatest Sea-Level Rise Vulnerability in the Tropics." Nature Communications 12, London, June 29. https://www.nature.com/articles/s41467-021-23810-9.
- Hwang, Jihye. 2020. "Kookmin Bank Prints Korea's First COVID-19 Bond." NASDAQ, New York, April 24.
 - https://www.nasdaq.com/articles/kookmin-bank-prints-koreas-first-covid-19-bond-2020-04-24.

- International Energy Agency (IEA). 2021. "Net Zero by 2050: A Roadmap for the Global Energy Sector." New York (Revised version), October. https://www.jea.org/reports/net-zero-by-2050.
- Irving Fisher Committee (IFC). 2021. "Sustainable Finance Data for Central Banks." IFC Report No. 14, Basel, December 17. https://www.bis.org/ifc/publ/ifc_report_14.htm.
- Kasikornbank. 2022. "Sustainability Report 2021." Sustainability Report, Bangkok, March. https://www.kasikornbank.com/en/sustainable-development/Report/Pages/report.aspx.
- Korean Ministry of Economy and Finance. 2020. "Government Releases an English Booklet on the Korean New Deal." Press Release, Sejong, July 28. https://english.moef.go.kr/pc/selectTbPressCenterDtl.do?boardCd=N0001&seq=4948.
- Kuykendall, Taylor. 2021. "5 Asian Countries Building 80% of New Coal Power—Carbon Tracker." Market Intelligence, S&P Global, New York, June 30. https://www.spglobal.com/marketintelligence/en/news-insights/latest-news-headlines/5-asian-countries-building-80-of-new-coal-power-8211-carbon-tracker-65232956.
- Leung, Michelle. 2022. "Blackrock to Ride China's Green-Bond Boom despite Rate Hike." Research, Bloomberg Intelligence, New York, June 28.

 https://www.bloomberg.com/professional/blog/boc-blackrock-to-ride-chinas-green-bond-boom-despite-rate-hike.
- Maybank. 2022. "Maybank Sustainability Report 2021." Maybank Annual Report, Kuala Lumpur, May.

 https://www.maybank.com/en/investor-relations/financial-overview/annual-reports.page.
- Monetary Authority of Singapore (MAS). 2020a. "MAS Launches SGD1.75 Million FinTech Innovation Challenge for a COVID-Resilient and Greener Financial Sector." Media Release, Singapore, June 8. https://www.mas.gov.sg/news/media-releases/2020/mas-launches-sgd-1-75-million
 - fintech-innovation-challenge.

 —. 2020b. "Singapore's First Centre of Excellence to Drive Asia-Focused Green Finance
 - Research and Talent Development." Media Release, Singapore, October 13.

 https://www.mas.gov.sg/news/media-releases/2020/singapores-first-centre-of-excellence-to-drive-asia-focused-green-finance.
- ——. 2020c. "MAS Launches World's First Grant Scheme to Support Green and Sustainability-Linked Loans." Media Release, Singapore, November 24. https://www.mas.gov.sg/news/media-releases/2020/mas-launches-worlds-first-grant-scheme-to-support-green-and-sustainability-linked-loans.

- Mohan, Matthew. 2020. "More Than 50,000 'New and Upgraded' Jobs to be Created over the Next 10 Years amid Sustainable Development Push: Grace Fu." Channel News Asia, Singapore, August 27.
 - https://www.channelnewsasia.com/news/new-jobs-environment-sustainability-grace-fu-mse-13059102.
- Moody's. 2021a. "Rating Action: Moody's Downgrades Bumi Resources to Caa3; Outlook Remains Negative." Research, New York, November 18.
 - https://www.moodys.com/research/Moodys-downgrades-Bumi-Resources-to-Caa3-outlook-remains-negative--PR 458239.
- ——. 2021b. "General Principles for Assessing Environmental, Social and Governance Risks Methodology." Credit Strategy and Standards, New York, October 19. https://www.moodys.com/researchdocumentcontentpage.aspx?docid=PBC 1288235.
- ———. 2022. "Four Components to MIS Integration of ESG." Insights & Analysis, New York. https://esg.moodys.io/esg-credit (accessed on August 1, 2022).
- Mohd Yunus, Nor Shamsiah. 2020. "Governor's Keynote Address at the Launch of the World Bank Sustainable and Inclusive Finance Forum." Bank Negara Malaysia, Kuala Lumpur, October 6.
 - https://www.bnm.gov.my/-/governor-s-keynote-address-at-the-launch-of-the-world-bank-sustainable-and-inclusive-finance-forum.
- People's Bank of China (PBC). 2021. "Green Bond Endorsed Projects Catalogue (2021 Edition)." Beijing, April 21. http://www.pbc.gov.cn/en/3688006/3995557/4342420/index.html.
- Prime Minister of Japan and His Cabinet. 2020. "Press Conference by the Prime Minister." Tokyo, December 4. https://japan.kantei.go.jp/99 suga/statement/202012/ 00003.html.
- Reuters Staff. 2020. "China's New Green Development Fund Raises \$12 Billion in Phase 1." Sustainable Business, Reuters, London, July 28. https://www.reuters.com/article/us-china-environment-idUKKCN24T0E0.
- Shinhan Financial Group. 2021. "Shinhan Financial Group 2021 ESG Report." ESG Reporting, Seoul.

 http://www.shinhangroup.com/en/crm/csrreport/csr_subsidiary.jsp.
- Standard & Poor's (S&P). 2022. "Research Update: BHP Group Rating Lowered to 'A-' On Completion of Petroleum Merger; Outlook Stable." S&P Global Research Update, New York, June 1.
 - https://www.spglobal.com/ratings/en/research/articles/220601-research-update-bhp-group-rating-lowered-to-a-on-completion-of-petroleum-merger-outlook-stable-12395275.
- Standard Chartered Singapore. 2022. "Standard Chartered Green Mortgage Promotion Terms and Conditions." Singapore.

 https://www.sc.com/sg/borrow/mortgages/green-mortgage (accessed on August 1,

2022).

- Sumitomo Mitsui Banking Corporation (SMBC). 2021. "Sustainability Report 2021." Sustainability Report, Tokyo, March.
 - https://www.smfg.co.jp/english/sustainability/report/backnumber.
- Sutcliffe, Brandon. 2021. "Climate Change and Risk: 3 Key Challenges Facing Banks." Ernst and Young, Manila, December 16.
 - https://www.ey.com/en_ph/banking-capital-markets-risk-regulatory-transformation/climate-change-and-risk-three-key-challenges-facing-banks.
- The Bond and Sukuk Information Exchange (BIX Malaysia). 2020. "Q&A for Social Bonds Related to COVID-19." Kuala Lumpur, July 6.

 https://www.bixmalaysia.com/learning-center/articles-tutorials/q-a-for-social-bonds-related-to-covid-19.
- State Council of People's Republic of China (PRC). 2019. "China to Launch National Green Development Fund in 2020: Official." Ministries, Beijing, December 26.

 http://english.www.gov.cn/statecouncil/ministries/201912/26/content_WS5e04a5d3c6d03c1f1c161af1.html.
- Hong Kong Exchanges and Clearing Limited (HKEX). 2020. "HKEX to Launch New Sustainable and Green Exchange." News Release, Hong Kong, June 18. https://www.hkex.com.hk/News/News-Release/2020/200618news?sc lang=en.
- United Nations (UN). 2020. "Enhance Solidarity' to Fight COVID-19, Chinese President Urges, Also Pledges Carbon Neutrality by 2060." UN News, New York, September 22. https://news.un.org/en/story/2020/09/1073052.
- United States Environmental Protection Agency (EPA). 2022. "Overview of Greenhouse Gases." Washington DC.

 https://www.epa.gov/ghgemissions/overview-greenhouse-gases (accessed on August 1, 2022).
- Urgewald. 2022. "Who is Still Financing the Global Coal Industry?" Global Coal Exit List, Berlin, February 15. https://www.coalexit.org/finance-research.
- Williams, Ollie A. 2021. "Europe's Largest Bank Suspected of Greenwashing." Forbes, New Jersey, January 10.

 https://www.forbes.com/sites/oliverwilliams1/2021/01/10/europes-largest-bank-suspected-of-greenwashing/?sh=90ea37a5e8cd.
- World Economic Forum (WEF). 2020. "The Future of Jobs Report 2020." Geneva, October 20. https://www.weforum.org/reports/the-future-of-jobs-report-2020/digest.
- WWF Malaysia. 2020. "Malaysia Budget 2021: A Budget that is Committed to Environmental Considerations." Selangor, November 18.

 https://www.wwf.org.my/?28245/Malaysia-Budget-2021-A-Budget-That-Is-Committed-To-Environmental-Considerations.

Yau, Cannix. 2020. "Hong Kong MTR Sells US\$1.2 Billion Green Bond, Largest Issued in the City, After COVID-19 Crisis Leads to Its Worst Financial Performance in Two Decades." South China Morning Post, Hong Kong SAR, August 13. https://www.scmp.com/news/hong-kong-kong-economy/article/3097163/hong-kong-mtr-sells-us12-billion-green-bond.