

COVID Monitor

Friday, November 25, 2022 Data as of November 24, 2022

Cumulative New Cases and Deaths

Worldwide	ASEAN+3	Plus-3	ASEAN		
640,360,237	88,616,120	53,356,960	35,259,164		
Cases	Cases	Cases	Cases		
6,627,833 Deaths	453,100 Deaths	94,937 Deaths	358,163 Deaths		

Source: Haver Analytics, sourced from Johns Hopkins University; and AMRO staff calculations,

Recent Developments

Global News

- WHO's outgoing chief scientist admitted that the WHO should have acknowledged that SARS-CoV-2 could be transmitted through aerosols earlier.
- <u>Measles now an imminent global threat</u> as COVID-19 led to a decline in vaccination coverage and weakened surveillance of the disease, say **WHO** and **US CDC**.

Regional News

- China has tightened containment measures across the country as daily cases hit new highs. Residents in Beijing are required to show proof of a negative COVID-19 test, which is not more than 48 hours old, to get into public buildings.
- **Japan** will <u>extend its domestic travel subsidy program</u> into 2023. Residents need to be triple vaccinated or receive a negative PCR test to benefit from the program. Caseloads continue to rise, <u>driven by the XBB and BQ.1 variants</u>.
- **Korea** reported more than 50,000 daily cases at the onset of winter. Health authorities vowed to ensure hospitals can accommodate 200,000 patients a day.
- **Indonesia** has begun <u>administering the second booster dose for elderly people</u> aged 60 and above amid rising COVID-19 cases globally and domestically.

Vaccine News

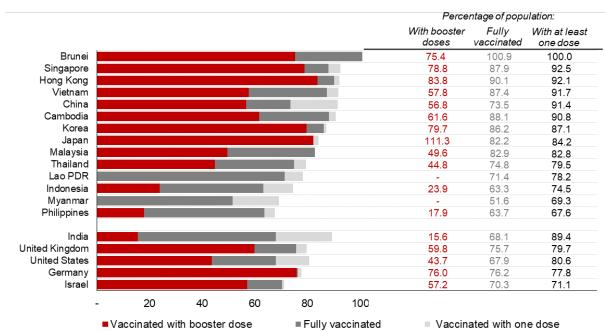
- **Japan** has approved its first homemade oral COVID-19 drug for patients with mild symptoms. The drug, Xocova, is effective in speeding up recovery from symptoms and is expected to be available for use by early December.
- Updated COVID-19 boosters offer increased protection against new variants in people
 who have previously received up to four doses of the older vaccines, a real-world study
 of more than 360,000 people in the US showed.

ASEAN+3 and Selected Economies: COVID-19 Cases and Deaths

Economy	Total Cases ('000)	Cases per 1M Population	New Cases ¹	New Cases ¹ since 2020 ²	New Cases per 1M Pop. ¹	ΔNew Cases ¹	Δ% New Cases ¹	Total Deaths	New Deaths ¹	Fatality Rate (%)
Global	640,360		481,924	^_	,	93,328	0.1	6,627,833	1,439	1.0
ASEAN+3	88,616		164,678		,	9,489	0.2	453,100	235	0.5
Plus-3	53,357		151,411	^		10,378	0.3	94,937	178	0.2
ASEAN	35,259		13,267		•	-887	0.0	358,163	58	1.0
China	300	213	2.630	1 4	, 2	812	0.9	5.232	1	1.7
Hong Kong, China	2.068	270.899	7.919		1.037	1.552	0.4	10,647	11	0.5
Japan	24,151	192.044	87.216	~^^	694	7,336	0.4	48.780	115	0.2
Korea	26,838	515,557	53,646		1,031	677	0.2	30,278	50	0.1
Indonesia	6,635	24.585	6,362	- A Å -	24	-197	0.1	159,565	39	2.4
Malaysia	4,978	149,856	2,596		78	-222	0.1	36,636	8	0.7
Philippines	4,029	36,615	1.011	~^1	9	-145	0.0	60,458	0	1.5
Singapore	2,160	378,871	1,647		289	-421	0.1	1,701	0	0.1
Thailand	4,702	69,136	565		8	113	0.0	33,106	10	0.7
Brunei Darussalam	253	561.876	649	1.	1.440	40	0.3	225	0	0.1
Cambodia	138	8,246	5		0	3	0.0	3,056	0	2.2
Lao PDR	217	29,806	18		. 2	2	0.0	758	0	0.4
Myanmar	633	11.861	30	- 1	1	-26	0.0	19,488	0	3.1
Vietnam	11,513	119,423	384		4	-36	0.0	43,170	0	0.4
Australia	10,627	409.138	10,589	lm	408	-2.880	0.1	16.075	14	0.2
Brazil	35,105	166.080	19,171	Aa	91	7.533	0.1	689.342	72	2.0
France	36.529	562,041	38,406			12,641	0.1	155,021	68	0.4
Germany	36,348	438,055	24,057		290	-950	0.1	157,388	140	0.4
India	44,672	32,618	455		0	-77	0.0	530,602	7	1.2
United Kingdom	24,591	365,637	87,611	h_	1,303	84,262	0.4	212,585	177	0.9
United States	97,428	294,298	39,648		120	2,178	0.0	1,073,096	352	1.1

Source: Haver Analytics, sourced from Johns Hopkins University; and AMRO staff calculations.

ASEAN+3 and Selected Economies: Vaccination Coverage Status (Percent of population)



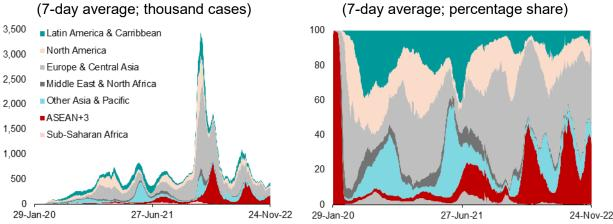
Sources: Our World in Data via Haver Analytics; and AMRO staff calculations.

Note: Percent of fully vaccinated population shows the number of people who received all doses prescribed by the vaccination protocol (e.g. one dose of a single-dose vaccine, or two doses of a two-dose vaccine). In the event of discrepancy between data from Our World in Data and national authorities, data from national authorities take precedence.

^{1/} Values show the 7-day average.

^{2/} Since January 31, 2020.

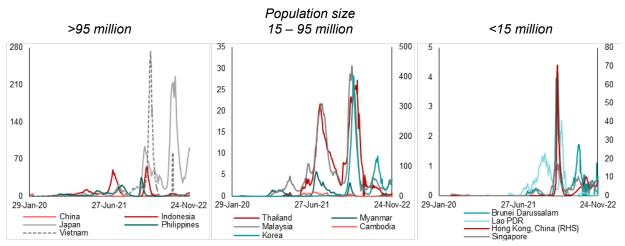
World: New Cases by Region



Source: Haver Analytics, sourced from Johns Hopkins University; and AMRO staff calculations.

ASEAN+3: Daily New Cases by Size of Population

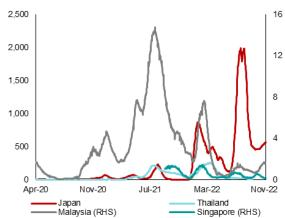
(7-day average; thousand cases)



Source: Haver Analytics, sourced from Johns Hopkins University; and AMRO staff calculations. Note: For ease of comparability, ASEAN+3 economies are grouped by population size.

Selected ASEAN+3: COVID-19 Hospitalizations

(Thousand persons)



Sources: Haver Analytics, sourced from national authorities.

Selected ASEAN+3: Aggregate Non-Residentials Mobility

(Percentage change from baseline; 5-day moving average)



Sources: Haver Analytics, sourced from Google COVID-19 Community Mobility reports; and AMRO staff calculations. Note: Baseline refers to the median value of the corresponding day in the period Jan 3–Feb 6, 2020. "Non-residentials" refer to the aggregated mobility data for places such as groceries and pharmacies, retail and recreation facilities, transit station and workplaces. ASEAN-5 = Indonesia, Malaysia, the Philippines, Thailand, and Singapore. CLMV = Cambodia, Lao PDR, Myanmar, and Vietnam.